# Demographic Profile for Senate District 16

Prepared by the Office of Legislative Research and General Counsel Using Data Collected by the United States Census Bureau

Utah State Capitol Complex, House Building Suite W210 Salt Lake City, Utah 84114-5210



# **Table of Contents**

|       | ı                                       | age  |
|-------|---|------|
| DISTR | RICT PROFILE                            | 4    |
| COMF  | PARISON CHARTS AND MAPS                 |      |
|       | Age                                     | 6    |
|       | Race                                    | . 10 |
|       | Hispanic or Latino                      | . 12 |
|       | Language Spoken at Home                 | . 14 |
|       | Birthplace and Citizenship              | . 16 |
|       | Household Type                          | . 20 |
|       | Household Type and Size                 | . 22 |
|       | Marital Status                          | . 24 |
|       | Women Giving Birth                      | . 26 |
|       | Child Living Arrangements               | . 28 |
|       | Grandparent Living with Grandchild      | . 30 |
|       | Education - Highest Level of Attainment | . 32 |
|       | Bachelor's Degree Attainment            | . 34 |
|       | Veterans                                | . 36 |
|       | Employment by Industry                  | . 38 |
|       | Means of Transportation to Work         | . 42 |
|       | Travel Time to Work                     | . 44 |
|       | Sources of Household Income             | . 46 |
|       | Household Income                        | . 48 |
|       | Poverty                                 | . 50 |
|       | Food Stamps by Poverty Status           | . 52 |
|       | Food Stamps and Cash Public Assistance  | . 54 |
|       | Housing                                 | . 56 |
|       | Home Ownership                          | . 58 |
|       | Mortgage Status                         | . 60 |
|       | Year Moved into Unit                    | . 62 |
|       | Moved in Past Year                      | . 64 |
|       | Vacancy Rates                           | . 66 |
| APPE  | NDIX                                    |      |
|       | Table 1 - Age                           | . 70 |
|       | Table 2 - Race                          | . 71 |
|       | Table 3 - Hispanic or Latino            | . 72 |
|       | Table 4 - Language Spoken at Home       | . 73 |
|       | Table 5 - Birthplace and Citizenship    | . 74 |

# **Table of Contents (continued)**

| · · · · · · · · · · · · · · · · · · ·              | age  |
|--|------|
| Table 6 - Household Type                           | . 75 |
| Table 7 - Household Type and Size                  | . 76 |
| Table 8 - Marital Status                           | . 77 |
| Table 9 - Women Giving Birth                       | . 78 |
| Table 10 - Child Living Arrangements               | . 79 |
| Table 11 - Grandparent Living with Grandchild      | . 80 |
| Table 12 - Education - Highest Level of Attainment | . 81 |
| Table 13 - Bachelor's Degree Attainment            | . 82 |
| Table 14 - Veterans                                | . 83 |
| Table 15 - Employment by Industry                  | . 84 |
| Table 16 - Means of Transportation to Work         | . 86 |
| Table 17 - Travel Time to Work                     | . 87 |
| Table 18 - Sources of Household Income             | . 88 |
| Table 19 - Household Income                        | . 89 |
| Table 20 - Poverty                                 | . 90 |
| Table 21 - Food Stamps by Poverty Status           | . 91 |
| Table 22 - Food Stamps and Cash Public Assistance  | . 92 |
| Table 23 - Housing                                 | . 93 |
| Table 24 - Home Ownership                          | . 94 |
| Table 25 - Mortgage Status                         | . 95 |
| Table 26 - Year Moved into Unit                    | . 96 |
| Table 27 - Moved in Past Year                      | . 97 |
| Table 28 - Vacancy Rates.                          | . 98 |

| Demogra   | aphic I       | Profile    | of Senate District 16                               |          |            |
|---|---------------|------------|---|----------|------------|
| Subject   | District      | State      | Subject   | District | State      |
| Percentage of Population, by Age                    |               |            | Percentage of Women in Each Age Category            |          |            |
| 0-4 Years   | . 7%          | 10%        | Giving Birth in the Past 12 Months                  |          |            |
| 5-17 Years  |               | 22%        | 15-19 Years   |          | 2%         |
| 18-24 Years   | . 42%         | 12%        | 20-24 Years   |          | 11%        |
| 25-44 Years   |               | 28%        | 25-29 Years   |          | 17%        |
| 45-64 Years   |               | 20%        | 30-34 Years   |          | 15%        |
| 65+ Years   | 6%            | 9%         | 35-39 Years   |          | 6%         |
| Development of Development by Dese                  |               |            | 40-44 Years   |          | 1%         |
| Percentage of Population, by Race White             | 88%           | 89%        | 45-50 Years   | . 0%     | 1%         |
| Black   |               | 1%         | Percentage of Children Age 0-17 Living with         |          |            |
| American Indian                                     |               | 1%         | Parent(s), by Living Arrangement                    |          |            |
| Asian   |               | 2%         | Living with 2 Parents, Both in Labor Force          | 29%      | 43%        |
| Hawaiian or Pacific Islander                        |               | 1%         | Living with 2 Parents, One in Labor Force           |          | 38%        |
| Other Single Race                                   |               | 3%         | Living with 2 Parents, Neither in Labor Force       |          | 1%         |
| Two or More Races                                   |               | 2%         | Living with 1 Parent, Parent in Labor Force         |          | 15%        |
| Two or More Naces                                   | 3,0           | 270        | Living with 1 Parent, Parent Not in Labor Force     |          | 3%         |
| Percentage of Population, by Hispanic or Latino     |               |            |   | 0,0      | 3,5        |
| Hispanic or Latino                                  | 11%           | 12%        | Percentage of Households, by Grandparent Living     |          |            |
| Not Hispanic or Latino                              |               | 88%        | with Grandchild Age 0-17                            |          |            |
| •   |               |            | Grandparents Not Living with Grandchildren          | 97%      | 96%        |
| Percentage of Population Age 5+, by Language        |               |            | Grandparents Living with Grandchildren, Grandparent |          |            |
| Spoken at Home                                      |               |            | is Not Financially Responsible                      | 3%       | 2%         |
| English Only  | 84%           | 86%        | Grandparents Living with Grandchildren, Grandparent |          |            |
| Spanish   | 10%           | 9%         | is Financially Responsible                          |          | 1%         |
| Other Indo-European                                 | . 3%          | 2%         | , ,   |          |            |
| Asian or Pacific Islander                           | 3%            | 2%         | Percentage of Population Age 25+, by Highest Level  |          |            |
| Other   | . 0%          | 1%         | of Educational Attainment                           |          |            |
|   |               |            | No High School Diploma                              | 5%       | 9%         |
| Percentage of Population, by Birthplace and         |               |            | High School Graduate                                | 15%      | 25%        |
| Citizenship Status                                  |               |            | Some College  | 27%      | 27%        |
| Born in Utah  | 44%           | 62%        | Associate's Degree                                  | 9%       | 9%         |
| Born in Another Western State                       | . 29%         | 18%        | Bachelor's Degree                                   |          | 20%        |
| Born Elsewhere as a U.S. Citizen                    | . 17%         | 12%        | Master's, Doctorate, or Professional Degree         | 15%      | 10%        |
| Naturalized Citizen                                 |               | 3%         |   |          |            |
| Not a Citizen                                       | . 8%          | 6%         | Percentage of Population in Each Age Category Who   |          |            |
|   |               |            | Have Achieved a Bachelor's Degree or Higher         |          |            |
| Percentage of Households, by Household Type         |               |            | Male and Female                                     |          |            |
| Family, Married Couple, with Children <18 Yrs       | 24%           | 34%        | 25-34 Years   | 41%      | 28%        |
| Family, Single Parent, with Children <18 Yrs        |               | 9%         | 35-44 Years   | 39%      | 31%        |
| Family, No Children <18 Present                     | . 36%         | 32%        | 45-64 Years   | 48%      | 31%        |
| Nonfamily, Person Living Alone                      | 13%           | 19%        | 65+ Years   | 46%      | 25%        |
| Nonfamily, Two or More Unrelated Persons            | . 20%         | 6%         | Male  | 39%      | 28%        |
| Develope of Herrebolds by Herrebold True and        |               |            | 25-34 Years   | 42%      | 28%<br>34% |
| Percentage of Households, by Household Type and     |               |            | 45-64 Years   |          | 34%<br>36% |
| Size  | 29%           | 270/       |   | 53%      |            |
| Family, 2 Persons                                   |               | 27%<br>30% | 65+ Years   | 64%      | 34%        |
| Family, 3-4 Persons                                 |               | 30%<br>15% | 25-34 Years   | 45%      | 29%        |
| Family, 7+ Persons                                  |               | 4%         | 35-44 Years   | 36%      | 29%        |
| ••  | 13%           | 4%<br>19%  | 45-64 Years   | 43%      | 29%<br>27% |
| Nonfamily, 1 Person                                 |               | 19%<br>4%  | 65+ Years   | 34%      | 27%<br>17% |
| Nonfamily, 3+ Persons                               | . 3%<br>. 17% | 4%<br>2%   |   | 34/0     | 1//0       |
| Normaning, 31 Felaulia                              | 1 1/0         | ∠/0        | Percentage of Civilians in Each Age Category Who    |          |            |
| Percentage of Population Age 25+, by Marital Status |               |            | are Veterans  |          |            |
| Married, Spouse Present                             | . 63%         | 68%        | 18-34 Years   | 1%       | 2%         |
| Married, Spouse Not Present                         |               | 4%         | 35-54 Years   | 3%       | 2%<br>6%   |
| Widowed   | 5%            | 5%         | 55-64 Years   | 11%      | 17%        |
| Divorced  |               | 11%        | 65-74 Years   | 21%      | 22%        |
| Never Married                                       | 20%           | 12%        | 75+ Years   | 21%      | 32%        |
| TACACT TAIRLITICA                                   | 20/0          | 14/0       | 75. ICais   | £3/0     | J2/0       |

#### **Demographic Profile of Senate District 16** Subject District State District State Percentage of Civilian Employed Workers Age 16+, Percentage of Households, by Poverty and Receipt by Industry of Employment of Food Stamps Ag, Forestry, Mining, Fishing, Hunting . . . . . . . . . . . . 0% 2% 3% 3% 8% 25% 7% 5% 7% 11% 3% 3% 2% 3% Not in Poverty, Did Not Receive Food Stamps . . . . . . . 69% 87% 12% 11% 5% Percentage of Households Receiving, or Not 1% 2% 4% Receiving, Food Stamps or Cash Public Assistance 7% 5% Received Food Stamps or Cash Public Assistance . . . . 6% 7% Prof., Scientific, Mgmt, Admin., Waste Mgmt Svcs . . . 11% 11% Did Not Receive Food Stamps or Cash Public Educ., Hlth Care, Social Assist..... 38% 21% 94% 93% Arts, Entertain, Rec., Accomm., Food . . . . . . . . . . . . 10% 8% 2% 6% Percentage of Housing Units, by Type of Structure 4% 43% 69% 5% 9% 6% Percentage of Workers Age 16+, by Means of 14% 8% 8% **Transportation to Work** 21% 5% 5% 10% 3% 59% 76% 4% 2% 13% 12% 1% 4% Public Transport..... 4% 2% 0% 19% 4% 1% 1% Percentage of Occupied Housing Units, by Owned or Rented Percentage of Workers Age 16+ Who Do Not Work 42% 71% at Home, by Travel Time 58% 29% 52% 35% 39% Percentage of Owner-Occupied Housing Units, by 35% 16% **Mortgage Status** 5% Mortgage, No 2nd Mortgage, No Home Equity . . . . . 45% 53% 3% 3% 5% Mortgage, 2nd Mortgage, No Home Equity . . . . . . . . . 8% 8% Mortgage, No 2nd Mortgage, Home Equity . . . . . . . . . 12% 13% 0% Percentage of Aggregate Household Income, by 1% 34% 26% 76% 78% 5% 5% Percentage of Population, by Occupant Type and 4% Length of Occupancy 5% Owner-Occupied, Moved in Before 1990 . . . . . . . . . . . 10% 14% 5% 0% 0% Owner-Occupied, Moved in 1990-1999 . . . . . . . . . . . . 11% 19% 0% 0% Owner-Occupied, Moved in After 1999 . . . . . . . . . . . . 21% 42% 5% 5% Renter-Occupied, Moved in Before 1990 . . . . . . . . . 0% 0% 2% 2% Renter-Occupied, Moved in 1990-1999 . . . . . . . . . . 1% 1% Renter-Occupied, Moved in After 1999 . . . . . . . . . 57% 24% Percentage of Households, by Household Income 17% 9% Percentage of Population Age 1+, by Moved in the 23% 14% Past Year 16% 52% 81% 17% 15% 20% 5% 11% 6% 9% 12% Moved within Same County, but Different City . . . . . 6% 14% Moved from Different County within Utah . . . . . . . . . 9% 5% 3% 13% 9% 2% 3% 4% 5% 1% 3% 3% 3% 1% Percentage of Housing Units, by Vacancy Percentage of Households in Poverty, by Household 7% 10% 29% 29% 93% 90% 2% 5% 8% 22% Non-family Household ..... 44% 61%

Figure 1.1 - AGE

Percentage of Population, by Age

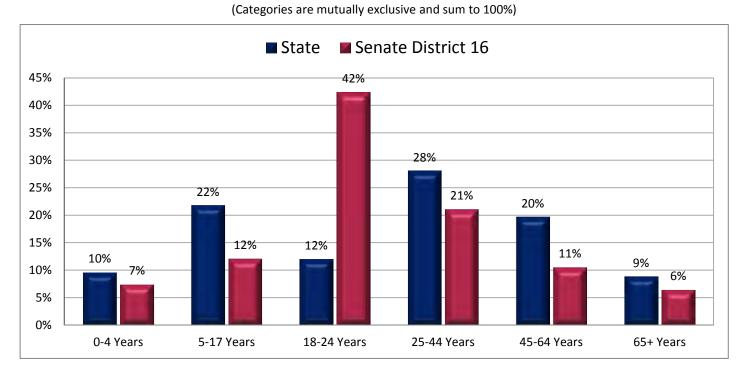
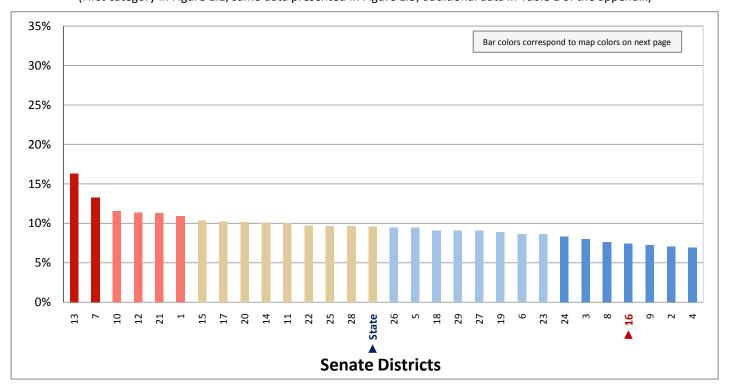


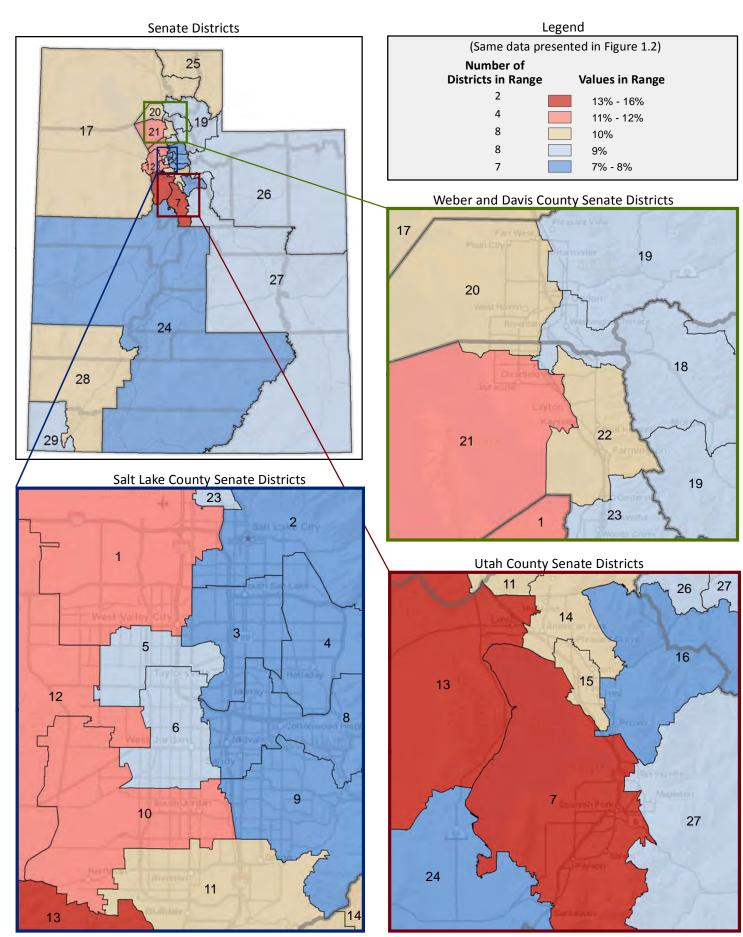
Figure 1.2 - AGE

Percentage of Population Age 0-4

(First category in Figure 1.1; same data presented in Figure 1.3; additional data in Table 1 of the appendix)



# Figure 1.3 - AGE Percentage of Population Age 0-4



Page 7

Figure 1.4 - AGE

Percentage of Population Who are School Age Children (Age 5-17)

(Second category in Figure 1.1; same data presented in Figure 1.6; additional data in Table 1 of the appendix)

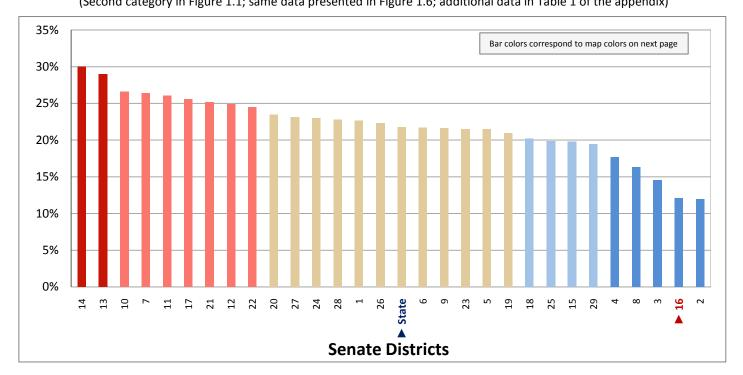


Figure 1.5- AGE
Percentage of Population Age 65+

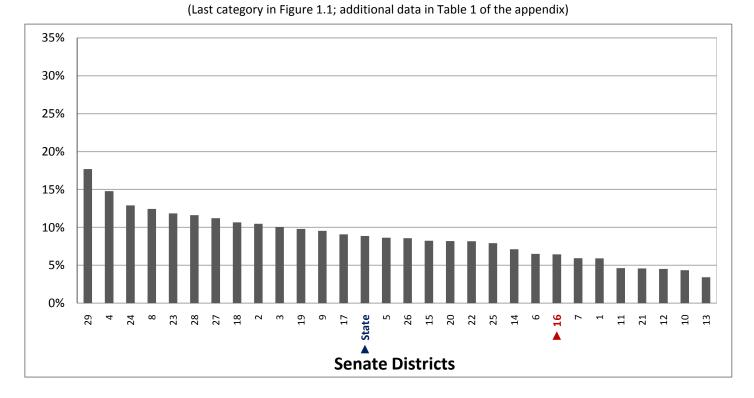
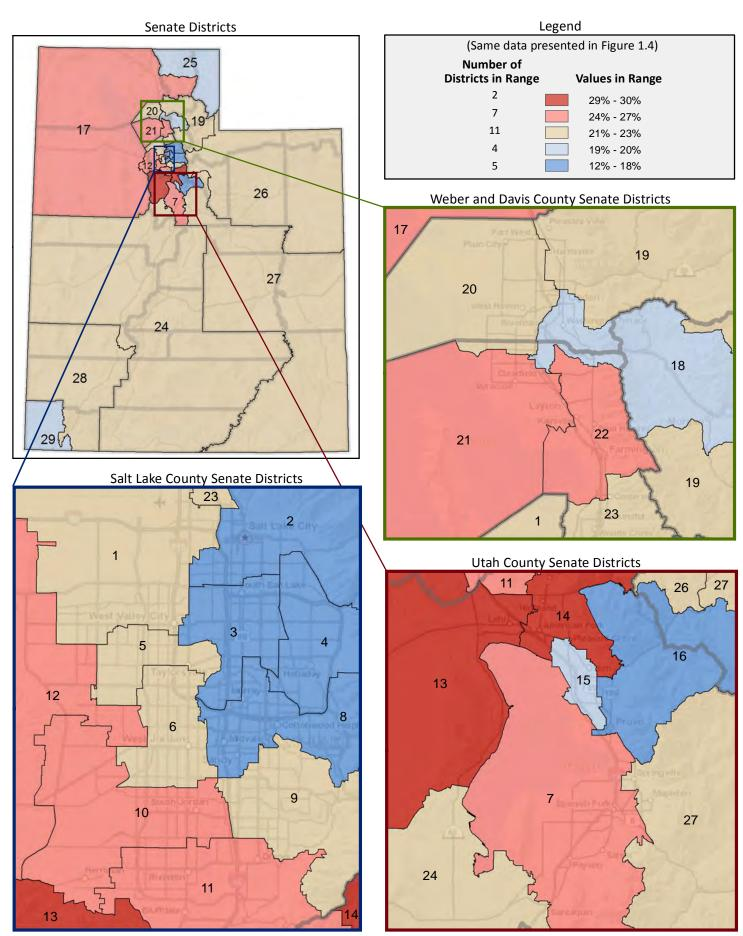


Figure 1.6 - AGE

Percentage of Population Who are School Age Children (Age 5-17)



Page 9

Figure 2.1 - RACE

# Percentage of Population, by Race\*

(Categories are mutually exclusive and sum to 100%)

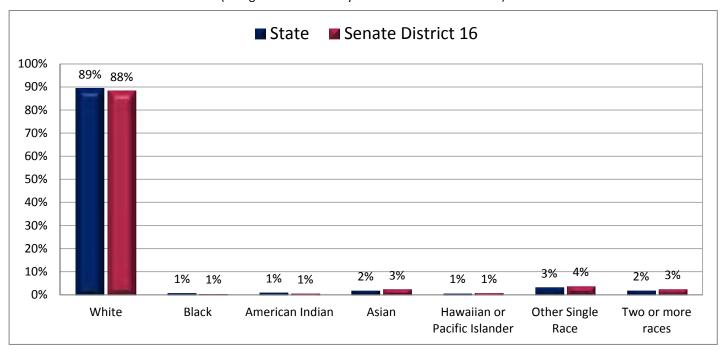
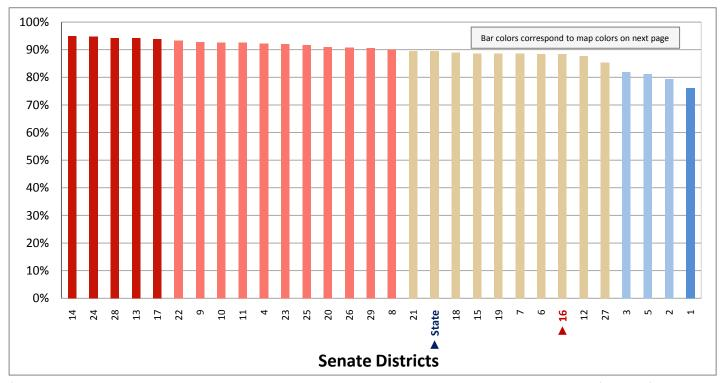


Figure 2.2 - RACE

Percentage of Population Who are White

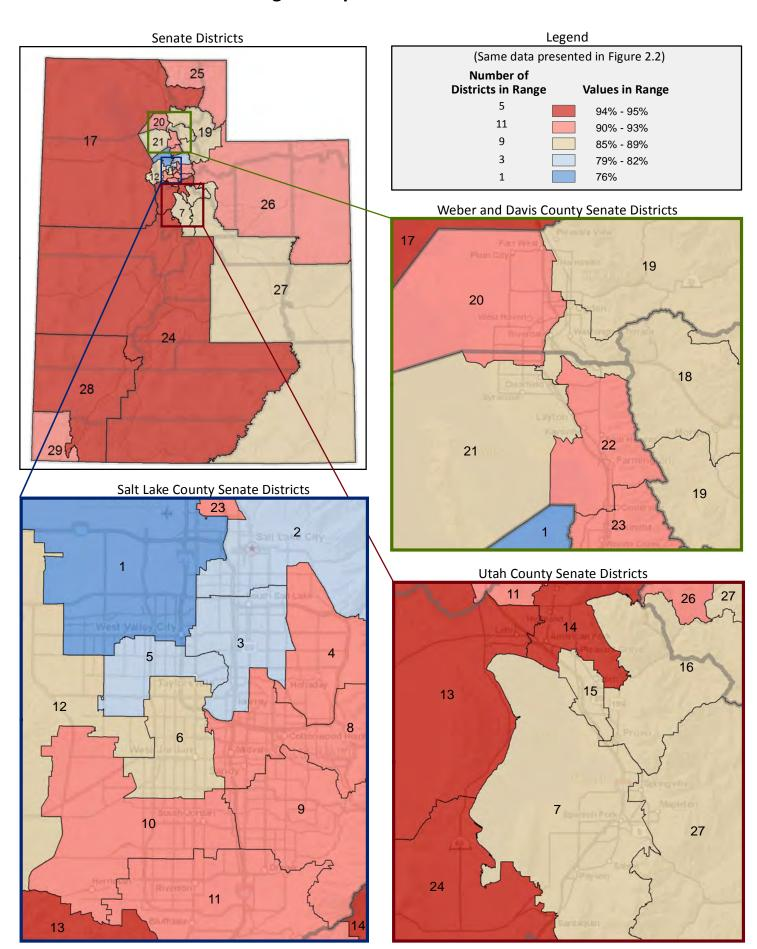
(First category in Figure 2.1; same data presented in Figure 2.3; additional data in Table 2 of the appendix)



<sup>\*</sup> The U.S. Census Bureau distinguishes between ethnicity and race. For example, a person could be Hispanic (ethnicity) and white (race), or Hispanic and black (race).

# Figure 2.3 - RACE

# Percentage of Population Who are White



Page 11

Figure 3.1 - HISPANIC OR LATINO

### Percentage of Population, by Hispanic or Latino\*

(Categories are mutually exclusive and sum to 100%)

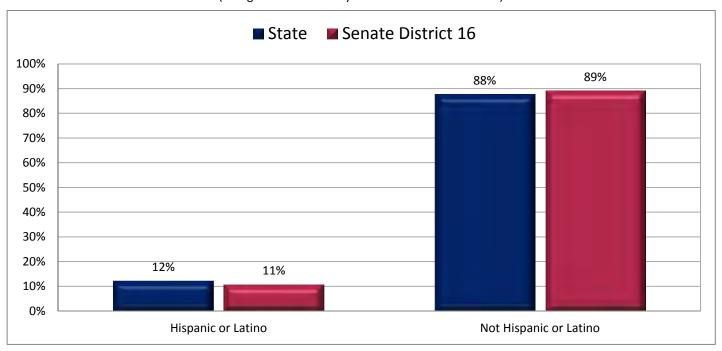
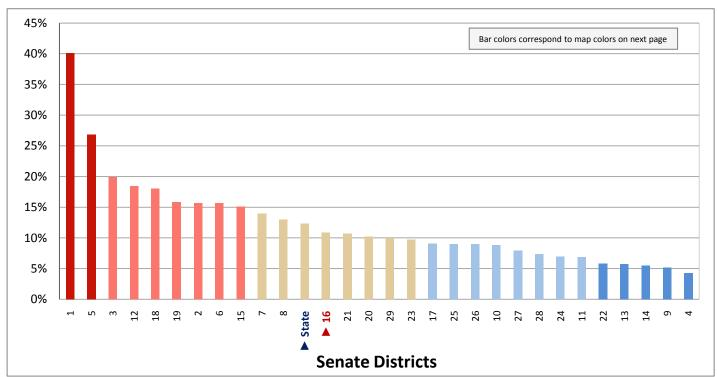


Figure 3.2 - HISPANIC OR LATINO

### Percentage of Population Who are Hispanic or Latino

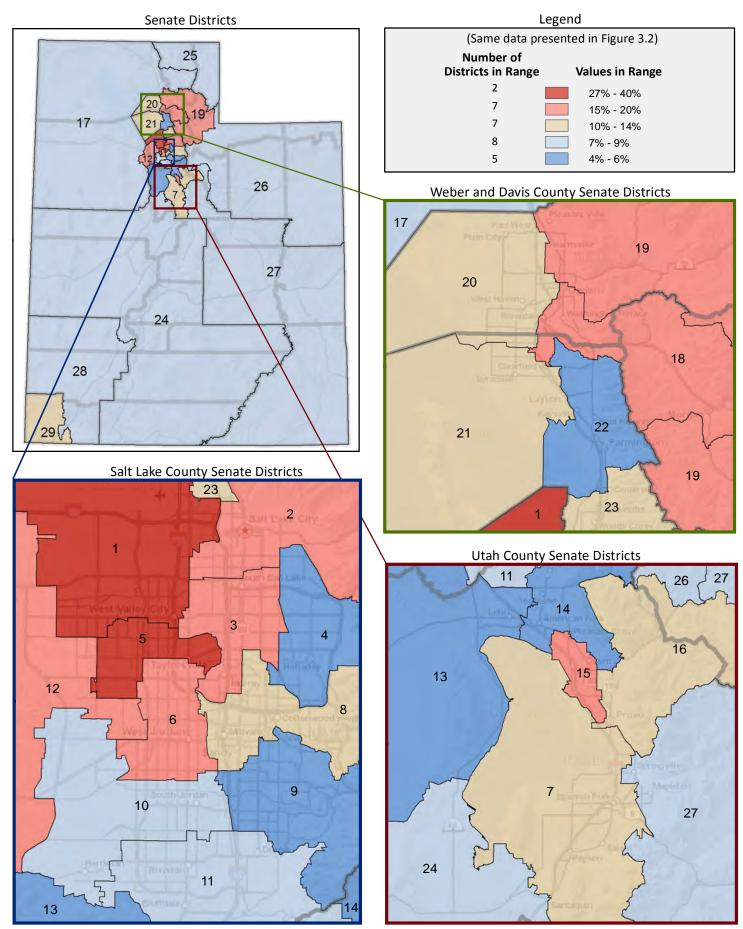
(First category in Figure 3.1; same data presented in Figure 3.3; additional data in Table 3 of the appendix)



<sup>\*</sup> The U.S. Census Bureau distinguishes between ethnicity and race. For example, a person could be Hispanic (ethnicity) and white (race), or Hispanic and black (race).

#### Figure 3.3 - HISPANIC OR LATINO

# Percentage of Population Who are Hispanic or Latino



Page 13

Figure 4.1 - LANGUAGE SPOKEN AT HOME

### Percentage of Population Age 5+, by Language Spoken at Home

(Categories are mutually exclusive and sum to 100%)

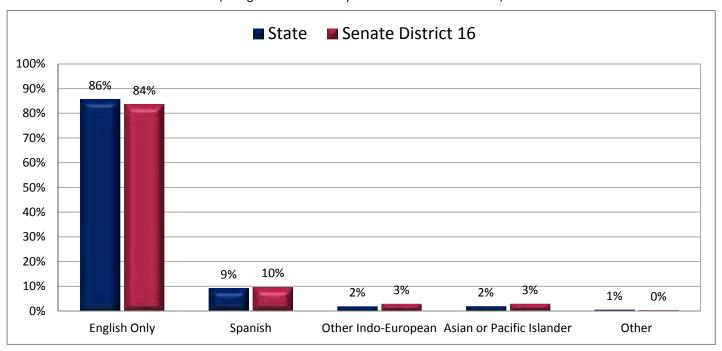


Figure 4.2 - LANGUAGE SPOKEN AT HOME

# Percentage of Population Age 5+ Who Do Not Speak English at Home

(Sum of last four categories in Figure 4.1; same data presented in Figure 4.3; additional data in Table 4 of the appendix)

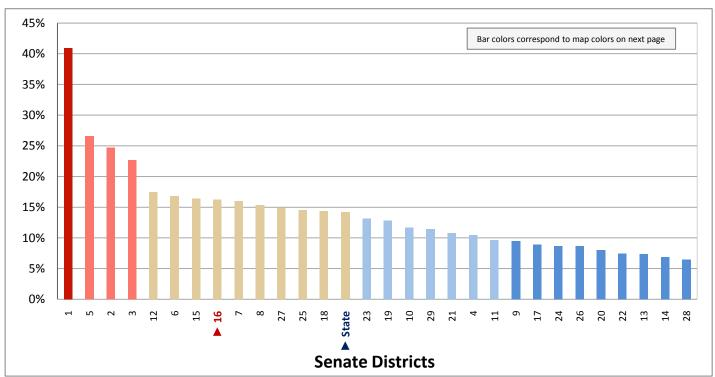
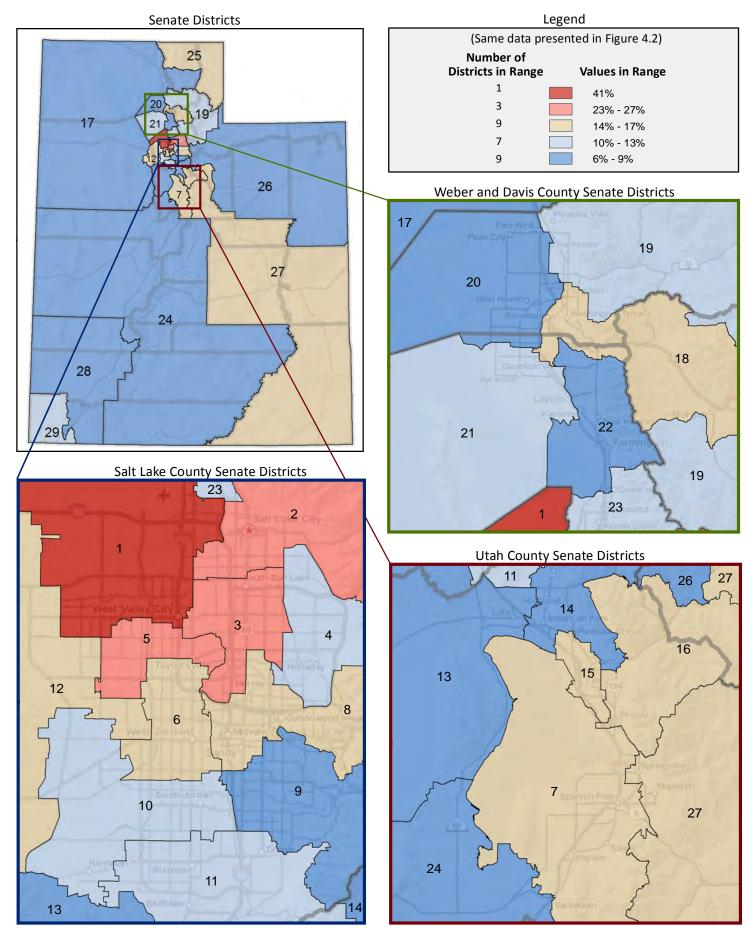


Figure 4.3 - LANGUAGE SPOKEN AT HOME

# Percentage of Population Age 5+ Who Do Not Speak English at Home



Page 15

Figure 5.1 - BIRTHPLACE AND CITIZENSHIP

### Percentage of Population, by Birthplace and Citizenship Status

(Categories are mutually exclusive and sum to 100%)

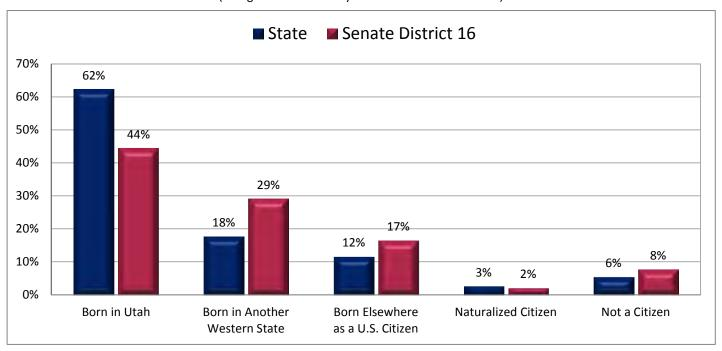
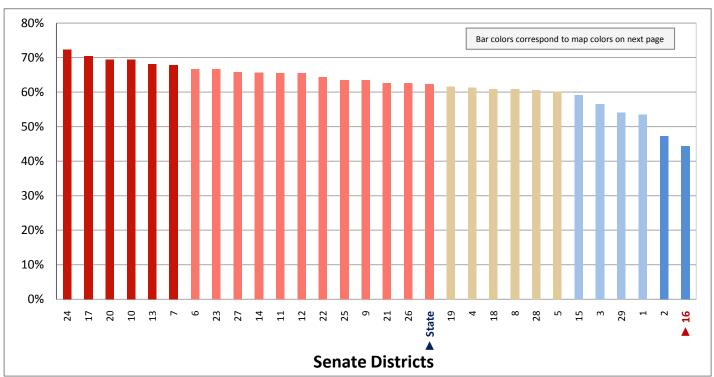


Figure 5.2 - BIRTHPLACE AND CITIZENSHIP

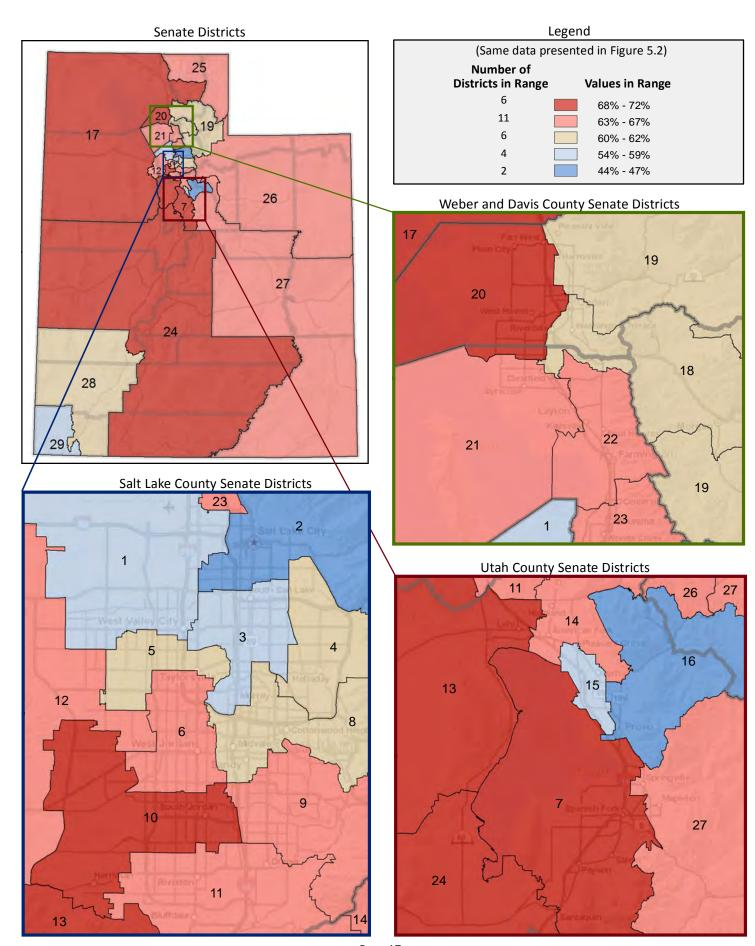
### Percentage of Population Born in Utah

(First category in Figure 5.1; same data presented in Figure 5.3; additional data in Table 5 of the appendix)



#### Figure 5.3 - BIRTHPLACE AND CITIZENSHIP

# **Percentage of Population Born in Utah**



Page 17

Figure 5.4 - BIRTHPLACE AND CITIZENSHIP

### **Percentage of Population Who are Naturalized Citizens**

(Fourth category in Figure 5.1; additional data in Table 5 of the appendix)

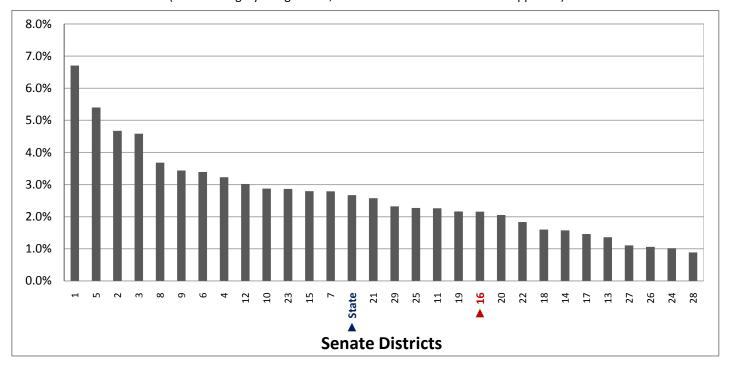
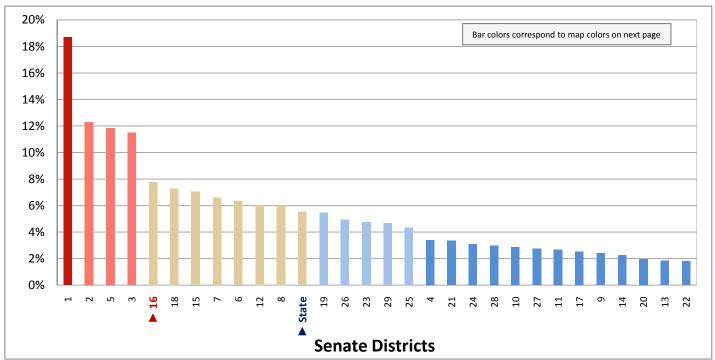


Figure 5.5 - BIRTHPLACE AND CITIZENSHIP

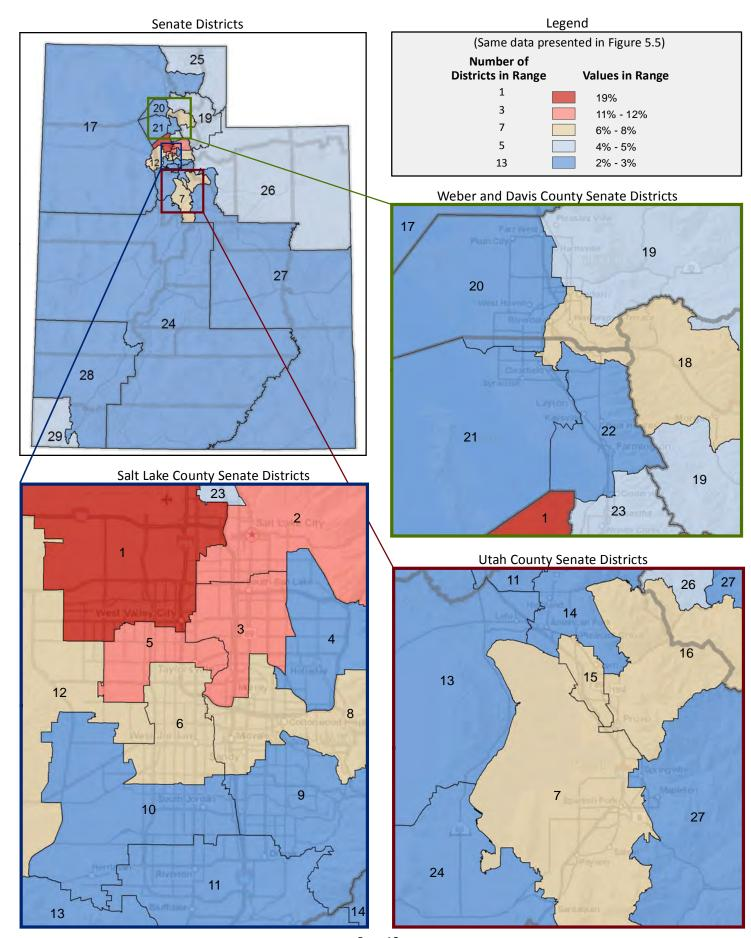
#### **Percentage of Population Who are Not Citizens**

(Last category in Figure 5.1; same data presented in Figure 5.6; additional data in Table 5 of the appendix)



#### Figure 5.6 - BIRTHPLACE AND CITIZENSHIP

# **Percentage of Population Who are Not Citizens**



Page 19

Figure 6.1 - HOUSEHOLD TYPE

### Percentage of Households, by Household Type\*

(Categories are mutually exclusive and sum to 100%)

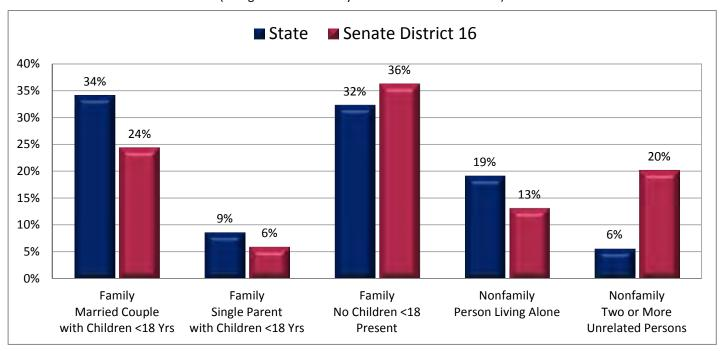
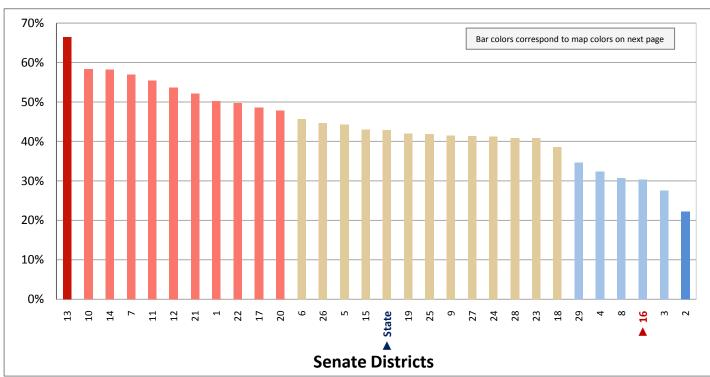


Figure 6.2 - HOUSEHOLD TYPE

# Percentage of Households That are a Family with a Child Under Age 18 Present

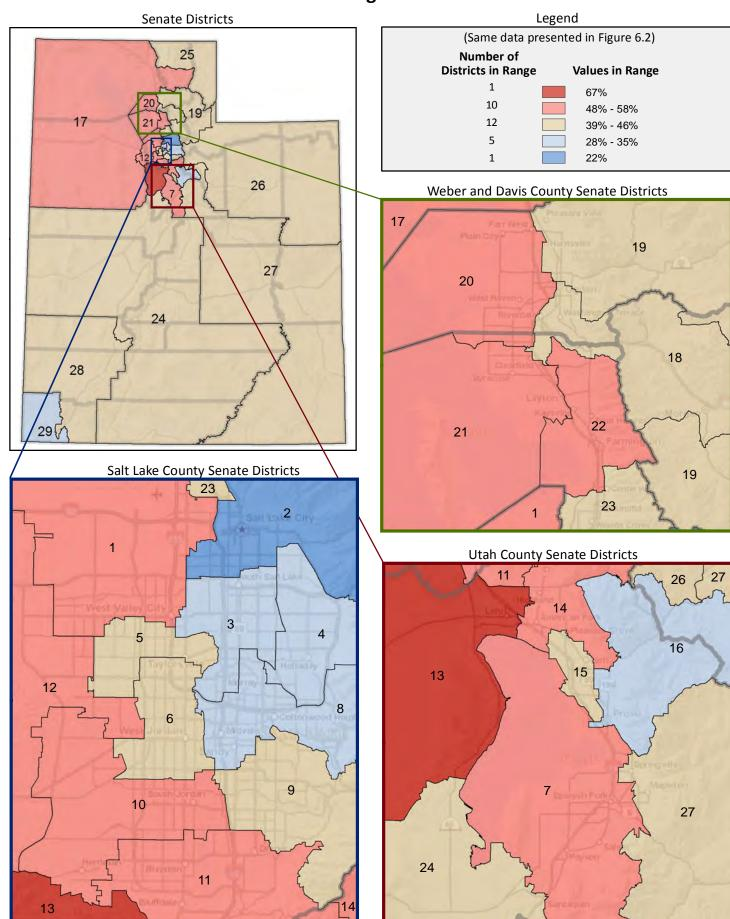
(Sum of first and second categories in Figure 6.1; same data presented in Figure 6.3; additional data in Table 6 of the appendix)



<sup>\*</sup> Households are categorized as either family or non-family. A family is a household where the householder is related to at least one other person in the household by birth, marriage, or adoption.

#### Figure 6.3 - HOUSEHOLD TYPE

# Percentage of Households That are a Family with a Child Under Age 18 Present



Page 21

Figure 7.1 - HOUSEHOLD TYPE AND SIZE

# Percentage of Households, by Household Type and Size\*

(Categories are mutually exclusive and sum to 100%)

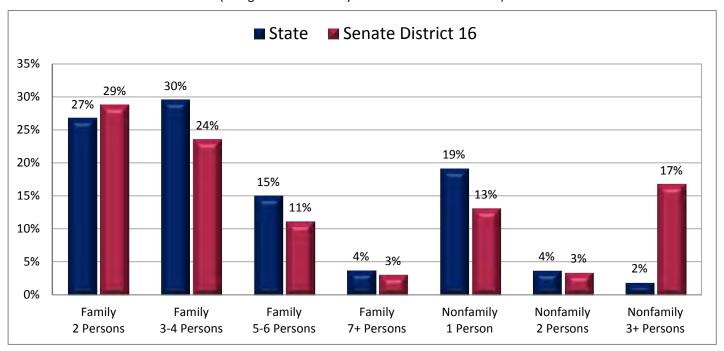
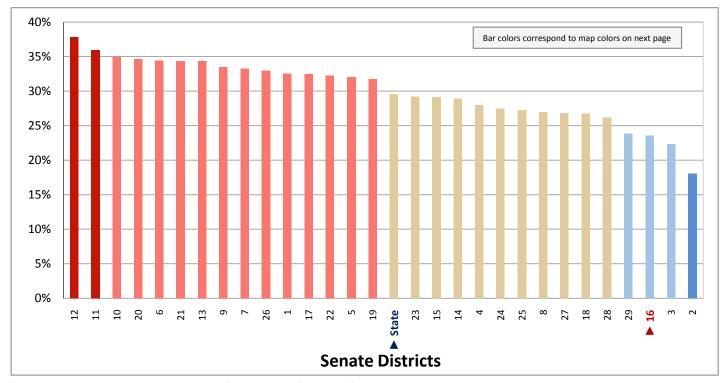


Figure 7.2 - HOUSEHOLD TYPE AND SIZE

### Percentage of Households That are 3-4 Person Family Households

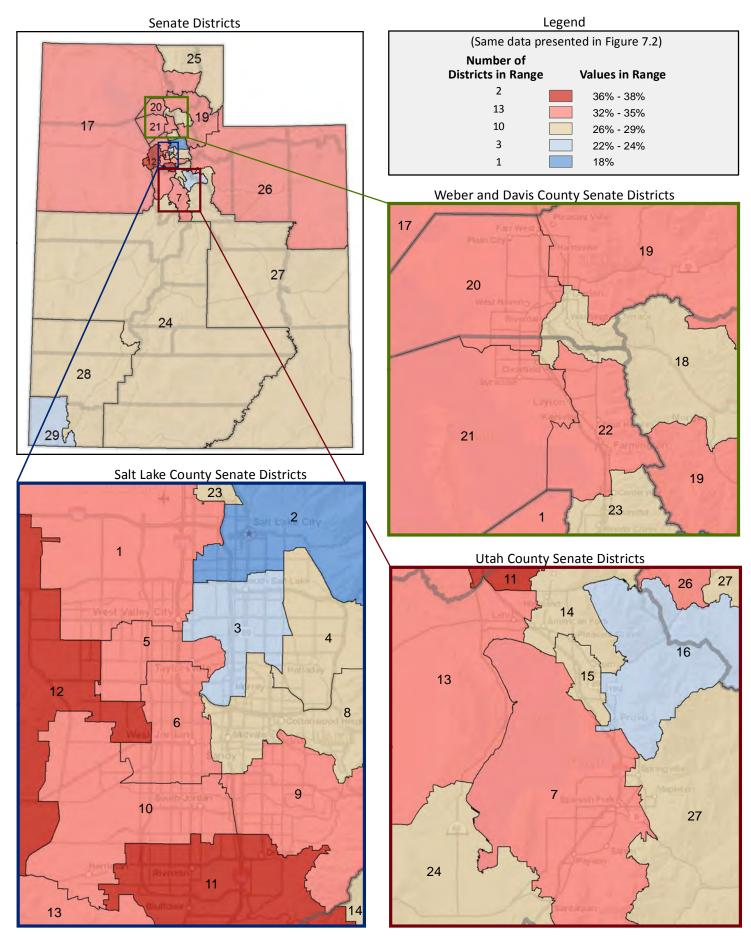
(Second category in Figure 7.1; same data presented in Figure 7.3; additional data in Table 7 of the appendix)



<sup>\*</sup> Households are categorized as either family or nonfamily. A family is a household where the householder is related to at least one other person in the household by birth, marriage, or adoption. A "two-person family" could be a husband and wife, or a parent and child.

### Figure 7.3 - HOUSEHOLD TYPE AND SIZE

# Percentage of Households That are 3-4 Person Family Households



Page 23

Figure 8.1 - MARITAL STATUS

### Percentage of Population Age 25+, by Marital Status

(Categories are mutually exclusive and sum to 100%)

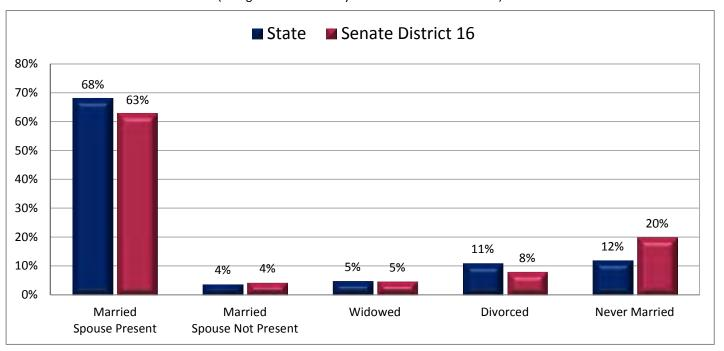
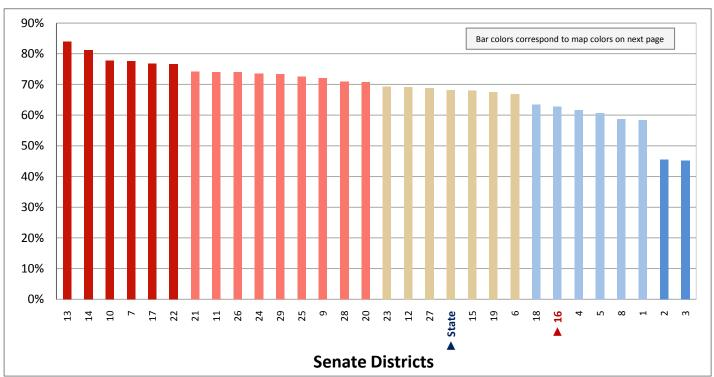


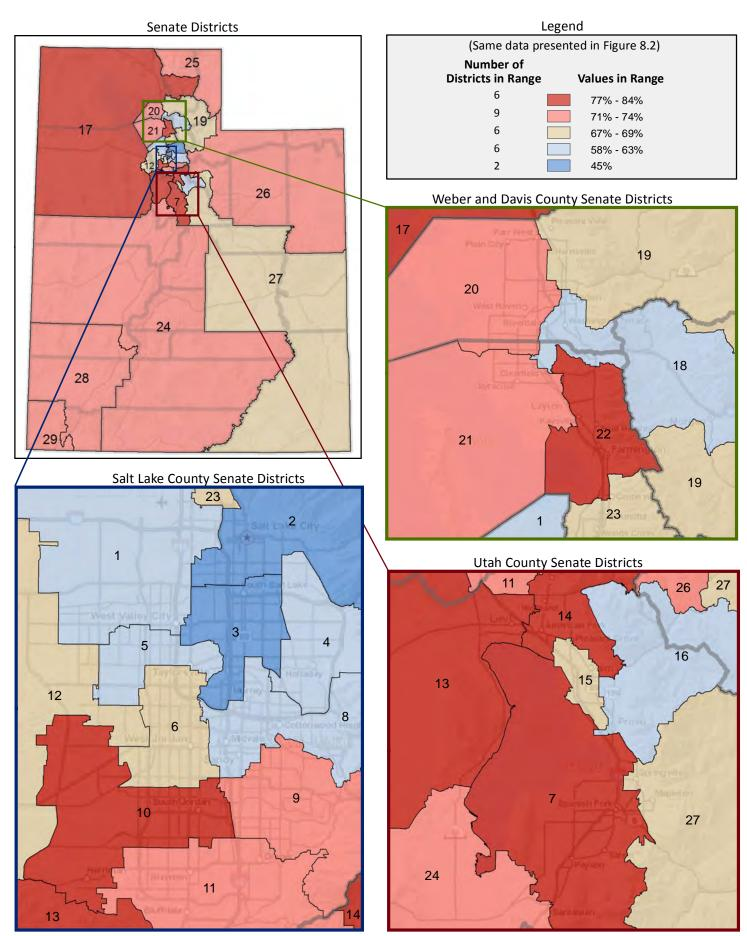
Figure 8.2 - MARITAL STATUS

# Percentage of Population Age 25+ Who are Married with Spouse Present

(First category in Figure 8.1; same data presented in Figure 8.3; additional data in Table 8 of the appendix)



# Percentage of Population Age 25+ Who are Married with Spouse Present



Page 25

#### Figure 9.1 - WOMEN GIVING BIRTH

# Percentage of Women in Each Age Category Giving Birth in the Past 12 Months

(Numbers are the percentage of women in each age category giving birth; categories do not sum to 100%)

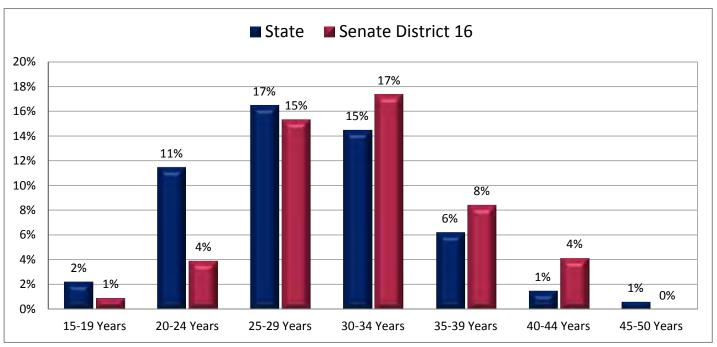
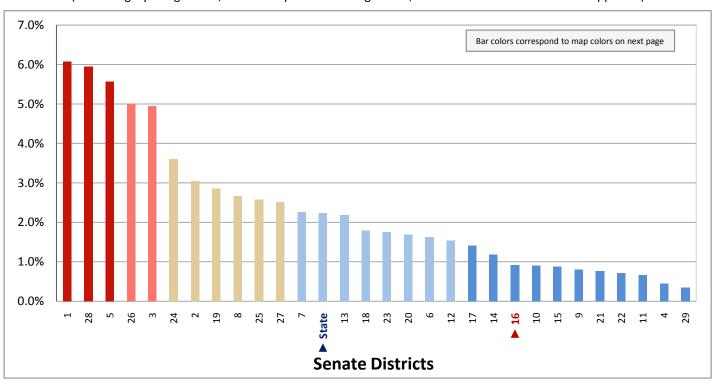


Figure 9.2 - WOMEN GIVING BIRTH

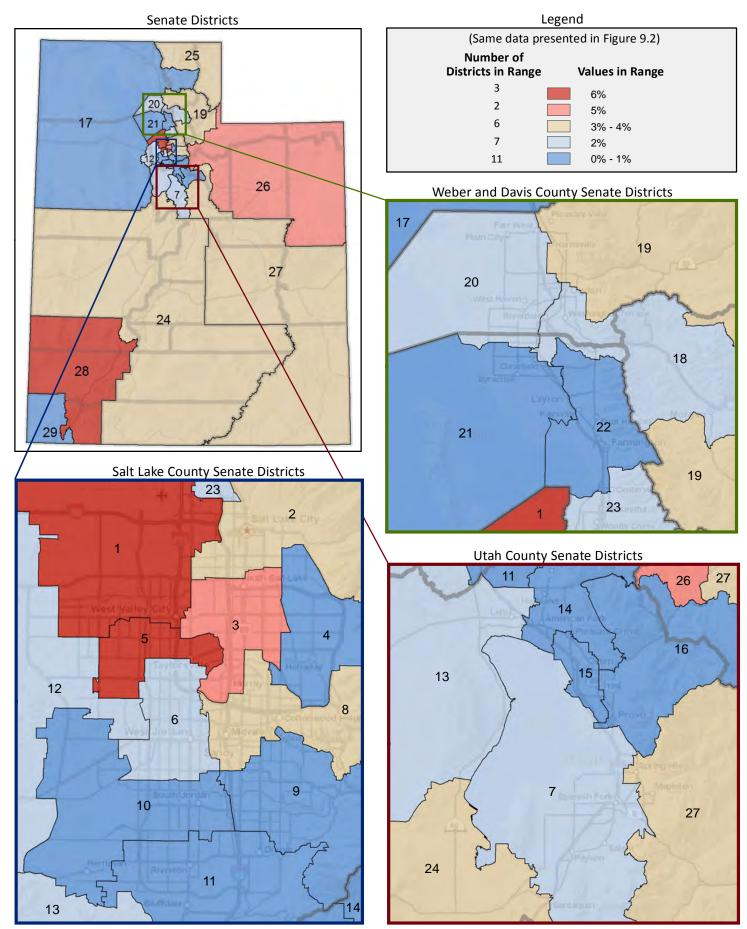
# Percentage of Women Age 15-19 Giving Birth in the Past 12 Months

(First category in Figure 9.1; same data presented in Figure 9.3; additional data in Table 9 of the appendix)



#### Figure 9.3 - WOMEN GIVING BIRTH

# Percentage of Women Age 15-19 Giving Birth in the Past 12 Months



Page 27

#### Figure 10.1 - CHILD LIVING ARRANGEMENTS

# Percentage of Children Age 0-17 Living with Parent(s), by Living Arrangement

(Categories are mutually exclusive and sum to 100%)

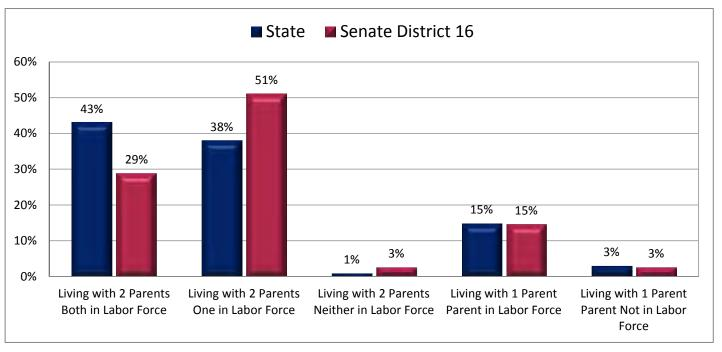
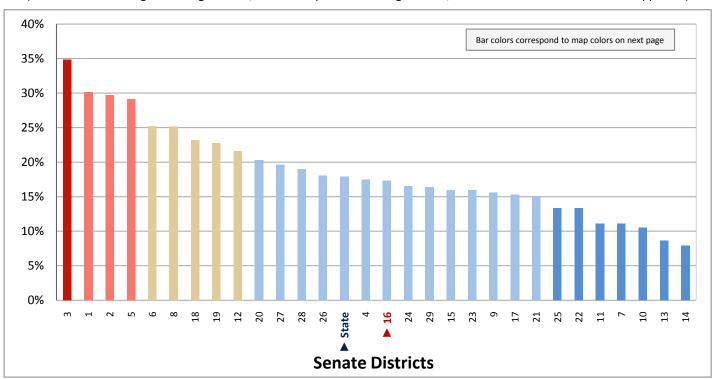


Figure 10.2 - CHILD LIVING ARRANGEMENTS

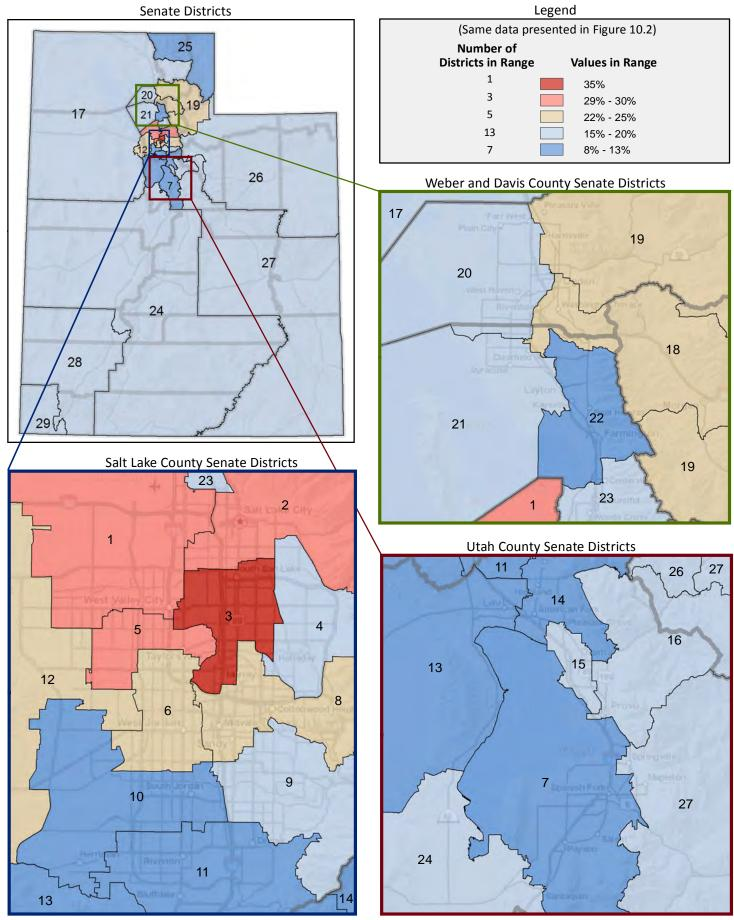
# Percentage of Children Age 0-17 Living with One Parent

(Sum of last two categories in Figure 10.1; same data presented in Figure 10.3; additional data in Table 10 of the appendix)



#### Figure 10.3 - CHILD LIVING ARRANGEMENTS

# Percentage of Children Age 0-17 Living with One Parent



Page 29

Figure 11.1 - GRANDPARENT LIVING WITH GRANDCHILD

# Percentage of Households, by Grandparent Living with Grandchild Age 0-17\*

(Categories are mutually exclusive and sum to 100%)

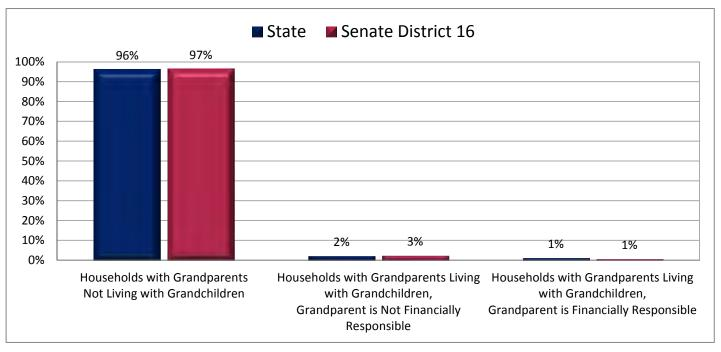
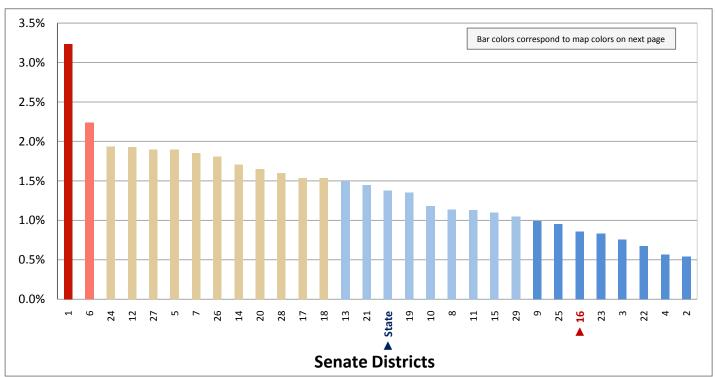


Figure 11.2 - GRANDPARENT LIVING WITH GRANDCHILD

# Percentage of Households with a Grandparent Living with Grandchildren Age 0-17 and Grandparent is Financially Responsible\*\*

(Last category in Figure 11.1; same data presented in Figure 11.3; additional data in Table 11 of the appendix)

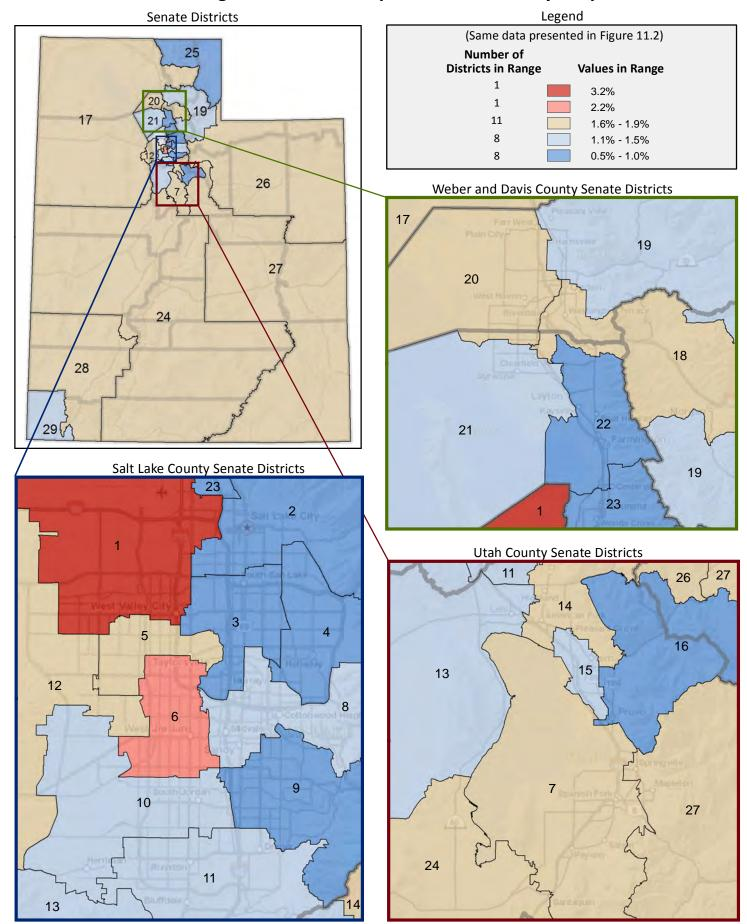


<sup>\*</sup> Includes grandparents who live in their adult child's home.

<sup>\*\*</sup> A grandparent is considered "financially responsible" for their grandchild if the grandparent is financially responsible for food, shelter, clothing, day care, or other basic needs.

Figure 11.3 - GRANDPARENT LIVING WITH GRANDCHILD

# Percentage of Households with a Grandparent Living with Grandchildren Age 0-17 and Grandparent is Financially Responsible



Page 31

Figure 12.1 - EDUCATION - HIGHEST LEVEL OF ATTAINMENT

# Percentage of Population Age 25+, by Highest Level of Educational Attainment

(Categories are mutually exclusive and sum to 100%)

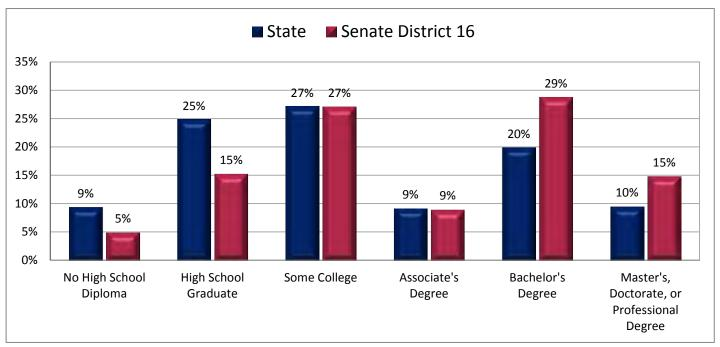
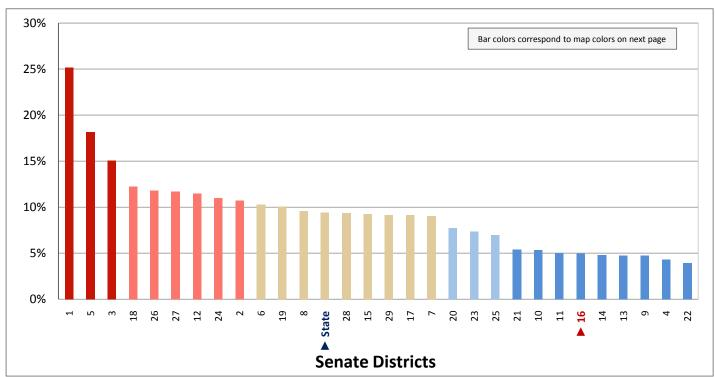


Figure 12.2 - EDUCATION - HIGHEST LEVEL OF ATTAINMENT

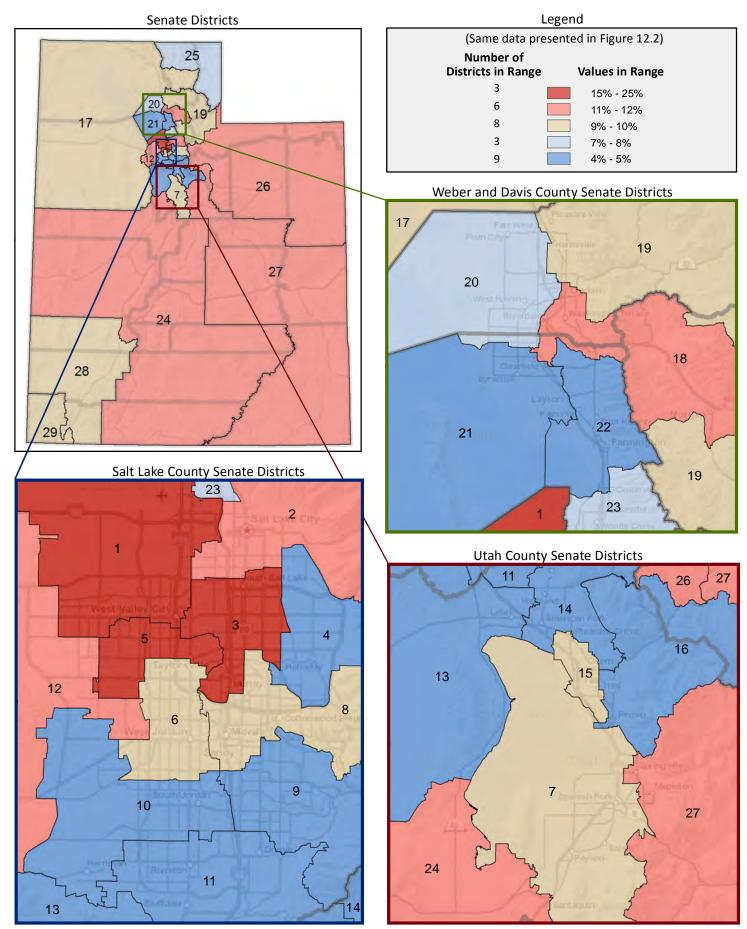
Percentage of Population Age 25+ without a High School Diploma

(First category in Figure 12.1; same data presented in Figure 12.3; additional data in Table 12 of the appendix)



#### Figure 12.3 - EDUCATION - HIGHEST LEVEL OF ATTAINMENT

# Percentage of Population Age 25+ without a High School Diploma



Page 33

#### Figure 13.1 - BACHELOR'S DEGREE ATTAINMENT

# Percentage of Population in Each Age Category, by Sex, with a Bachelor's Degree or Higher

(Numbers are the percentage of persons in each age and sex category; categories do not sum to 100%)

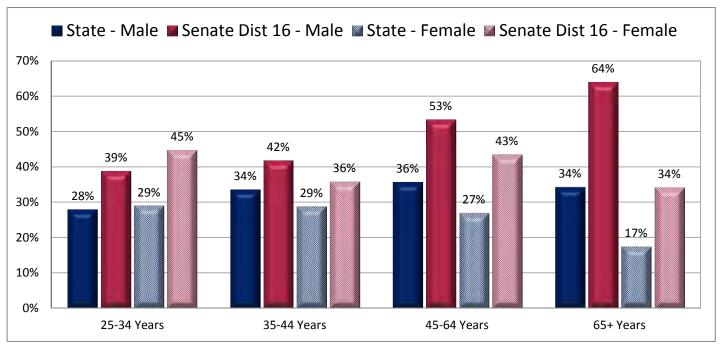


Figure 13.2 - BACHELOR'S DEGREE ATTAINMENT

# Percentage of Population Age 25+ with a Bachelor's Degree or Higher

(This data is not included in Figure 13.1; same data presented in Figure 13.3; additional data in Table 13 of the appendix)

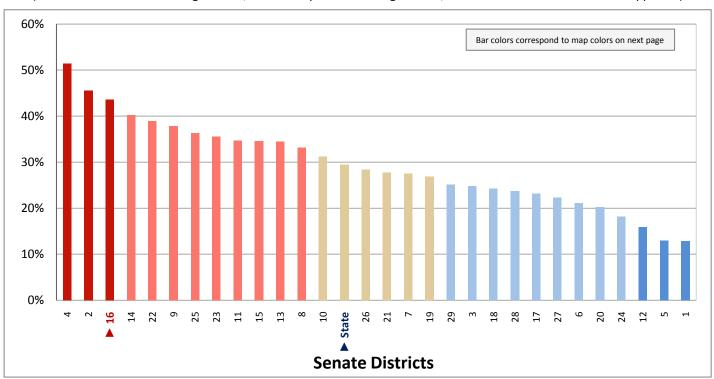
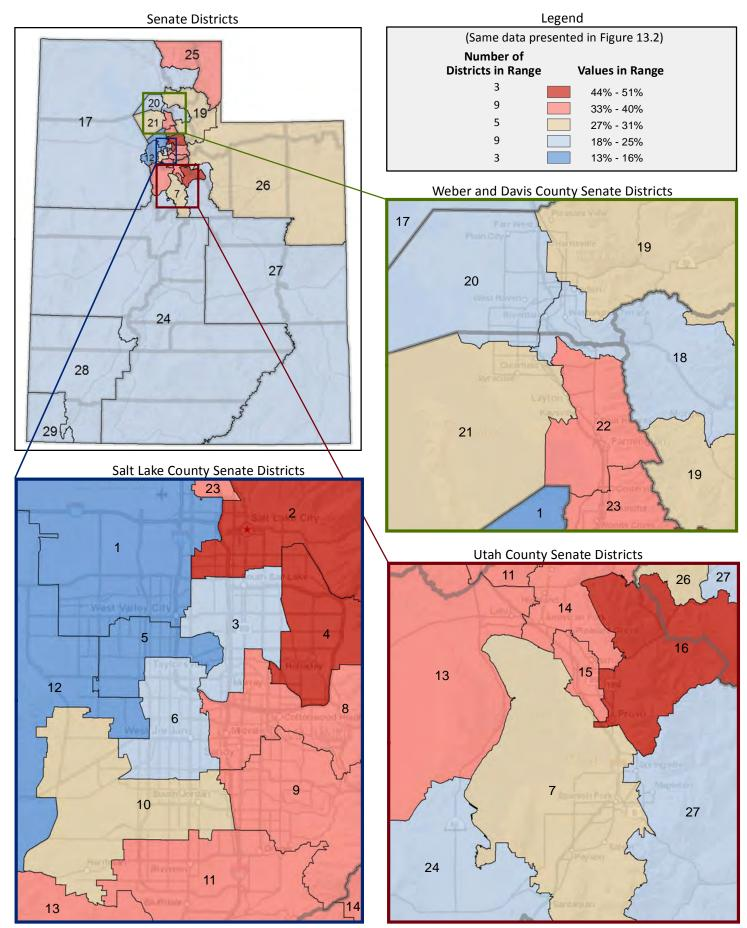


Figure 13.3 - BACHELOR'S DEGREE ATTAINMENT

# Percentage of Population Age 25+ with a Bachelor's Degree or Higher



Page 35

#### Figure 14.1 - VETERANS

#### Percentage of Civilians in Each Age Category Who are Veterans\*

(Numbers are the percentage of civilians in each age category, not the percentage of total civilians in the state or district; categories do not sum to 100%)

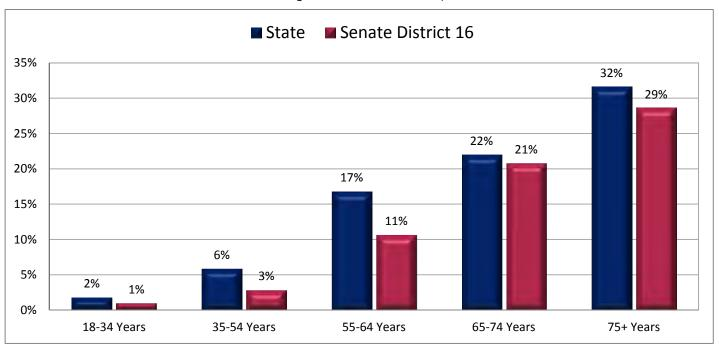
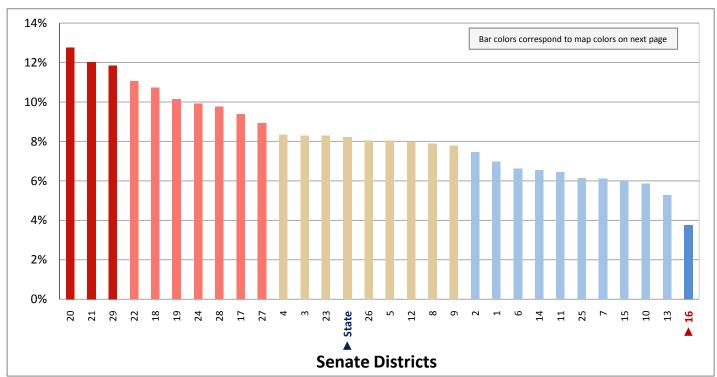


Figure 14.2 - VETERANS

Percentage of Civilians Age 18+ Who are Veterans

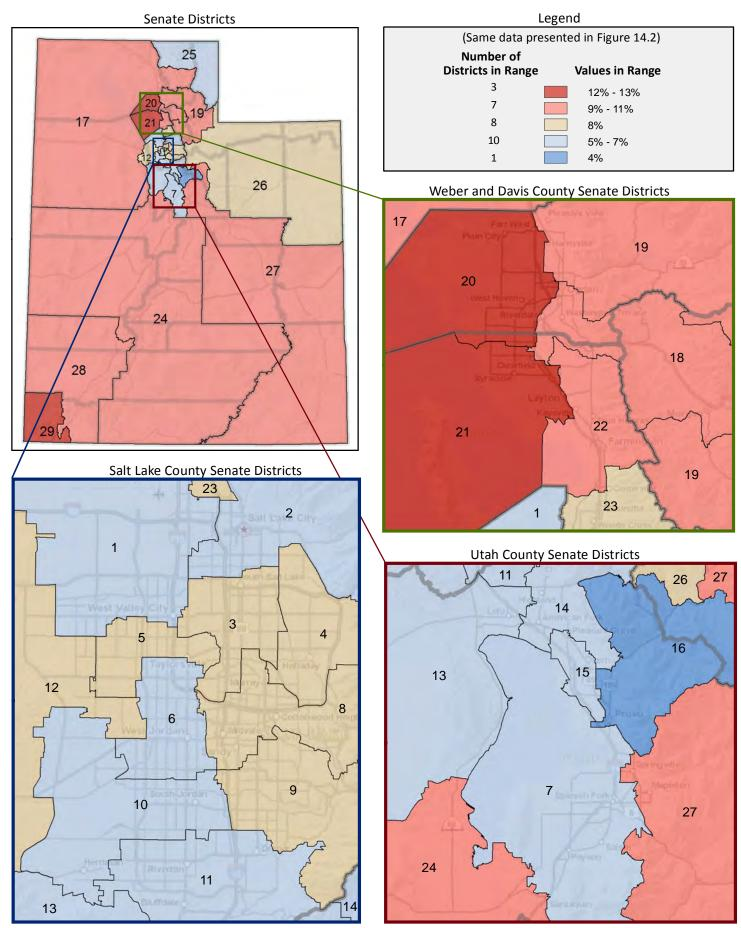
(This data is not included in Figure 14.1; same data presented in Figure 14.3; additional data in Table 14 of the appendix)



<sup>\*</sup> Veterans are people who have served on active duty in any branch of the military, but are not currently serving. People who served in the National Guard or Reserves are classified as veterans only if they were called or ordered to active duty, not counting training. Active duty refers to military members who are currently serving full-time in their military capacity. A civilian is any person not on active duty with the U.S. Armed Forces.

### Figure 14.3 - VETERANS

## Percentage of Civilians Age 18+ Who are Veterans



Page 37

Figure 15.1 - EMPLOYMENT BY INDUSTRY

### Percentage of Civilian Employed Workers Age 16+, by Industry of Employment\*

(Categories are mutually exclusive and sum to 100%)

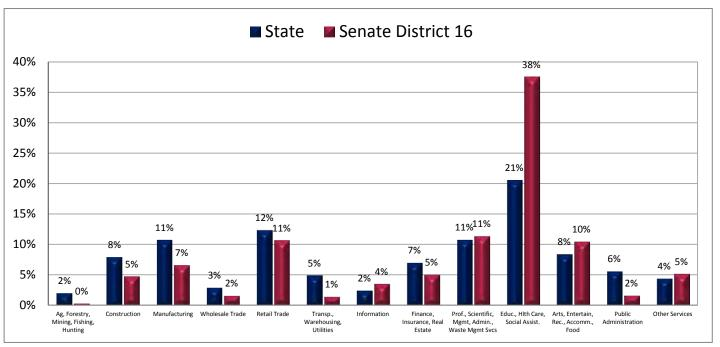
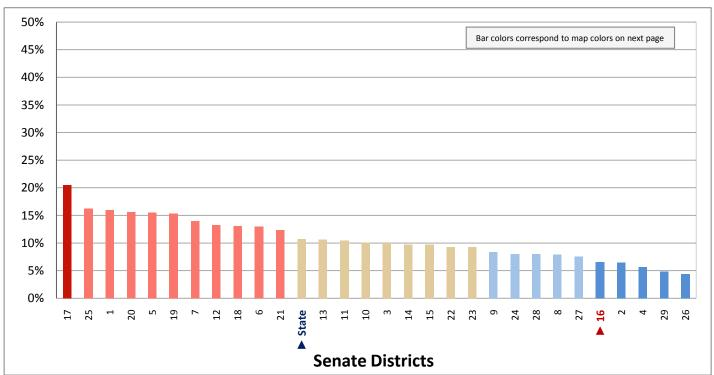


Figure 15.2 - EMPLOYMENT BY INDUSTRY

# Percentage of Civilian Employed Workers Age 16+ Who Work in Manufacturing

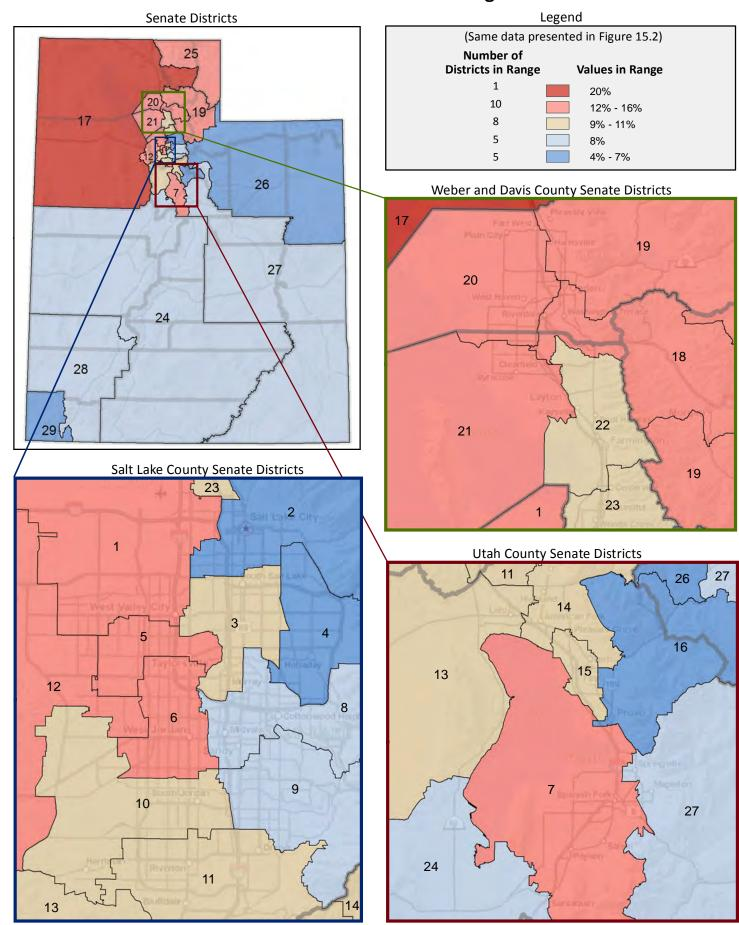
(Third category in Figure 15.1; same data presented in Figure 15.3; additional data in Table 15 of the appendix)



<sup>\*</sup> A civilian is any person not on active duty with the U.S. Armed Forces.

### Figure 15.3 - EMPLOYMENT BY INDUSTRY

### Percentage of Civilian Employed Workers Age 16+ Who Work in Manufacturing



Page 39

Figure 15.4 - EMPLOYMENT BY INDUSTRY

## Percentage of Civilian Employed Workers Age 16+ Who Work in Education, and Health and Social Assistance\*

(Tenth category in Figure 15.1; same data presented in Figure 15.6; additional data in Table 15 of the appendix)

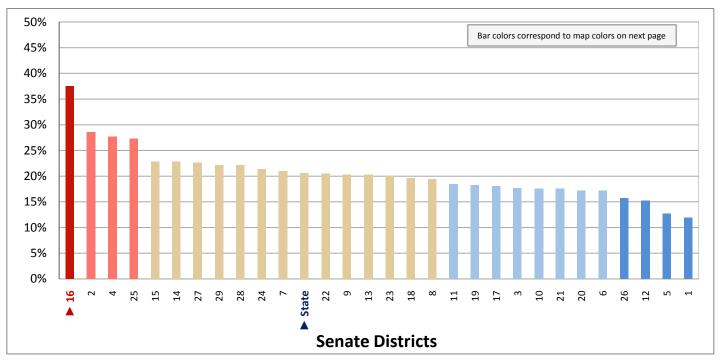
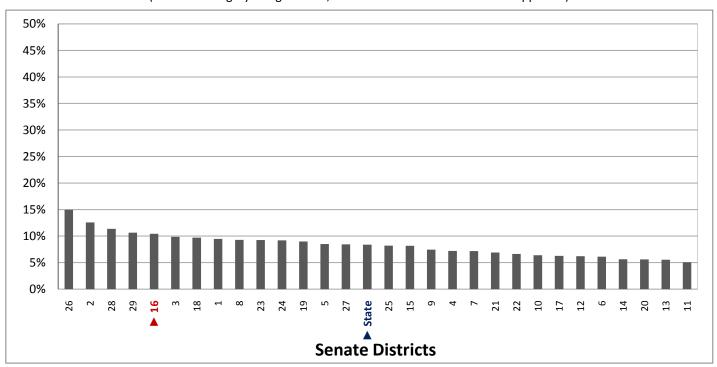


Figure 15.5 - EMPLOYMENT BY INDUSTRY

# Percentage of Civilian Employed Workers Age 16+ Who Work in Arts, Entertainment, Recreation, Accomodation, and Food Services

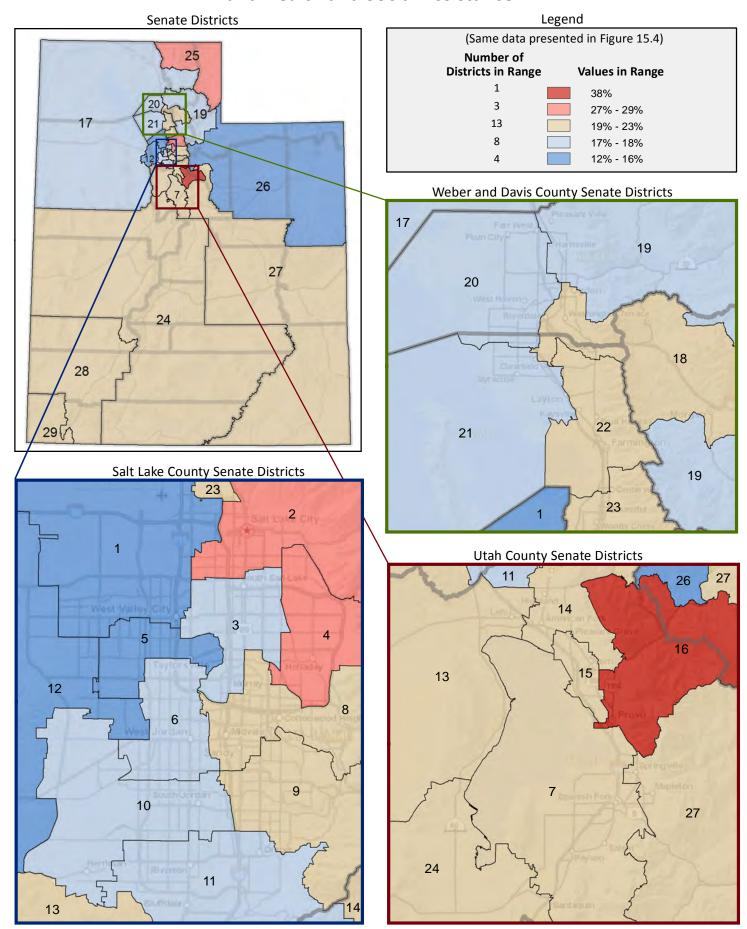
(Eleventh category in Figure 15.1; additional data in Table 15 of the appendix)



<sup>\*</sup> A civilian is any person not on active duty with the U.S. Armed Forces.

Figure 15.6 - EMPLOYMENT BY INDUSTRY

# Percentage of Civilian Employed Workers Age 16+ Who Work in Education, and Health and Social Assistance



Page 41

Figure 16.1 - MEANS OF TRANSPORTATION TO WORK

### Percentage of Workers Age 16+, by Means of Transportation to Work

(Categories are mutually exclusive and sum to 100%)

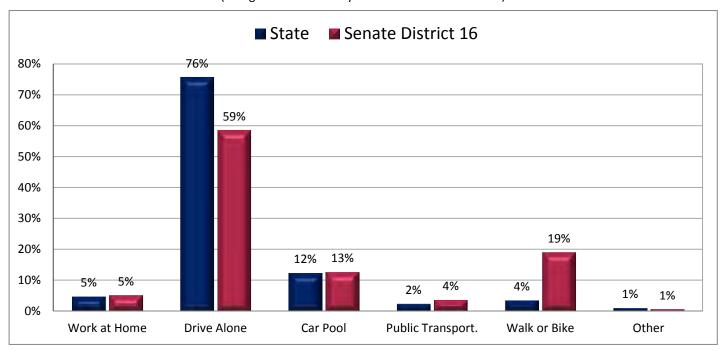
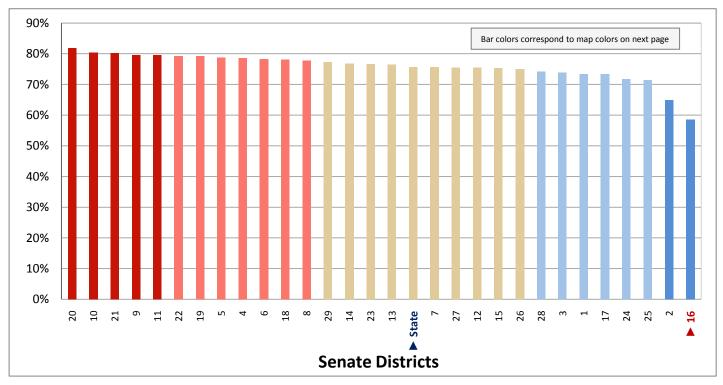


Figure 16.2 - MEANS OF TRANSPORTATION TO WORK

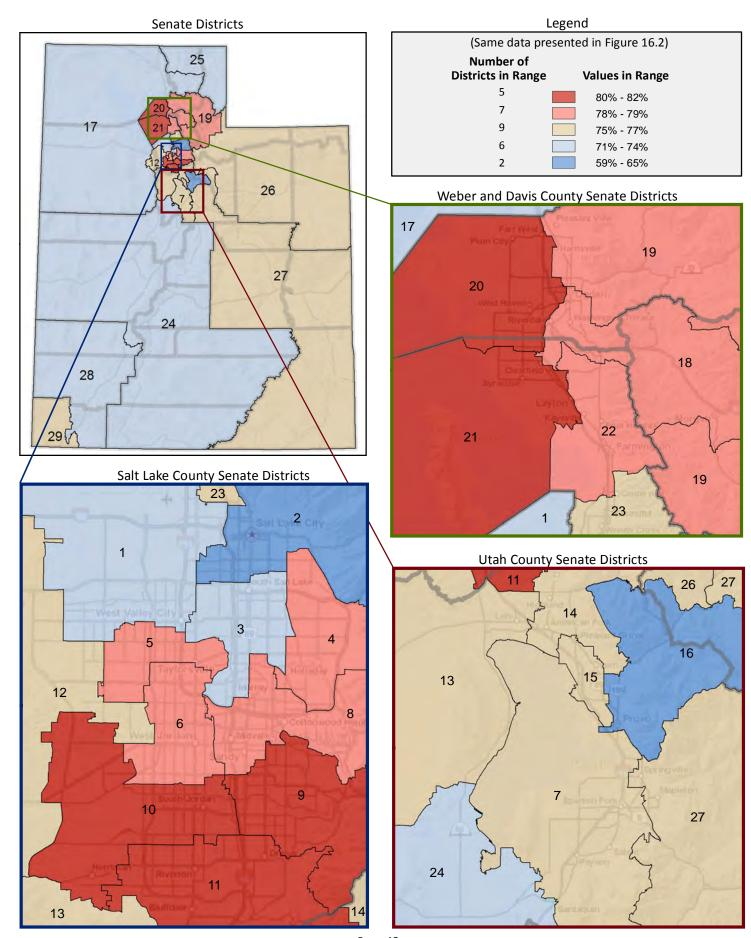
### Percentage of Workers Age 16+ Who Drive Alone to Work

(Second category in Figure 16.1; same data presented in Figure 16.3; additional data in Table 16 of the appendix)



### Figure 16.3 - MEANS OF TRANSPORTATION TO WORK

### Percentage of Workers Age 16+ Who Drive Alone to Work



Page 43

Figure 17.1 - TRAVEL TIME TO WORK

### Percentage of Workers Age 16+ Who Do Not Work at Home, by Travel Time

(Categories are mutually exclusive and sum to 100%)

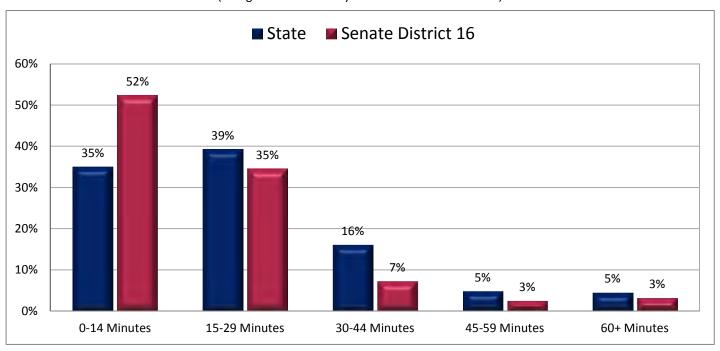
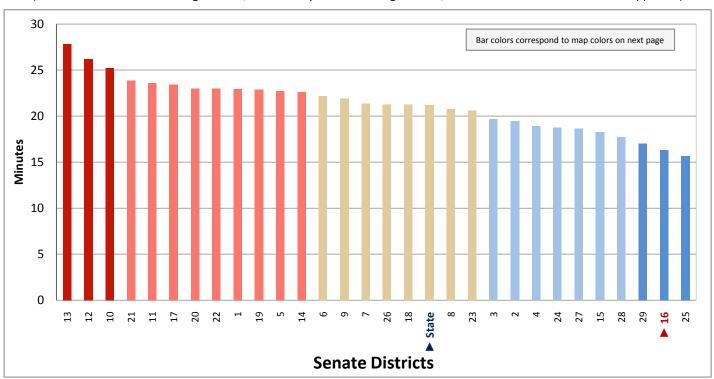


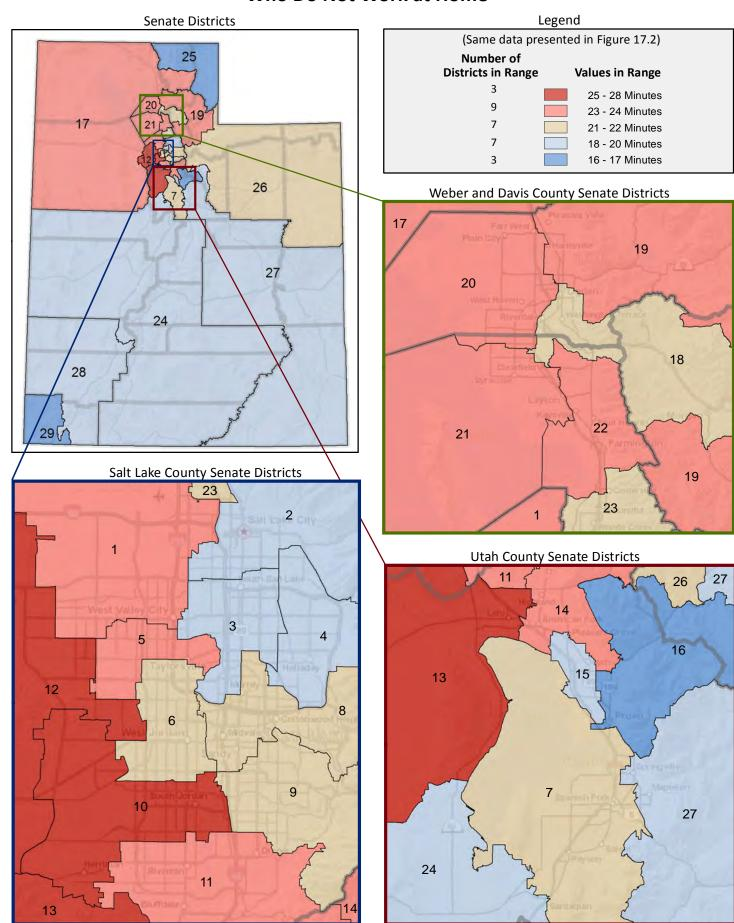
Figure 17.2 - TRAVEL TIME TO WORK

## Average Travel Time to Work of Workers Age 16+ Who Do Not Work at Home

(This data is not included in Figure 17.1; same data presented in Figure 17.3; additional data in Table 17 of the appendix)



### Average Travel Time to Work of Workers Age 16+ Who Do Not Work at Home



Page 45

Figure 18.1 - SOURCES OF HOUSEHOLD INCOME

### Percentage of Aggregate Household Income, by Source\*

(Categories are mutually exclusive and sum to 100%)

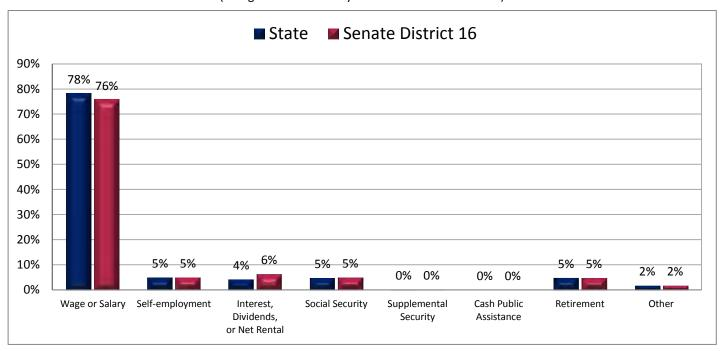
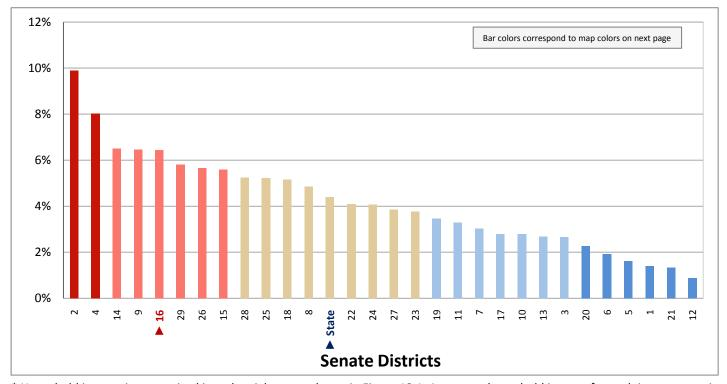


Figure 18.2 - SOURCES OF HOUSEHOLD INCOME

## Percentage of Aggregate Household Income from Interest, Dividends, or Net Rental Income

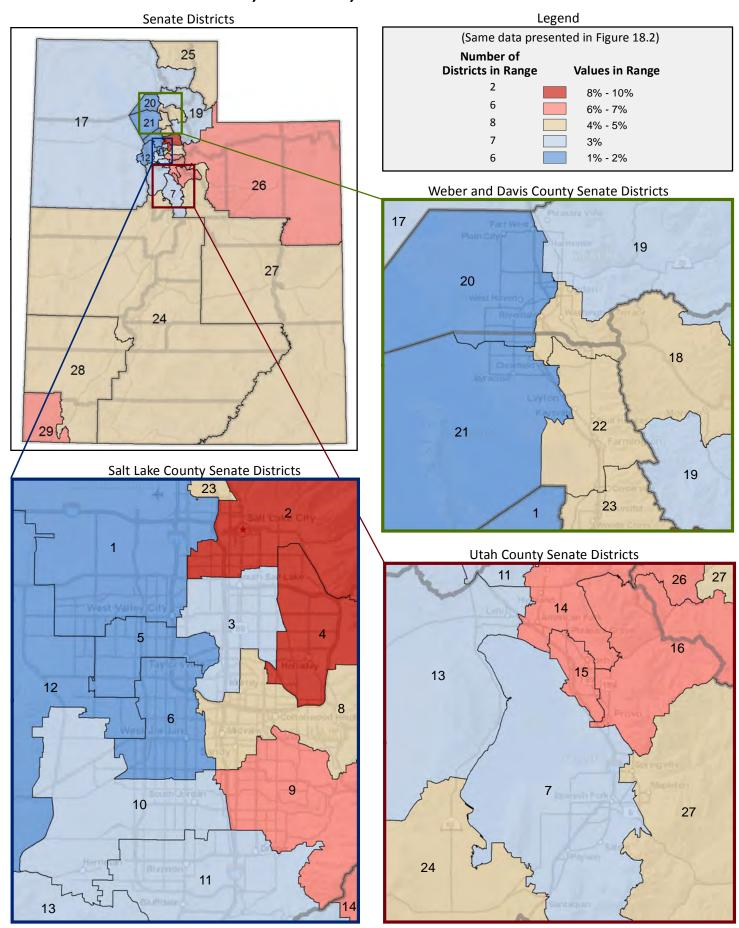
(Third category in Figure 18.1; same data presented in Figure 18.3; additional data in Table 18 of the appendix)



<sup>\*</sup> Household income is categorized into the eight types shown in Figure 18.1. Aggregate household income for each income type is the sum of all income from that income type for all households in the legislative district.

### Figure 18.3 - SOURCES OF HOUSEHOLD INCOME

# Percentage of Aggregate Household Income from Interest, Dividends, or Net Rental Income



Page 47

Figure 19.1 - HOUSEHOLD INCOME

### Percentage of Households, by Household Income

(Categories are mutually exclusive and sum to 100%)

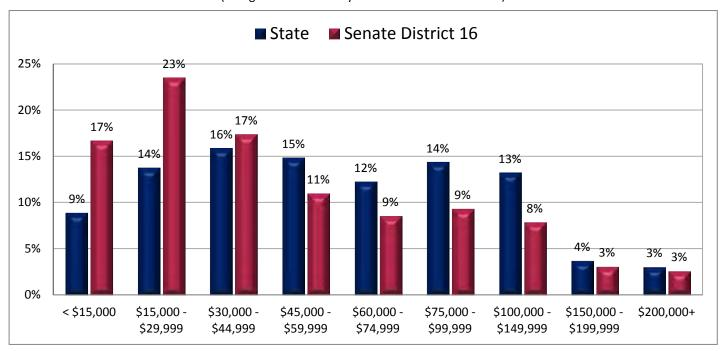
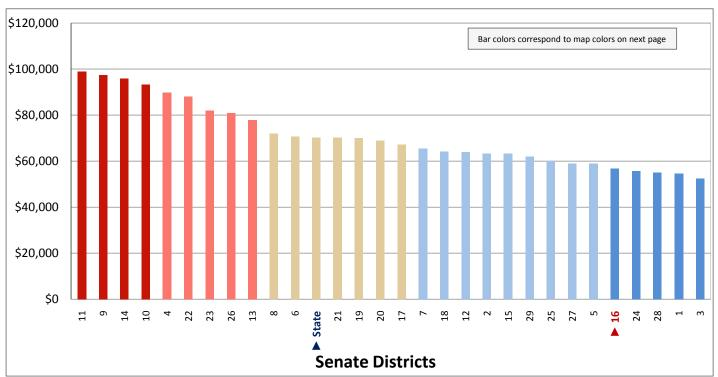


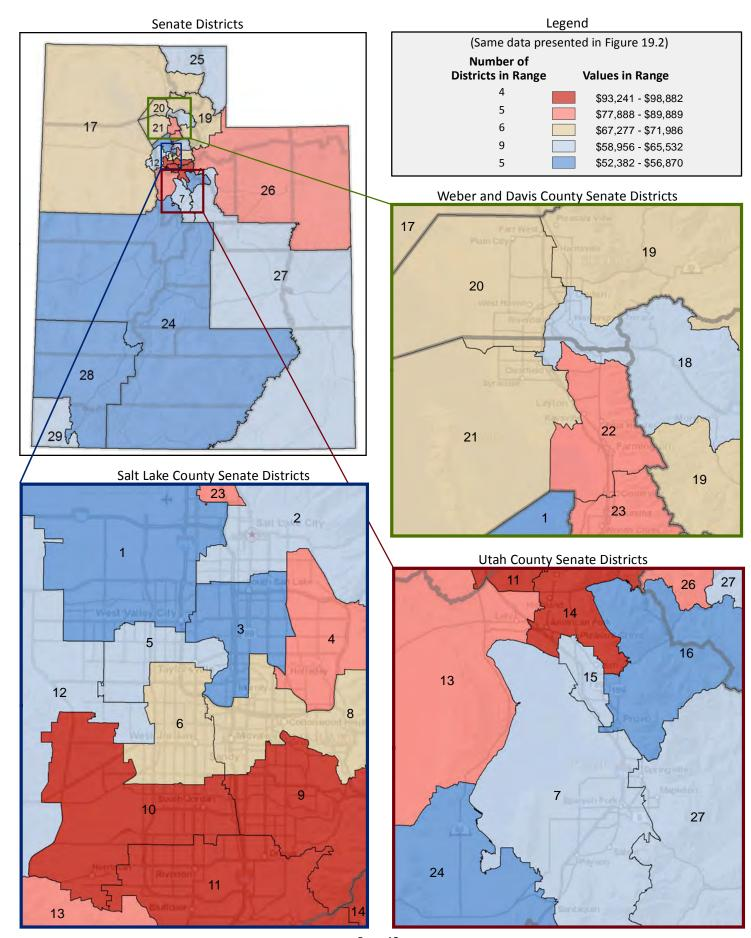
Figure 19.2 - HOUSEHOLD INCOME

### **Average Household Income**

(This data is not included in Figure 19.1; same data presented in Figure 19.3; additional data in Table 19 of the appendix)



### **Average Household Income**



Page 49

Figure 20.1 - POVERTY

### Percentage of Households in Poverty, by Household Type\*

(Categories are mutually exclusive and sum to 100%)

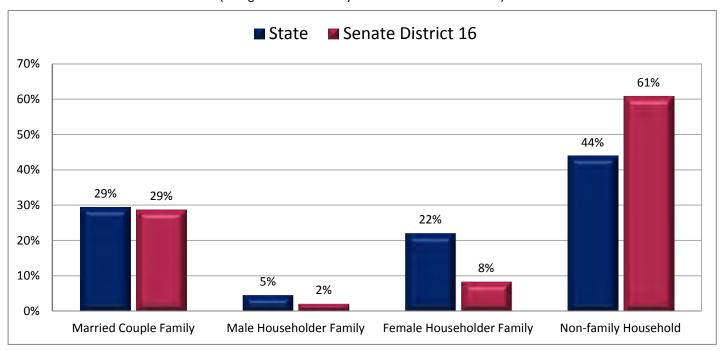
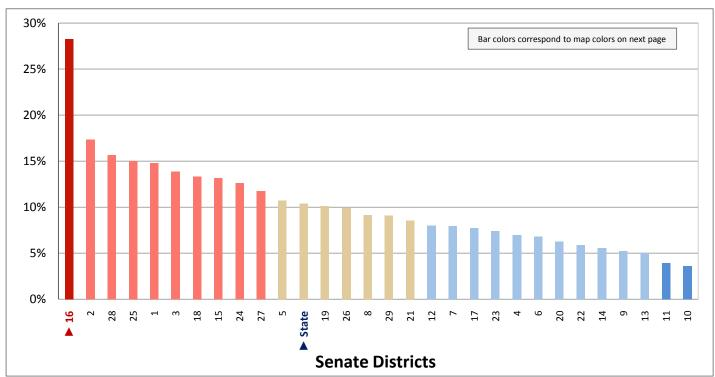


Figure 20.2 - POVERTY

Percentage of Total Households in Poverty

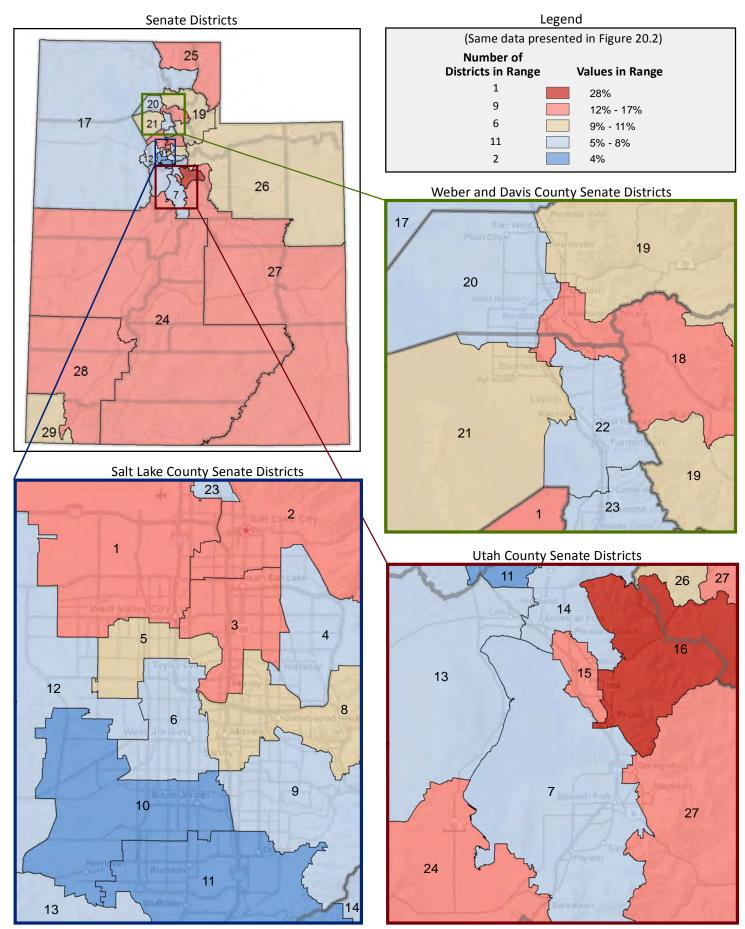
(This data is not included in Figure 20.1; same data presented in Figure 20.3; additional data in Table 20 of the appendix)



<sup>\*</sup> For a family household, a household is classified as in poverty when the total income of the householder's family is below a poverty threshold. For nonfamily households, the householder's own income is compared with the appropriate threshold. The poverty threshold varies based on family size, number of children, and, for one- and two-person households, age of the householder.

### Figure 20.3 - POVERTY

## **Percentage of Total Households in Poverty**



Page 51

Figure 21.1 - FOOD STAMPS BY POVERTY STATUS

### Percentage of Households, by Poverty and Receipt of Food Stamps\*

(Categories are mutually exclusive and sum to 100%)

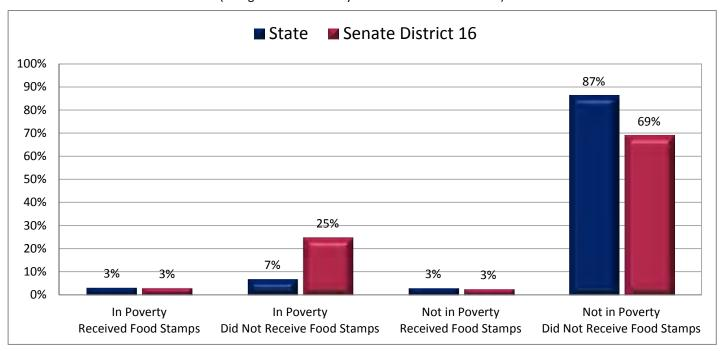
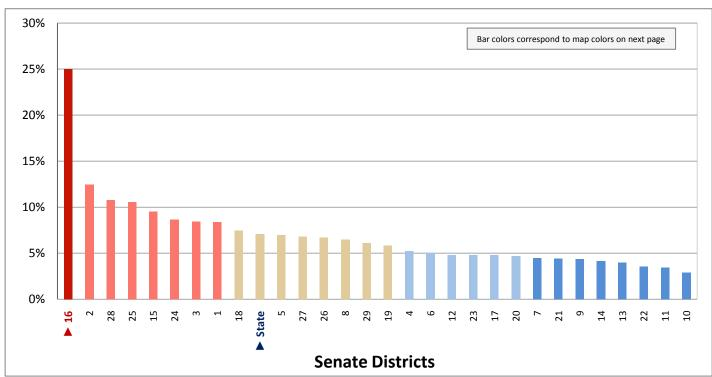


Figure 21.2 - FOOD STAMPS BY POVERTY STATUS

### Percentage of Households in Poverty That Do Not Receive Food Stamps

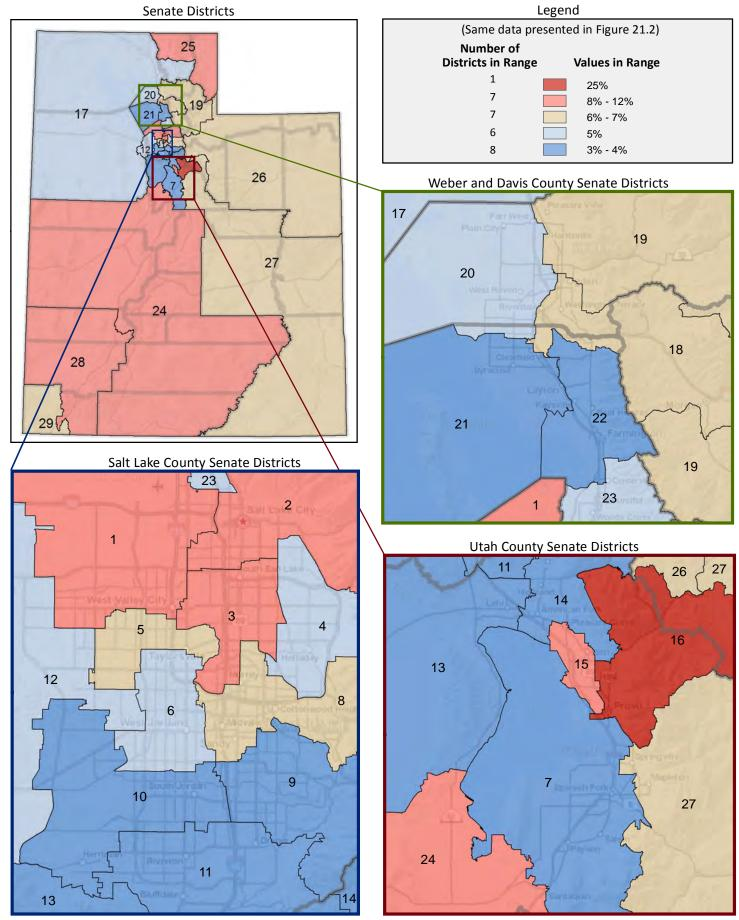
(Second category in Figure 21.1; same data presented in Figure 21.3; additional data in Table 21 of the appendix)



<sup>\*</sup>Eligibility for the federal food stamp program now known as SNAP (Supplemental Nutrition Assistance Program) is both income and asset based. A household's gross income must be less than 130% of poverty and the household's net income must be less than 100% of poverty. In addition, the household must have less than \$2,000 in assets. For households with elderly or disabled members, the asset limit is \$3,250.

Figure 21.3 - FOOD STAMPS BY POVERTY STATUS

## Percentage of Households in Poverty That Do Not Receive Food Stamps



Page 53

Figure 22.1 - FOOD STAMPS AND CASH PUBLIC ASSISTANCE

## Percentage of Households Receiving, or Not Receiving, Food Stamps or Cash Public Assistance\*

(Categories are mutually exclusive and sum to 100%)

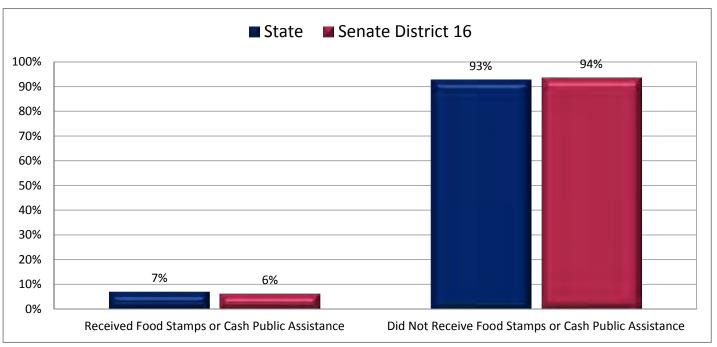
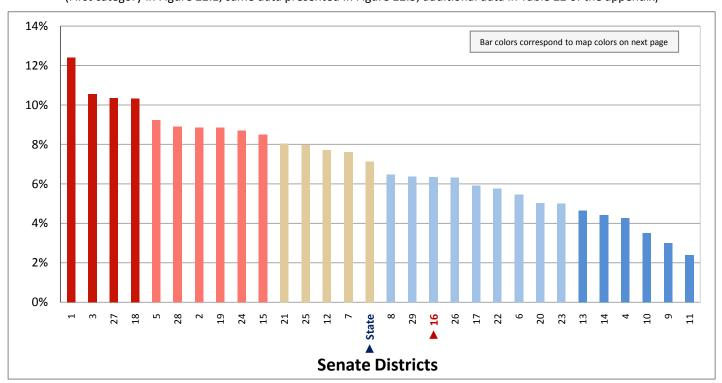


Figure 22.2 - FOOD STAMPS AND CASH PUBLIC ASSISTANCE

Percentage of Households Receiving Food Stamps or Cash Public Assistance

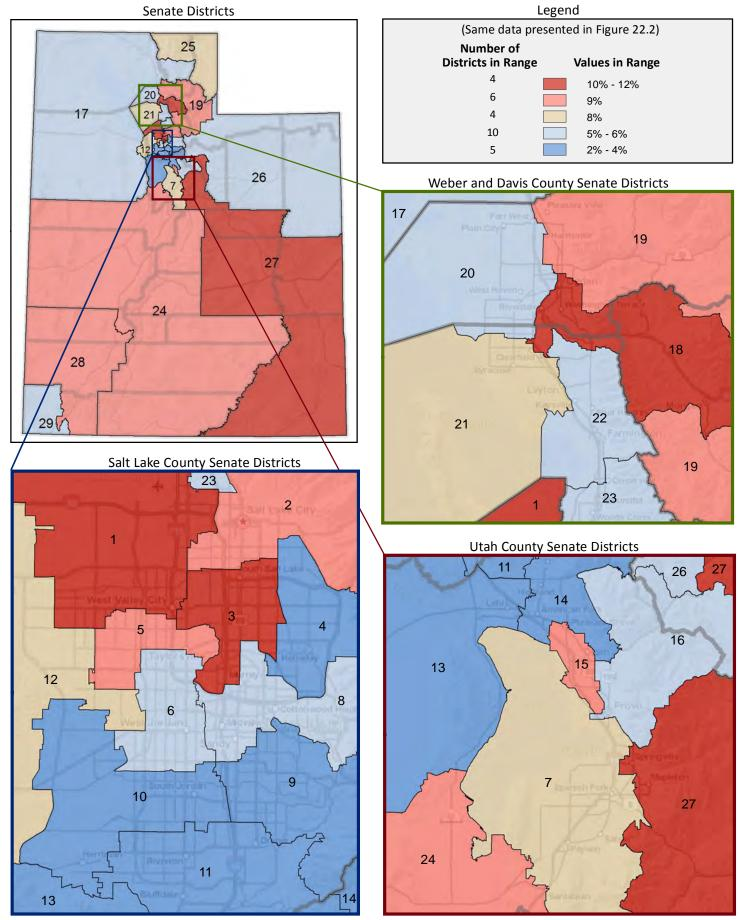
(First category in Figure 22.1; same data presented in Figure 22.3; additional data in Table 22 of the appendix)



<sup>\*</sup> Cash public assistance includes general assistance and Temporary Assistance to Needy Families (TANF). Separate payments received for hospital or other medical care (vendor payments) are excluded. Also excluded is Supplemental Security Income (SSI) and noncash benefits such as Food Stamps.

Figure 22.3 - FOOD STAMPS AND CASH PUBLIC ASSISTANCE

### Percentage of Households Receiving Food Stamps or Cash Public Assistance



Page 55

Figure 23.1 - HOUSING

### Percentage of Housing Units, by Type of Structure\*

(Categories are mutually exclusive and sum to 100%)

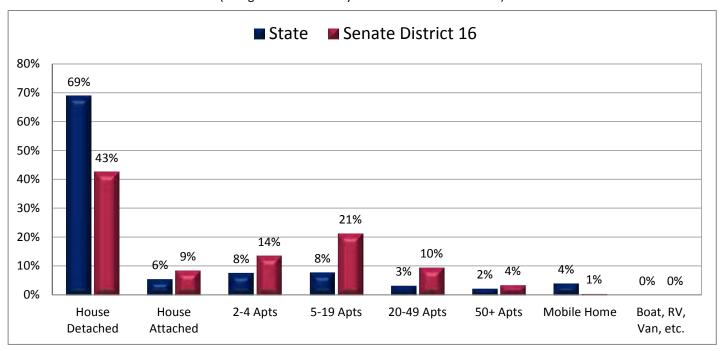
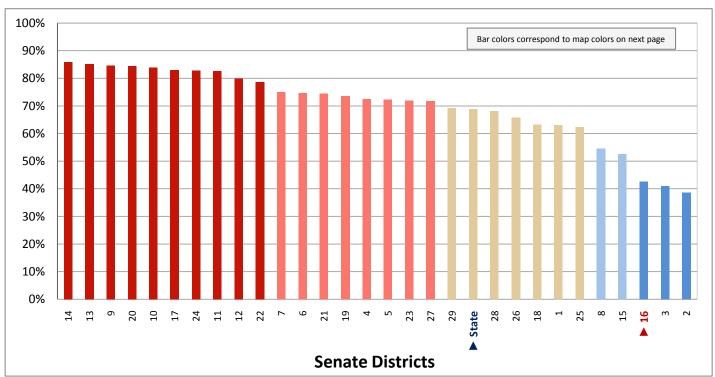


Figure 23.2 - HOUSING

### Percentage of Housing Units That are a Detached House

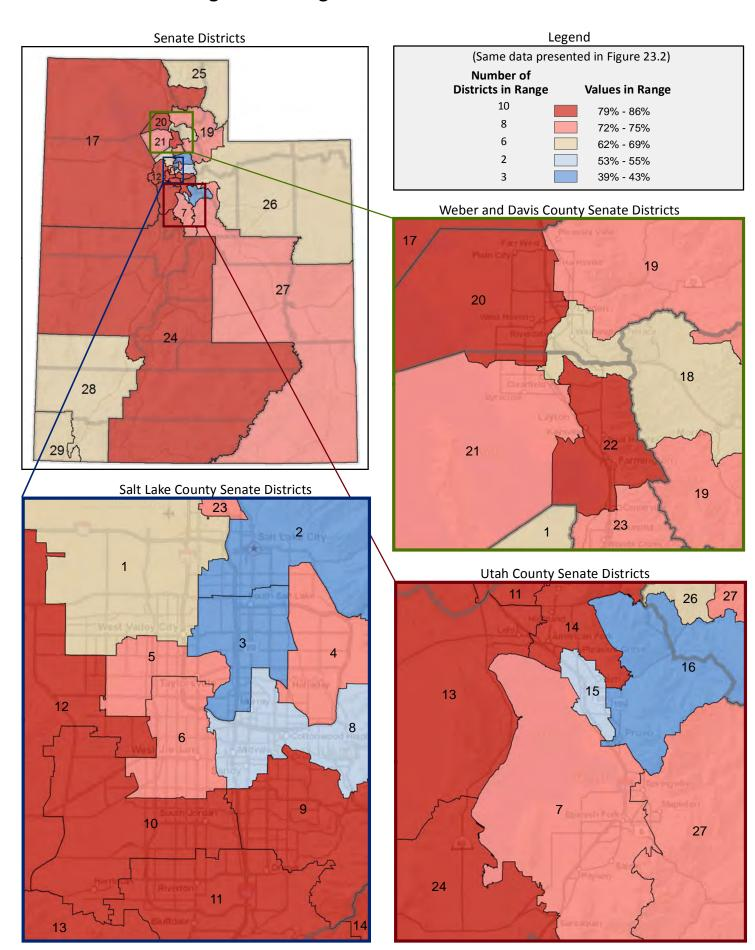
(First category in Figure 23.1; same data presented in Figure 23.3; additional data in Table 23 of the appendix)



<sup>\*</sup> A house detached is a 1-unit structure detached from any other house, that is, with open space on all four sides. A house attached is a 1-unit structure that has one or more walls extending from ground to roof separating it from adjoining structures. A house attached includes a duplex, twin home, or townhouse. An apartment is a unit in a structure containing two or more units that are not a house attached.

### Figure 23.3 - HOUSING

## Percentage of Housing Units That are a Detached House



Page 57

Figure 24.1 - HOME OWNERSHIP

### Percentage of Occupied Housing Units, by Owned or Rented

(Categories are mutually exclusive and sum to 100%)

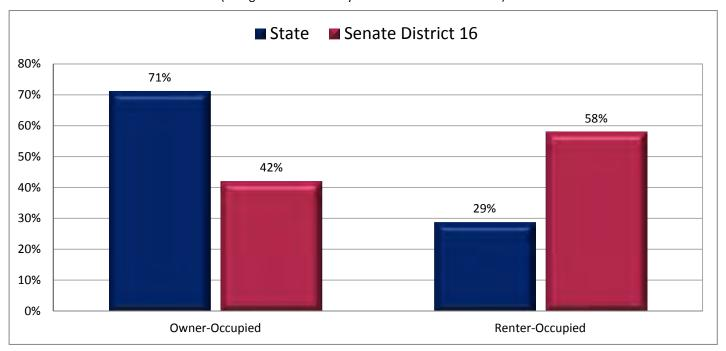
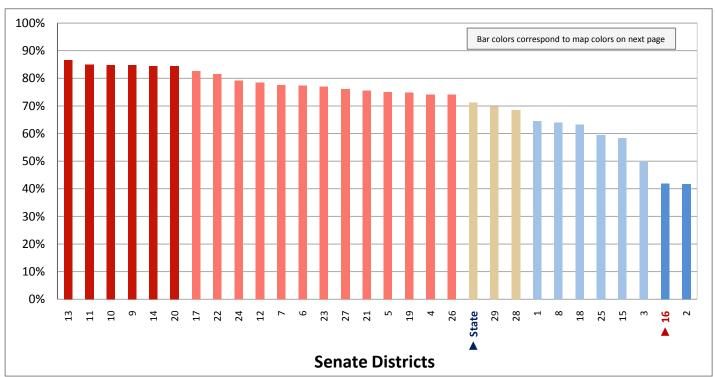


Figure 24.2 - HOME OWNERSHIP

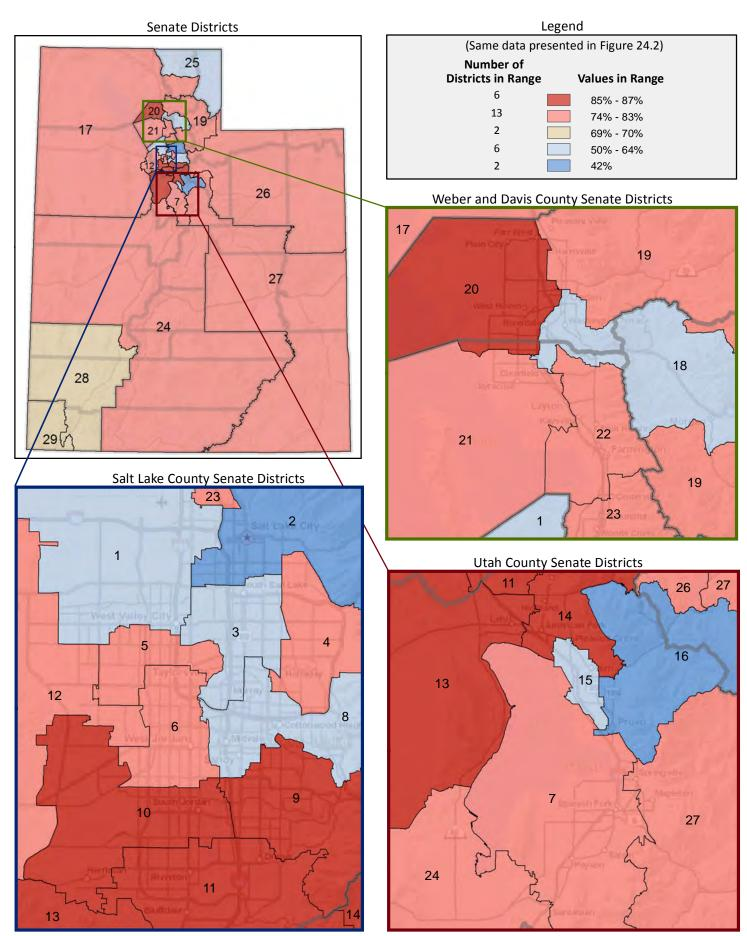
### Percentage of Occupied Housing Units Owned by Occupant

(First category in Figure 24.1; same data presented in Figure 24.3; additional data in Table 24 of the appendix)



### Figure 24.3 - HOME OWNERSHIP

## Percentage of Occupied Housing Units Owned by Occupant



Page 59

Figure 25.1 - MORTGAGE STATUS

### Percentage of Owner-Occupied Housing Units, by Mortgage Status

(Categories are mutually exclusive and sum to 100%)

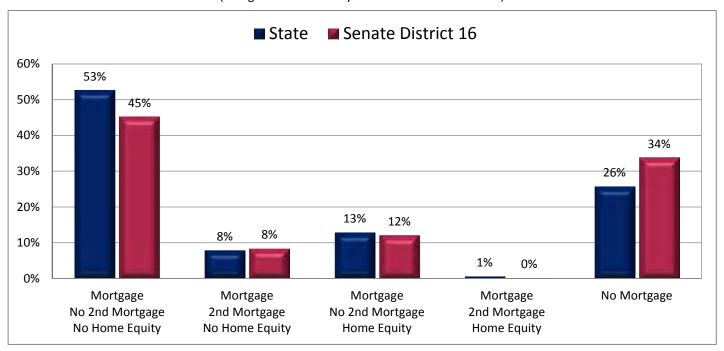
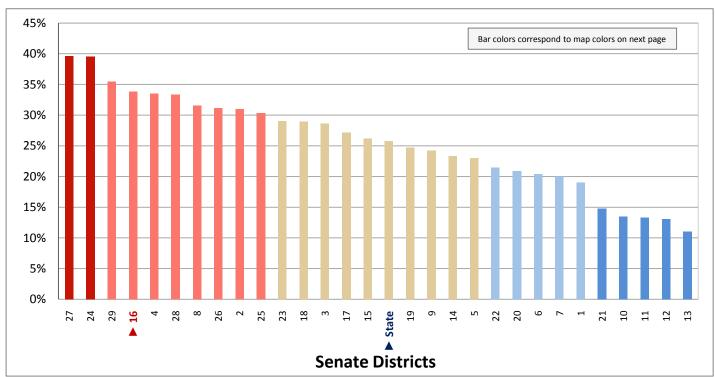


Figure 25.2 - MORTGAGE STATUS

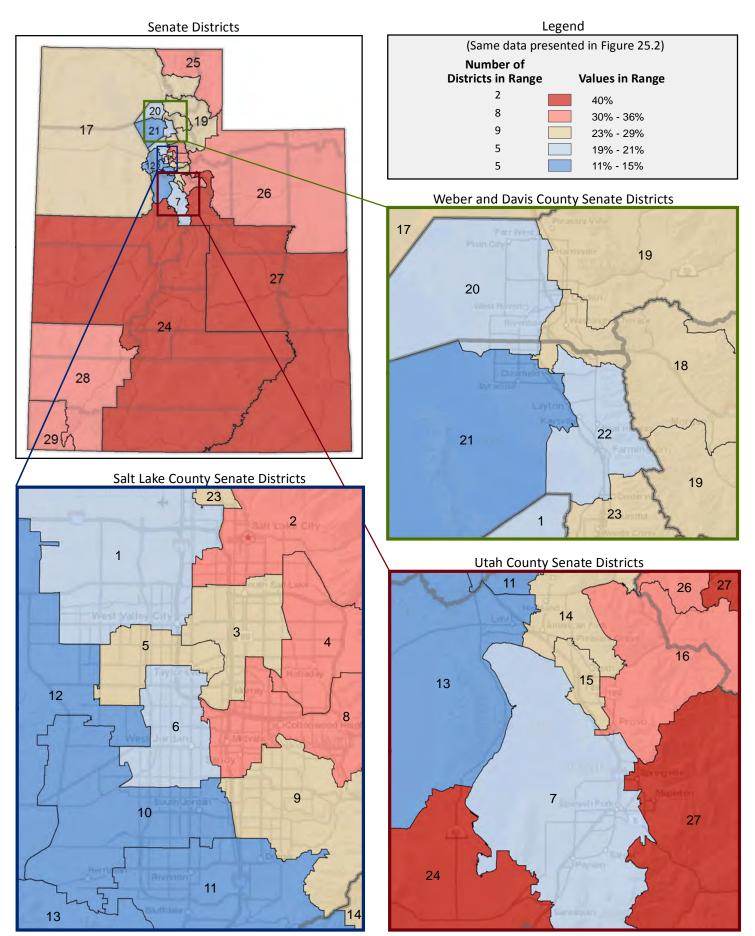
### Percentage of Owner-Occupied Housing Units without a Mortgage

(Last category in Figure 25.1; same data presented in Figure 25.3; additional data in Table 25 of the appendix)



### Figure 25.3 - MORTGAGE STATUS

## Percentage of Owner-Occupied Housing Units without a Mortgage



Page 61

Figure 26.1 - YEAR MOVED INTO UNIT

### Percentage of Population, by Occupant Type and Length of Occupancy

(Categories are mutually exclusive and sum to 100%)

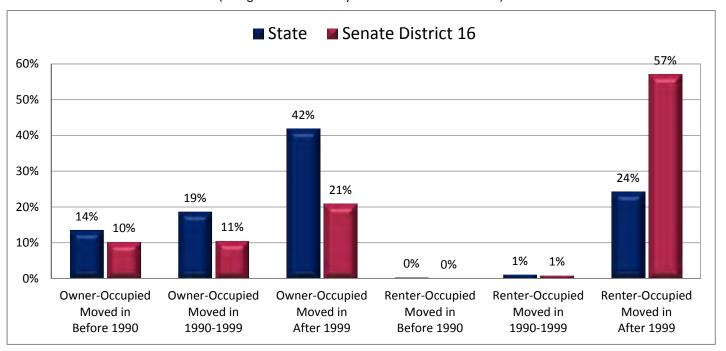
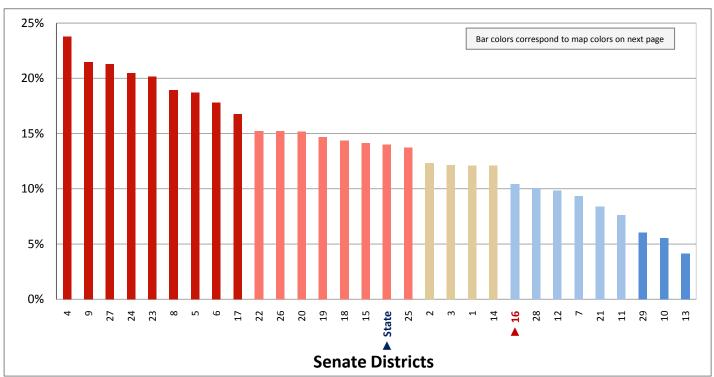


Figure 26.2 - YEAR MOVED INTO UNIT

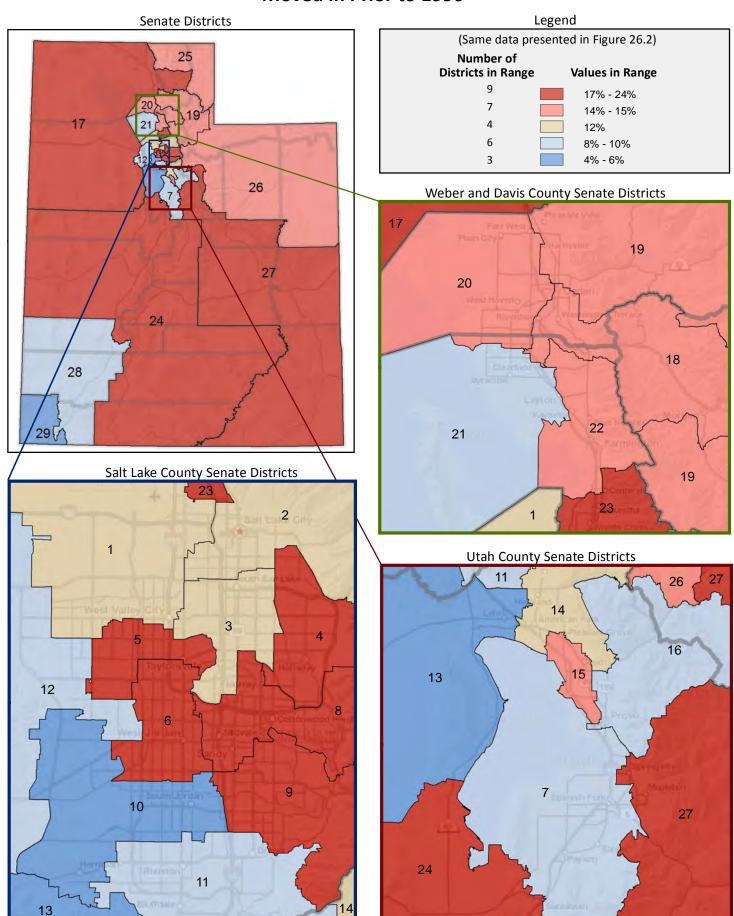
## Percentage of Population in Occupied Housing Units Who Moved in Prior to 1990

(Sum of first and fourth categories in Figure 26.1; same data presented in Figure 26.3; additional data in Table 26 of appendix)



### Figure 26.3 - YEAR MOVED INTO UNIT

# Percentage of Population in Occupied Housing Units Who Moved in Prior to 1990



Page 63

Figure 27.1 - MOVED IN PAST YEAR

### Percentage of Population Age 1+, by Moved in the Past Year

(Categories are mutually exclusive and sum to 100%)

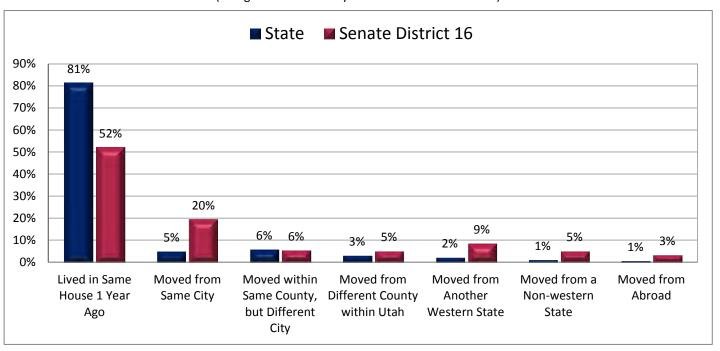
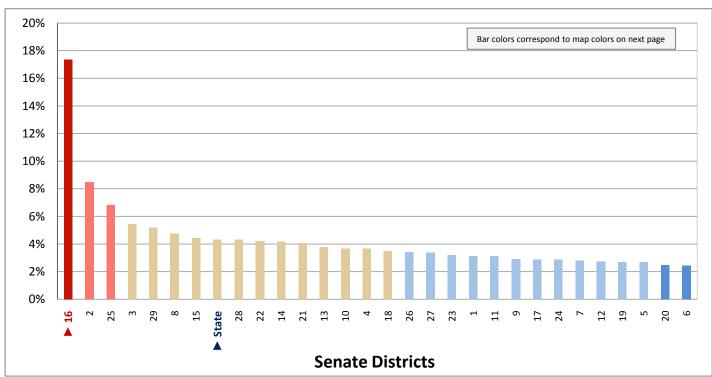


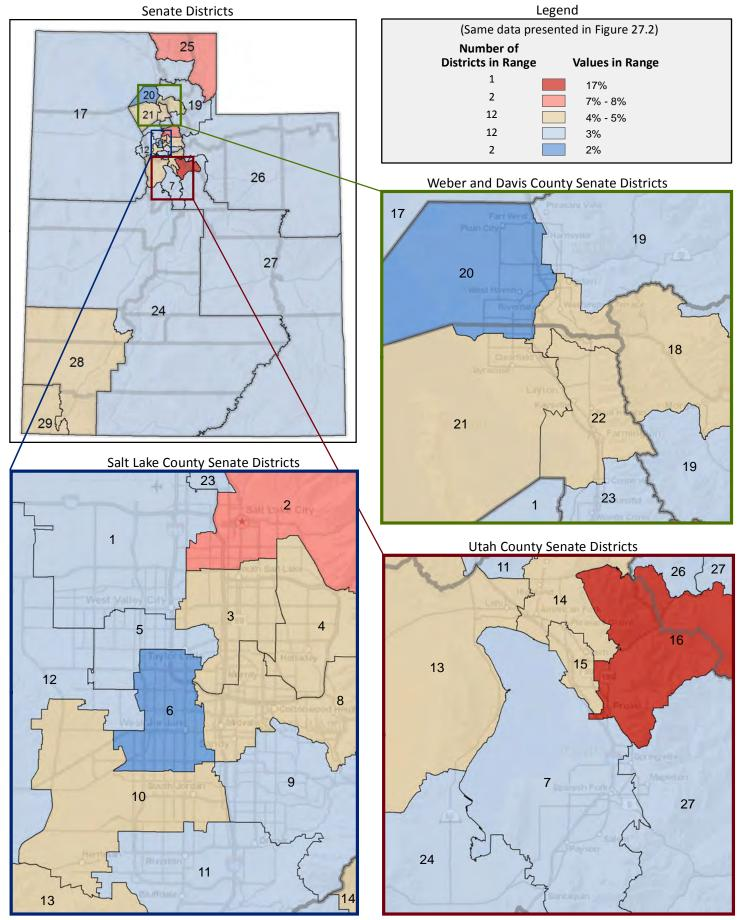
Figure 27.2 - MOVED IN PAST YEAR

### Percentage of Population Age 1+ Who Moved to Utah in the Past Year

(Sum of last three categories in Figure 27.1; same data presented in Figure 27.3; additional data in Table 27 of the appendix)



## Percentage of Population Age 1+ Who Moved to Utah in the Past Year



Page 65

Figure 28.1 - VACANCY RATES

### Percentage of Housing Units, by Vacancy\*

(Categories are mutually exclusive and sum to 100%)

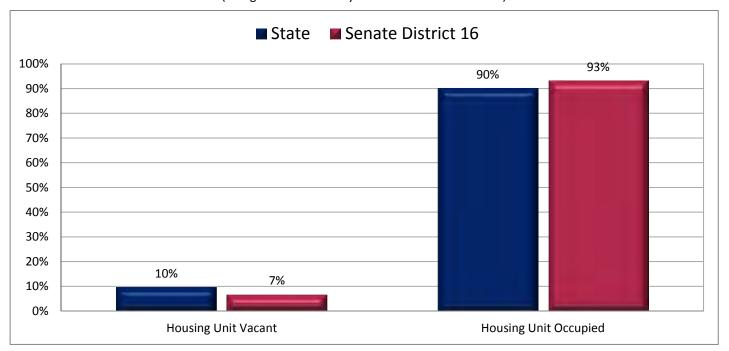
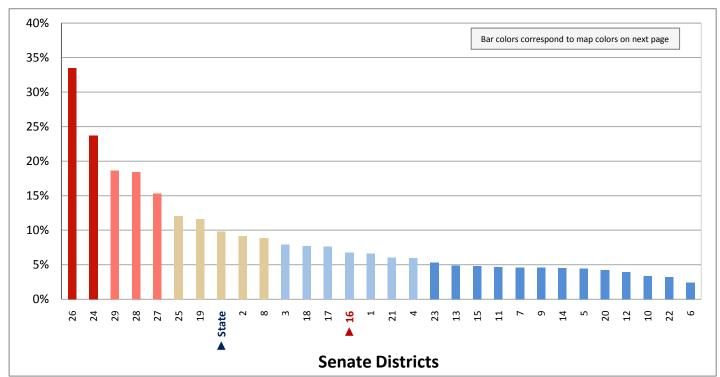


Figure 28.2 - VACANCY RATES

### **Percentage of Housing Units That are Vacant**

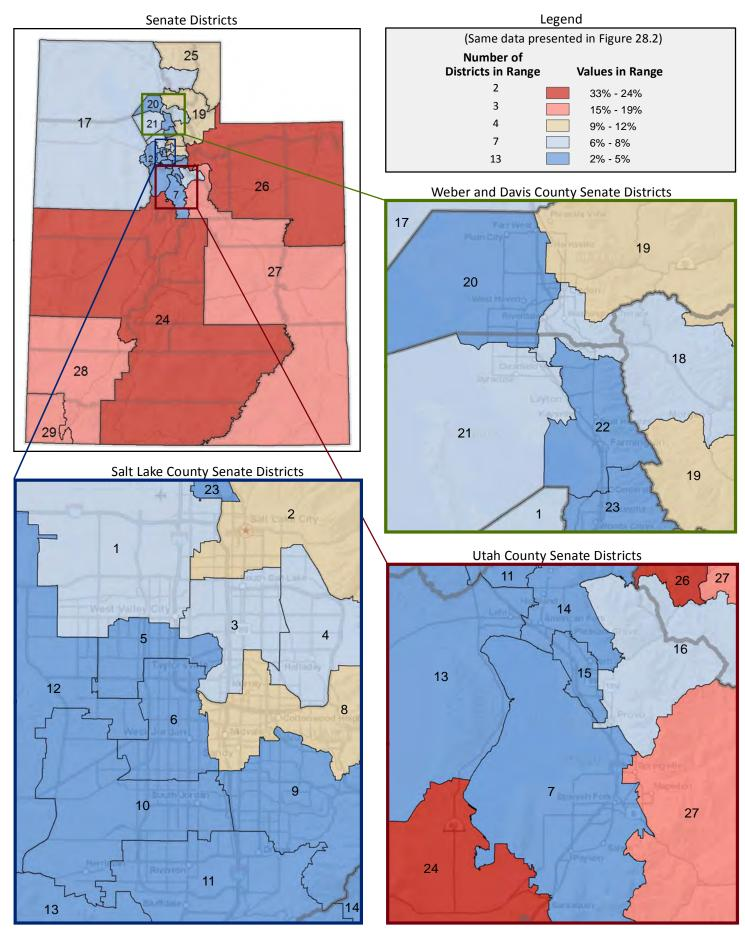
(First category in Figure 28.1; same data presented in Figure 28.3; additional data in Table 28 of the appendix)



<sup>\*</sup> Housing units used or intended for use only in certain seasons or for weekends or other occasional use are considered vacant. Seasonal units include those used for summer or winter sports or recreation, e.g., second homes and cabins.

### Figure 28.3 - VACANCY RATES

## **Percentage of Housing Units That are Vacant**



Page 67

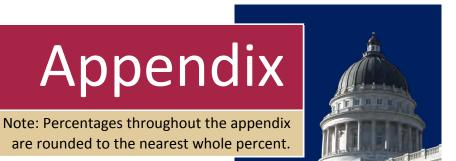


Table 1 – AGE

|       | Percentage of Population, by Age |         |            |         |          |                         |          |         |             |         |           |         |
|-------|----------------------------------|---------|------------|---------|----------|-------------------------|----------|---------|-------------|---------|-----------|---------|
| ¥     | (see Figures 1.1 to 1.6)         |         |            |         |          |                         |          |         |             |         |           |         |
| Rank  | 0-4                              | Years   | 5-17 Years |         |          | 18-24 Years 25-44 Years |          |         | 45-64 Years |         | 65+ Years |         |
|       | District                         | Percent | District   | Percent | District | Percent                 | District | Percent | District    | Percent | District  | Percent |
| 1     | 13                               | 16%     | 14         | 30%     | 16       | 42%                     | 2        | 35%     | 9           | 27%     | 29        | 18%     |
| 2     | 7                                | 13%     | 13         | 29%     | 25       | 20%                     | 3        | 34%     | 4           | 24%     | 4         | 15%     |
| 3     | 10                               | 12%     | 10         | 27%     | 15       | 17%                     | 13       | 34%     | 8           | 24%     | 24        | 13%     |
| 4     | 12                               | 11%     | 7          | 26%     | 2        | 15%                     | 12       | 32%     | 19          | 23%     | 8         | 12%     |
| 5     | 21                               | 11%     | 11         | 26%     | 28       | 13%                     | 11       | 32%     | 26          | 23%     | 23        | 12%     |
| 6     | 1                                | 11%     | 17         | 26%     | 3        | 13%                     | 1        | 31%     | 6           | 23%     | 28        | 12%     |
| 7     | 15                               | 10%     | 21         | 25%     | 18       | 13%                     | 21       | 31%     | 27          | 23%     | 27        | 11%     |
| 8     | 17                               | 10%     | 12         | 25%     | 6        | 11%                     | 10       | 31%     | 24          | 22%     | 18        | 11%     |
| 9     | 20                               | 10%     | 22         | 24%     | 1        | 11%                     | 5        | 30%     | 22          | 22%     | 2         | 10%     |
| 10    | 14                               | 10%     | 20         | 23%     | 8        | 11%                     | 8        | 29%     | 23          | 21%     | 3         | 10%     |
| 11    | 11                               | 10%     | 27         | 23%     | 5        | 11%                     | 7        | 29%     | 3           | 21%     | 19        | 10%     |
| 12    | 22                               | 10%     | 24         | 23%     | 21       | 11%                     | 15       | 29%     | 2           | 21%     | 9         | 10%     |
| 13    | 25                               | 10%     | 28         | 23%     | 24       | 11%                     | 20       | 29%     | 17          | 21%     | 17        | 9%      |
| 14    | 28                               | 10%     | 1          | 23%     | 29       | 11%                     | 6        | 29%     | 20          | 20%     | 5         | 9%      |
| 15    | 26                               | 9%      | 26         | 22%     | 23       | 10%                     | 19       | 28%     | 29          | 20%     | 26        | 9%      |
| 16    | 5                                | 9%      | 6          | 22%     | 7        | 10%                     | 4        | 28%     | 5           | 20%     | 15        | 8%      |
| 17    | 18                               | 9%      | 9          | 22%     | 22       | 10%                     | 18       | 27%     | 18          | 20%     | 20        | 8%      |
| 18    | 29                               | 9%      | 23         | 22%     | 12       | 10%                     | 26       | 27%     | 11          | 19%     | 22        | 8%      |
| 19    | 27                               | 9%      | 5          | 21%     | 27       | 10%                     | 23       | 27%     | 28          | 19%     | 25        | 8%      |
| 20    | 19                               | 9%      | 19         | 21%     | 10       | 10%                     | 17       | 26%     | 14          | 19%     | 14        | 7%      |
| 21    | 6                                | 9%      | 18         | 20%     | 4        | 9%                      | 22       | 26%     | 1           | 18%     | 6         | 6%      |
| 22    | 23                               | 9%      | 25         | 20%     | 9        | 9%                      | 25       | 26%     | 10          | 17%     | 16        | 6%      |
| 23    | 24                               | 8%      | 15         | 20%     | 26       | 9%                      | 9        | 25%     | 21          | 17%     | 7         | 6%      |
| 24    | 3                                | 8%      | 29         | 19%     | 19       | 9%                      | 14       | 25%     | 12          | 17%     | 1         | 6%      |
| 25    | 8                                | 8%      | 4          | 18%     | 20       | 9%                      | 27       | 24%     | 25          | 17%     | 11        | 5%      |
| 26    | 16                               | 7%      | 8          | 16%     | 14       | 9%                      | 28       | 24%     | 7           | 15%     | 21        | 5%      |
| 27    | 9                                | 7%      | 3          | 15%     | 11       | 8%                      | 29       | 23%     | 15          | 15%     | 12        | 5%      |
| 28    | 2                                | 7%      | 16         | 12%     | 17       | 8%                      | 24       | 23%     | 13          | 11%     | 10        | 4%      |
| 29    | 4                                | 7%      | 2          | 12%     | 13       | 7%                      | 16       | 21%     | 16          | 11%     | 13        | 3%      |
| State |                                  | 10%     |            | 22%     |          | 12%                     |          | 28%     |             | 20%     |           | 9%      |

Red line indicates state average.

Table 2 - RACE

|       | Percentage of Population, by Race |         |          |         |          |                 |          |         |          |                                 |          |                   |          |                   |  |
|-------|-----------------------------------|---------|----------|---------|----------|-----------------|----------|---------|----------|---------------------------------|----------|-------------------|----------|-------------------|--|
| Rank  | (see Figures 2.1 to 2.3)          |         |          |         |          |                 |          |         |          |                                 |          |                   |          |                   |  |
| Ra    | WI                                | hite    | Black A  |         | America  | American Indian |          | Asian   |          | Hawaiian or<br>Pacific Islander |          | Other Single Race |          | Two or more races |  |
|       | District                          | Percent | District | Percent | District | Percent         | District | Percent | District | Percent                         | District | Percent           | District | Percent           |  |
| 1     | 14                                | 95%     | 2        | 3%      | 27       | 9%              | 2        | 5%      | 1        | 4%                              | 1        | 8%                | 1        | 3%                |  |
| 2     | 24                                | 95%     | 1        | 3%      | 26       | 3%              | 1        | 5%      | 5        | 4%                              | 2        | 8%                | 12       | 3%                |  |
| 3     | 28                                | 94%     | 3        | 2%      | 28       | 2%              | 3        | 4%      | 6        | 2%                              | 3        | 7%                | 5        | 3%                |  |
| 4     | 13                                | 94%     | 21       | 2%      | 24       | 1%              | 9        | 3%      | 12       | 2%                              | 5        | 7%                | 15       | 3%                |  |
| 5     | 17                                | 94%     | 18       | 2%      | 1        | 1%              | 5        | 3%      | 10       | 2%                              | 7        | 6%                | 16       | 3%                |  |
| 6     | 22                                | 93%     | 6        | 1%      | 3        | 1%              | 8        | 3%      | 2        | 1%                              | 19       | 6%                | 21       | 3%                |  |
| 7     | 9                                 | 93%     | 19       | 1%      | 2        | 1%              | 4        | 3%      | 3        | 1%                              | 18       | 5%                | 20       | 2%                |  |
| 8     | 10                                | 93%     | 5        | 1%      | 12       | 1%              | 6        | 3%      | 16       | 1%                              | 15       | 4%                | 25       | 2%                |  |
| 9     | 11                                | 93%     | 20       | 1%      | 5        | 1%              | 16       | 3%      | 23       | 1%                              | 29       | 4%                | 3        | 2%                |  |
| 10    | 4                                 | 92%     | 8        | 1%      | 29       | 1%              | 21       | 2%      | 15       | 1%                              | 16       | 4%                | 11       | 2%                |  |
| 11    | 23                                | 92%     | 22       | 1%      | 15       | 1%              | 25       | 2%      | 29       | 1%                              | 12       | 4%                | 7        | 2%                |  |
| 12    | 25                                | 92%     | 12       | 1%      | 18       | 1%              | 12       | 2%      | 4        | 1%                              | 23       | 3%                | 22       | 2%                |  |
| 13    | 20                                | 91%     | 11       | 1%      | 7        | 1%              | 10       | 2%      | 11       | 1%                              | 6        | 3%                | 14       | 2%                |  |
| 14    | 26                                | 91%     | 4        | 1%      | 25       | 1%              | 11       | 2%      | 13       | 1%                              | 27       | 3%                | 19       | 2%                |  |
| 15    | 29                                | 91%     | 23       | 1%      | 16       | 1%              | 15       | 2%      | 28       | 1%                              | 20       | 3%                | 2        | 2%                |  |
| 16    | 8                                 | 90%     | 16       | 1%      | 8        | 1%              | 20       | 2%      | 26       | 1%                              | 8        | 3%                | 8        | 2%                |  |
| 17    | 21                                | 89%     | 15       | 1%      | 4        | 1%              | 23       | 2%      | 7        | 1%                              | 17       | 3%                | 18       | 2%                |  |
| 18    | 18                                | 89%     | 25       | 1%      | 21       | 1%              | 19       | 1%      | 21       | 1%                              | 21       | 3%                | 10       | 2%                |  |
| 19    | 15                                | 89%     | 29       | 1%      | 11       | 1%              | 26       | 1%      | 14       | 1%                              | 25       | 2%                | 13       | 2%                |  |
| 20    | 19                                | 89%     | 13       | 1%      | 6        | 1%              | 22       | 1%      | 22       | 0%                              | 26       | 2%                | 6        | 2%                |  |
| 21    | 7                                 | 89%     | 24       | 1%      | 22       | 1%              | 18       | 1%      | 8        | 0%                              | 24       | 2%                | 17       | 2%                |  |
| 22    | 6                                 | 88%     | 14       | 0%      | 23       | 1%              | 29       | 1%      | 24       | 0%                              | 13       | 2%                | 29       | 2%                |  |
| 23    | 16                                | 88%     | 9        | 0%      | 19       | 1%              | 7        | 1%      | 9        | 0%                              | 22       | 1%                | 27       | 2%                |  |
| 24    | 12                                | 88%     | 10       | 0%      | 17       | 0%              | 13       | 1%      | 18       | 0%                              | 4        | 1%                | 26       | 2%                |  |
| 25    | 27                                | 85%     | 17       | 0%      | 20       | 0%              | 14       | 1%      | 27       | 0%                              | 9        | 1%                | 9        | 2%                |  |
| 26    | 3                                 | 82%     | 7        | 0%      | 10       | 0%              | 17       | 1%      | 20       | 0%                              | 28       | 1%                | 4        | 1%                |  |
| 27    | 5                                 | 81%     | 27       | 0%      | 9        | 0%              | 27       | 0%      | 19       | 0%                              | 10       | 1%                | 28       | 1%                |  |
| 28    | 2                                 | 79%     | 26       | 0%      | 13       | 0%              | 24       | 0%      | 17       | 0%                              | 11       | 1%                | 23       | 1%                |  |
| 29    | 1                                 | 76%     | 28       | 0%      | 14       | 0%              | 28       | 0%      | 25       | 0%                              | 14       | 1%                | 24       | 1%                |  |
| State |                                   | 89%     |          | 1%      |          | 1%              |          | 2%      |          | 1%                              |          | 3%                |          | 2%                |  |
|       |                                   | 6976    |          | 1/0     |          | 1/0             |          | 2/0     |          | 1/0                             |          | 3/0               |          | Z/0               |  |

Red line indicates state average.

**Table 3 – HISPANIC OR LATINO** 

| ~       | Percentage of Population, by Hispanic or Latino                      |                      |          |         |  |  |  |  |  |  |
|---------|--|----------------------|----------|---------|--|--|--|--|--|--|
| Rank    | (see Figures 3.1 to 3.3)  Hispanic or Latino  Not Hispanic or Latino |                      |          |         |  |  |  |  |  |  |
| <u></u> | District   | or Latino<br>Percent | District | Percent |  |  |  |  |  |  |
| 1       | 1  | 40%                  | 4        | 96%     |  |  |  |  |  |  |
| 2       | 5  | 27%                  | 9        | 95%     |  |  |  |  |  |  |
| 3       | 3  | 20%                  | 14       | 95%     |  |  |  |  |  |  |
| 4       | 12   | 18%                  | 13       | 94%     |  |  |  |  |  |  |
| 5       | 18   | 18%                  | 22       | 94%     |  |  |  |  |  |  |
| 6       | 19   | 16%                  | 11       | 93%     |  |  |  |  |  |  |
| 7       | 2  | 16%                  | 24       | 93%     |  |  |  |  |  |  |
| 8       | 6  | 16%                  | 28       | 93%     |  |  |  |  |  |  |
| 9       | 15   | 15%                  | 27       | 92%     |  |  |  |  |  |  |
| 10      | 7  | 14%                  | 10       | 91%     |  |  |  |  |  |  |
| 11      | 8  | 13%                  | 26       | 91%     |  |  |  |  |  |  |
| 12      | 16   | 11%                  | 25       | 91%     |  |  |  |  |  |  |
| 13      | 21   | 11%                  | 17       | 91%     |  |  |  |  |  |  |
| 14      | 20   | 10%                  | 23       | 90%     |  |  |  |  |  |  |
| 15      | 29   | 10%                  | 29       | 90%     |  |  |  |  |  |  |
| 16      | 23   | 10%                  | 20       | 90%     |  |  |  |  |  |  |
| 17      | 17   | 9%                   | 21       | 89%     |  |  |  |  |  |  |
| 18      | 25   | 9%                   | 16       | 89%     |  |  |  |  |  |  |
| 19      | 26   | 9%                   | 8        | 87%     |  |  |  |  |  |  |
| 20      | 10   | 9%                   | 7        | 86%     |  |  |  |  |  |  |
| 21      | 27   | 8%                   | 15       | 85%     |  |  |  |  |  |  |
| 22      | 28   | 7%                   | 6        | 84%     |  |  |  |  |  |  |
| 23      | 24   | 7%                   | 2        | 84%     |  |  |  |  |  |  |
| 24      | 11   | 7%                   | 19       | 84%     |  |  |  |  |  |  |
| 25      | 22   | 6%                   | 18       | 82%     |  |  |  |  |  |  |
| 26      | 13   | 6%                   | 12       | 82%     |  |  |  |  |  |  |
| 27      | 14   | 5%                   | 3        | 80%     |  |  |  |  |  |  |
| 28      | 9  | 5%                   | 5        | 73%     |  |  |  |  |  |  |
| 29      | 4  | 4%                   | 1        | 60%     |  |  |  |  |  |  |
| State   |  | 12%                  |          | 88%     |  |  |  |  |  |  |

Red line indicates state average.

Table 4 – LANGUAGE SPOKEN AT HOME

| <b>.</b> |          | Percent | tage of F |         |          | s <b>+, by La</b><br>s 4.1 to 4.3 |          | Spoken a            | t Home   |         |
|----------|----------|---------|-----------|---------|----------|-----------------------------------|----------|---------------------|----------|---------|
| Rank     | Englis   | sh Only | Spa       | ınish   | Othe     | r Indo-<br>pean                   | Asian    | or Pacific<br>ander | Ot       | ther    |
|          | District | Percent | District  | Percent | District | Percent                           | District | Percent             | District | Percent |
| 1        | 28       | 94%     | 1         | 30%     | 2        | 4%                                | 1        | 7%                  | 27       | 7%      |
| 2        | 14       | 93%     | 5         | 20%     | 4        | 4%                                | 2        | 5%                  | 2        | 2%      |
| 3        | 13       | 93%     | 3         | 15%     | 8        | 3%                                | 5        | 5%                  | 3        | 1%      |
| 4        | 22       | 93%     | 2         | 14%     | 3        | 3%                                | 3        | 4%                  | 1        | 1%      |
| 5        | 20       | 92%     | 12        | 13%     | 9        | 3%                                | 6        | 4%                  | 6        | 1%      |
| 6        | 26       | 91%     | 7         | 13%     | 16       | 3%                                | 16       | 3%                  | 24       | 1%      |
| 7        | 24       | 91%     | 18        | 12%     | 1        | 3%                                | 12       | 3%                  | 26       | 1%      |
| 8        | 17       | 91%     | 15        | 12%     | 23       | 3%                                | 4        | 2%                  | 19       | 0%      |
| 9        | 9        | 91%     | 6         | 11%     | 25       | 3%                                | 21       | 2%                  | 4        | 0%      |
| 10       | 11       | 90%     | 19        | 10%     | 10       | 2%                                | 11       | 2%                  | 7        | 0%      |
| 11       | 4        | 90%     | 16        | 10%     | 11       | 2%                                | 8        | 2%                  | 23       | 0%      |
| 12       | 21       | 89%     | 25        | 9%      | 15       | 2%                                | 25       | 2%                  | 25       | 0%      |
| 13       | 29       | 89%     | 8         | 9%      | 22       | 2%                                | 10       | 2%                  | 5        | 0%      |
| 14       | 10       | 88%     | 29        | 9%      | 6        | 2%                                | 9        | 2%                  | 16       | 0%      |
| 15       | 19       | 87%     | 23        | 8%      | 19       | 2%                                | 15       | 2%                  | 15       | 0%      |
| 16       | 23       | 87%     | 21        | 7%      | 5        | 2%                                | 23       | 2%                  | 28       | 0%      |
| 17       | 18       | 86%     | 17        | 7%      | 14       | 1%                                | 7        | 1%                  | 8        | 0%      |
| 18       | 25       | 85%     | 10        | 7%      | 29       | 1%                                | 14       | 1%                  | 22       | 0%      |
| 19       | 27       | 85%     | 26        | 6%      | 7        | 1%                                | 13       | 1%                  | 12       | 0%      |
| 20       | 8        | 85%     | 24        | 6%      | 13       | 1%                                | 29       | 1%                  | 21       | 0%      |
| 21       | 7        | 84%     | 27        | 6%      | 12       | 1%                                | 22       | 1%                  | 9        | 0%      |
| 22       | 16       | 84%     | 20        | 6%      | 18       | 1%                                | 20       | 1%                  | 11       | 0%      |
| 23       | 15       | 84%     | 11        | 5%      | 27       | 1%                                | 19       | 1%                  | 29       | 0%      |
| 24       | 6        | 83%     | 13        | 5%      | 17       | 1%                                | 24       | 1%                  | 10       | 0%      |
| 25       | 12       | 83%     | 22        | 4%      | 21       | 1%                                | 28       | 1%                  | 18       | 0%      |
| 26       | 3        | 77%     | 28        | 4%      | 24       | 1%                                | 26       | 1%                  | 20       | 0%      |
| 27       | 2        | 75%     | 9         | 4%      | 28       | 1%                                | 18       | 1%                  | 14       | 0%      |
| 28       | 5        | 73%     | 14        | 4%      | 20       | 1%                                | 17       | 1%                  | 17       | 0%      |
| 29       | 1        | 59%     | 4         | 4%      | 26       | 1%                                | 27       | 0%                  | 13       | 0%      |
| State    |          | 86%     |           | 9%      |          | 2%                                |          | 2%                  |          | 1%      |

Table 5 – BIRTHPLACE AND CITIZENSHIP

|       |          | Percen  | tage of  |          |          | Birthplace                |          | tizenship | Status   |         |
|-------|----------|---------|----------|----------|----------|---------------------------|----------|-----------|----------|---------|
| Rank  |          |         | Porn in  | Another  |          | es 5.1 to 5.6<br>Isewhere |          | ralized   |          |         |
| 쫎     | Born i   | n Utah  |          | rn State |          | S. Citizen                |          | izen      | Not a    | Citizen |
|       | District | Percent | District | Percent  | District | Percent                   | District | Percent   | District | Percent |
| 1     | 24       | 72%     | 16       | 29%      | 2        | 19%                       | 1        | 7%        | 1        | 19%     |
| 2     | 17       | 70%     | 29       | 24%      | 16       | 17%                       | 5        | 5%        | 2        | 12%     |
| 3     | 20       | 70%     | 28       | 24%      | 4        | 16%                       | 2        | 5%        | 5        | 12%     |
| 4     | 10       | 69%     | 14       | 21%      | 26       | 15%                       | 3        | 5%        | 3        | 11%     |
| 5     | 13       | 68%     | 27       | 21%      | 21       | 15%                       | 8        | 4%        | 16       | 8%      |
| 6     | 7        | 68%     | 15       | 20%      | 29       | 15%                       | 9        | 3%        | 18       | 7%      |
| 7     | 6        | 67%     | 25       | 20%      | 22       | 14%                       | 6        | 3%        | 15       | 7%      |
| 8     | 23       | 67%     | 13       | 19%      | 8        | 14%                       | 4        | 3%        | 7        | 7%      |
| 9     | 27       | 66%     | 22       | 18%      | 18       | 14%                       | 12       | 3%        | 6        | 6%      |
| 10    | 14       | 66%     | 11       | 18%      | 19       | 14%                       | 10       | 3%        | 12       | 6%      |
| 11    | 11       | 66%     | 9        | 17%      | 9        | 13%                       | 23       | 3%        | 8        | 6%      |
| 12    | 12       | 66%     | 2        | 17%      | 3        | 13%                       | 15       | 3%        | 19       | 5%      |
| 13    | 22       | 64%     | 19       | 17%      | 20       | 12%                       | 7        | 3%        | 26       | 5%      |
| 14    | 25       | 63%     | 17       | 17%      | 11       | 12%                       | 21       | 3%        | 23       | 5%      |
| 15    | 9        | 63%     | 10       | 17%      | 28       | 12%                       | 29       | 2%        | 29       | 5%      |
| 16    | 21       | 63%     | 21       | 17%      | 15       | 11%                       | 25       | 2%        | 25       | 4%      |
| 17    | 26       | 63%     | 12       | 17%      | 27       | 10%                       | 11       | 2%        | 4        | 3%      |
| 18    | 19       | 62%     | 18       | 16%      | 13       | 10%                       | 19       | 2%        | 21       | 3%      |
| 19    | 4        | 61%     | 23       | 16%      | 25       | 9%                        | 16       | 2%        | 24       | 3%      |
| 20    | 18       | 61%     | 26       | 16%      | 23       | 9%                        | 20       | 2%        | 28       | 3%      |
| 21    | 8        | 61%     | 4        | 16%      | 14       | 9%                        | 22       | 2%        | 10       | 3%      |
| 22    | 28       | 61%     | 24       | 16%      | 6        | 9%                        | 18       | 2%        | 27       | 3%      |
| 23    | 5        | 60%     | 7        | 15%      | 12       | 9%                        | 14       | 2%        | 11       | 3%      |
| 24    | 15       | 59%     | 8        | 15%      | 17       | 9%                        | 17       | 1%        | 17       | 3%      |
| 25    | 3        | 57%     | 3        | 15%      | 5        | 8%                        | 13       | 1%        | 9        | 2%      |
| 26    | 29       | 54%     | 20       | 14%      | 24       | 8%                        | 27       | 1%        | 14       | 2%      |
| 27    | 1        | 54%     | 6        | 14%      | 10       | 8%                        | 26       | 1%        | 20       | 2%      |
| 28    | 2        | 47%     | 5        | 14%      | 7        | 7%                        | 24       | 1%        | 13       | 2%      |
| 29    | 16       | 44%     | 1        | 14%      | 1        | 7%                        | 28       | 1%        | 22       | 2%      |
| State |          | 62%     |          | 18%      |          | 12%                       |          | 3%        |          | 6%      |

**Table 6 – HOUSEHOLD TYPE** 

|       | Percentage of Households, by Household Type |           |          |                         |            |                  |          |                 |          |                     |  |  |  |  |
|-------|---|-----------|----------|-------------------------|------------|------------------|----------|-----------------|----------|---------------------|--|--|--|--|
|       |   |           | Percen   |                         |            |                  |          | ld Type         |          |                     |  |  |  |  |
|       |   |           | Гог      |                         | see Figure | s 6.1 to 6.3     | 3)       | Nonf            | amily    |                     |  |  |  |  |
| 녿     | Гол   | mily      |          | nily<br><sub>nily</sub> |            |                  |          | NON             | amily    |                     |  |  |  |  |
| Rank  |   | d Couple  |          | Parent                  |            | mily             |          | amily           |          | amily               |  |  |  |  |
|       |   | ldren <18 | _        | dren <18                |            | dren <18<br>sent |          | n Living<br>one |          | r More<br>d Persons |  |  |  |  |
|       |   | 'rs       |          | rs                      |            |                  |          |                 |          |                     |  |  |  |  |
| 1     | District                                    | Percent   | District | Percent                 | District   | Percent          | District | Percent         | District | Percent             |  |  |  |  |
| 1     | 13  | 60%       | 1        | 15%                     | 29         | 42%              | 2        | 41%             | 16       | 20%                 |  |  |  |  |
| 2     | 14  | 53%       | 12       | 14%                     | 9          | 39%              | 3        | 34%             | 2        | 12%                 |  |  |  |  |
| 3     | 10  | 51%       | 5        | 13%                     | 24         | 37%              | 8        | 28%             | 3        | 9%                  |  |  |  |  |
| 4     | 7   | 50%       | 20       | 12%                     | 16         | 36%              | 4        | 25%             | 25       | 9%                  |  |  |  |  |
| 5     | 11  | 48%       | 6        | 11%                     | 28         | 35%              | 18       | 23%             | 4        | 8%                  |  |  |  |  |
| 6     | 21  | 43%       | 19       | 11%                     | 23         | 35%              | 27       | 22%             | 15       | 7%                  |  |  |  |  |
| 7     | 22  | 42%       | 3        | 11%                     | 4          | 35%              | 19       | 20%             | 8        | 7%                  |  |  |  |  |
| 8     | 17  | 41%       | 18       | 10%                     | 8          | 34%              | 23       | 20%             | 18       | 6%                  |  |  |  |  |
| 9     | 12  | 40%       | 21       | 9%                      | 17         | 34%              | 29       | 19%             | 28       | 6%                  |  |  |  |  |
| 10    | 20  | 36%       | 26       | 9%                      | 19         | 34%              | 1        | 18%             | 5        | 5%                  |  |  |  |  |
| 11    | 26  | 36%       | 27       | 9%                      | 26         | 34%              | 24       | 18%             | 26       | 5%                  |  |  |  |  |
| 12    | 15  | 35%       | 28       | 9%                      | 27         | 34%              | 15       | 18%             | 29       | 5%                  |  |  |  |  |
| 13    | 1   | 35%       | 8        | 8%                      | 22         | 33%              | 5        | 18%             | 1        | 5%                  |  |  |  |  |
| 14    | 25  | 35%       | 17       | 8%                      | 6          | 33%              | 28       | 18%             | 6        | 4%                  |  |  |  |  |
| 15    | 9   | 35%       | 15       | 8%                      | 5          | 33%              | 25       | 17%             | 9        | 4%                  |  |  |  |  |
| 16    | 6   | 34%       | 24       | 8%                      | 20         | 32%              | 6        | 17%             | 12       | 4%                  |  |  |  |  |
| 17    | 24  | 34%       | 11       | 7%                      | 18         | 32%              | 20       | 16%             | 19       | 4%                  |  |  |  |  |
| 18    | 23  | 33%       | 22       | 7%                      | 15         | 32%              | 26       | 16%             | 24       | 4%                  |  |  |  |  |
| 19    | 27  | 33%       | 10       | 7%                      | 25         | 32%              | 21       | 16%             | 21       | 4%                  |  |  |  |  |
| 20    | 28  | 32%       | 23       | 7%                      | 11         | 31%              | 9        | 15%             | 23       | 4%                  |  |  |  |  |
| 21    | 5   | 32%       | 7        | 7%                      | 14         | 30%              | 12       | 15%             | 11       | 3%                  |  |  |  |  |
| 22    | 19  | 31%       | 25       | 7%                      | 10         | 29%              | 17       | 15%             | 20       | 3%                  |  |  |  |  |
| 23    | 18  | 28%       | 9        | 7%                      | 3          | 29%              | 22       | 14%             | 27       | 3%                  |  |  |  |  |
| 24    | 29  | 28%       | 2        | 7%                      | 7          | 29%              | 16       | 13%             | 10       | 3%                  |  |  |  |  |
| 25    | 4   | 26%       | 29       | 7%                      | 21         | 28%              | 7        | 12%             | 22       | 3%                  |  |  |  |  |
| 26    | 16  | 24%       | 4        | 6%                      | 12         | 27%              | 11       | 10%             | 17       | 3%                  |  |  |  |  |
| 27    | 8   | 23%       | 13       | 6%                      | 1          | 27%              | 14       | 10%             | 7        | 2%                  |  |  |  |  |
| 28    | 3   | 17%       | 16       | 6%                      | 2          | 24%              | 10       | 9%              | 13       | 2%                  |  |  |  |  |
| 29    | 2   | 16%       | 14       | 5%                      | 13         | 24%              | 13       | 8%              | 14       | 1%                  |  |  |  |  |
| State |   | 34%       |          | 9%                      |            | 32%              |          | 19%             |          | 6%                  |  |  |  |  |

**Table 7 – HOUSEHOLD TYPE AND SIZE** 

|       |          |         |          | Per     | centage  |         |            | <b>by Hous</b><br>s 7.1 to 7.3 |          | ype and S | Size     |         |          |           |
|-------|----------|---------|----------|---------|----------|---------|------------|--------------------------------|----------|-----------|----------|---------|----------|-----------|
| Rank  |          |         |          | Far     | nily     |         | see rigare | 37.1 (07.5                     |          |           | Nonf     | family  |          |           |
| Rã    | 2 Pe     | rsons   | 3-4 P    | ersons  | 5-6 P    | ersons  | 7 or Mor   | e Persons                      | 1 Pe     | erson     | 2 Pe     | ersons  | 3 or Mor | e Persons |
|       | District | Percent | District | Percent | District | Percent | District   | Percent                        | District | Percent   | District | Percent | District | Percent   |
| 1     | 29       | 37%     | 12       | 38%     | 14       | 28%     | 14         | 8%                             | 2        | 41%       | 2        | 10%     | 16       | 17%       |
| 2     | 24       | 32%     | 11       | 36%     | 13       | 28%     | 13         | 8%                             | 3        | 34%       | 3        | 7%      | 25       | 4%        |
| 3     | 28       | 31%     | 10       | 35%     | 10       | 25%     | 7          | 6%                             | 8        | 28%       | 8        | 5%      | 15       | 3%        |
| 4     | 27       | 30%     | 20       | 35%     | 7        | 23%     | 1          | 6%                             | 4        | 25%       | 4        | 5%      | 2        | 3%        |
| 5     | 9        | 30%     | 6        | 34%     | 11       | 21%     | 5          | 6%                             | 18       | 23%       | 25       | 5%      | 4        | 3%        |
| 6     | 17       | 29%     | 21       | 34%     | 21       | 20%     | 10         | 6%                             | 27       | 22%       | 26       | 4%      | 18       | 2%        |
| 7     | 16       | 29%     | 13       | 34%     | 22       | 19%     | 28         | 5%                             | 19       | 20%       | 28       | 4%      | 3        | 2%        |
| 8     | 4        | 29%     | 9        | 34%     | 1        | 19%     | 15         | 5%                             | 23       | 20%       | 18       | 4%      | 5        | 2%        |
| 9     | 23       | 29%     | 7        | 33%     | 17       | 17%     | 11         | 5%                             | 29       | 19%       | 1        | 4%      | 28       | 2%        |
| 10    | 18       | 28%     | 26       | 33%     | 12       | 17%     | 22         | 4%                             | 1        | 18%       | 5        | 4%      | 29       | 1%        |
| 11    | 19       | 28%     | 1        | 33%     | 20       | 15%     | 12         | 4%                             | 24       | 18%       | 15       | 4%      | 6        | 1%        |
| 12    | 26       | 28%     | 17       | 32%     | 6        | 15%     | 24         | 4%                             | 15       | 18%       | 29       | 3%      | 8        | 1%        |
| 13    | 8        | 28%     | 22       | 32%     | 25       | 15%     | 17         | 4%                             | 5        | 18%       | 12       | 3%      | 1        | 1%        |
| 14    | 25       | 28%     | 5        | 32%     | 23       | 15%     | 6          | 4%                             | 28       | 18%       | 16       | 3%      | 24       | 1%        |
| 15    | 20       | 27%     | 19       | 32%     | 15       | 15%     | 27         | 4%                             | 25       | 17%       | 19       | 3%      | 9        | 1%        |
| 16    | 22       | 27%     | 23       | 29%     | 26       | 14%     | 23         | 4%                             | 6        | 17%       | 21       | 3%      | 13       | 1%        |
| 17    | 15       | 27%     | 15       | 29%     | 5        | 14%     | 29         | 3%                             | 20       | 16%       | 9        | 3%      | 20       | 1%        |
| 18    | 3        | 25%     | 14       | 29%     | 9        | 14%     | 21         | 3%                             | 26       | 16%       | 6        | 3%      | 23       | 1%        |
| 19    | 6        | 25%     | 4        | 28%     | 24       | 14%     | 25         | 3%                             | 21       | 16%       | 23       | 3%      | 26       | 1%        |
| 20    | 5        | 25%     | 24       | 27%     | 27       | 14%     | 9          | 3%                             | 9        | 15%       | 24       | 3%      | 22       | 1%        |
| 21    | 11       | 24%     | 25       | 27%     | 28       | 14%     | 16         | 3%                             | 12       | 15%       | 11       | 3%      | 10       | 1%        |
| 22    | 7        | 23%     | 8        | 27%     | 18       | 14%     | 20         | 3%                             | 17       | 15%       | 27       | 2%      | 27       | 1%        |
| 23    | 21       | 23%     | 27       | 27%     | 19       | 13%     | 26         | 3%                             | 22       | 14%       | 20       | 2%      | 11       | 1%        |
| 24    | 14       | 23%     | 18       | 27%     | 29       | 12%     | 19         | 2%                             | 16       | 13%       | 17       | 2%      | 21       | 1%        |
| 25    | 2        | 22%     | 28       | 26%     | 16       | 11%     | 18         | 2%                             | 7        | 12%       | 10       | 2%      | 12       | 1%        |
| 26    | 12       | 22%     | 29       | 24%     | 4        | 9%      | 8          | 2%                             | 11       | 10%       | 22       | 2%      | 19       | 1%        |
| 27    | 10       | 22%     | 16       | 24%     | 8        | 8%      | 4          | 2%                             | 14       | 10%       | 7        | 1%      | 7        | 1%        |
| 28    | 13       | 20%     | 3        | 22%     | 3        | 8%      | 3          | 1%                             | 10       | 9%        | 14       | 1%      | 14       | 1%        |
| 29    | 1        | 19%     | 2        | 18%     | 2        | 5%      | 2          | 1%                             | 13       | 8%        | 13       | 1%      | 17       | 0%        |
| State |          | 27%     |          | 30%     |          | 15%     |            | 4%                             |          | 19%       |          | 4%      |          | 2%        |
|       |          |         |          |         |          |         |            |                                |          |           |          |         |          |           |

**Table 8 – MARITAL STATUS** 

|       | Percentage of Population Age 25+, by Marital Status |         |          |         |                               |              |          |            |          |         |  |  |  |  |
|-------|---|---------|----------|---------|-------------------------------|--------------|----------|------------|----------|---------|--|--|--|--|
|       |   | Pe      | ercentag |         | <b>oulation</b><br>see Figure |              |          | ritai Stat | us       |         |  |  |  |  |
| 논     |   |         | Mai      | rried ( | see Figure                    | 8 8.1 to 8.3 | 5)       |            |          |         |  |  |  |  |
| Rank  |   | ried    |          | se Not  | Wide                          | owed         | Div      | orced      | Never    | Married |  |  |  |  |
|       | •   | Present |          | sent    |                               |              |          |            |          |         |  |  |  |  |
|       | District  | Percent | District | Percent | District                      | Percent      | District | Percent    | District | Percent |  |  |  |  |
| 1     | 13  | 84%     | 3        | 7%      | 4                             | 7%           | 3        | 19%        | 2        | 28%     |  |  |  |  |
| 2     | 14  | 81%     | 1        | 7%      | 18                            | 7%           | 2        | 16%        | 3        | 23%     |  |  |  |  |
| 3     | 10  | 78%     | 2        | 6%      | 27                            | 6%           | 5        | 14%        | 16       | 20%     |  |  |  |  |
| 4     | 7   | 78%     | 5        | 5%      | 24                            | 6%           | 8        | 14%        | 1        | 17%     |  |  |  |  |
| 5     | 17  | 77%     | 8        | 5%      | 29                            | 6%           | 18       | 13%        | 8        | 17%     |  |  |  |  |
| 6     | 22  | 77%     | 16       | 4%      | 3                             | 6%           | 12       | 13%        | 4        | 16%     |  |  |  |  |
| 7     | 21  | 74%     | 18       | 4%      | 23                            | 6%           | 19       | 13%        | 5        | 15%     |  |  |  |  |
| 8     | 11  | 74%     | 28       | 4%      | 5                             | 6%           | 1        | 13%        | 15       | 13%     |  |  |  |  |
| 9     | 26  | 74%     | 27       | 4%      | 8                             | 6%           | 6        | 12%        | 6        | 13%     |  |  |  |  |
| 10    | 24  | 73%     | 6        | 4%      | 28                            | 6%           | 4        | 12%        | 18       | 13%     |  |  |  |  |
| 11    | 29  | 73%     | 12       | 4%      | 19                            | 5%           | 20       | 12%        | 25       | 12%     |  |  |  |  |
| 12    | 25  | 73%     | 21       | 4%      | 15                            | 5%           | 27       | 11%        | 23       | 11%     |  |  |  |  |
| 13    | 9   | 72%     | 15       | 4%      | 2                             | 5%           | 28       | 11%        | 19       | 11%     |  |  |  |  |
| 14    | 28  | 71%     | 29       | 4%      | 20                            | 5%           | 23       | 10%        | 12       | 11%     |  |  |  |  |
| 15    | 20  | 71%     | 24       | 3%      | 9                             | 5%           | 26       | 10%        | 9        | 10%     |  |  |  |  |
| 16    | 23  | 69%     | 11       | 3%      | 16                            | 5%           | 11       | 10%        | 27       | 10%     |  |  |  |  |
| 17    | 12  | 69%     | 19       | 3%      | 1                             | 5%           | 21       | 10%        | 11       | 10%     |  |  |  |  |
| 18    | 27  | 69%     | 7        | 3%      | 17                            | 5%           | 24       | 10%        | 20       | 9%      |  |  |  |  |
| 19    | 15  | 68%     | 17       | 3%      | 25                            | 4%           | 9        | 10%        | 21       | 9%      |  |  |  |  |
| 20    | 19  | 68%     | 23       | 3%      | 22                            | 4%           | 15       | 10%        | 28       | 9%      |  |  |  |  |
| 21    | 6   | 67%     | 26       | 3%      | 26                            | 4%           | 17       | 9%         | 26       | 8%      |  |  |  |  |
| 22    | 18  | 63%     | 4        | 3%      | 14                            | 4%           | 29       | 9%         | 7        | 8%      |  |  |  |  |
| 23    | 16  | 63%     | 22       | 3%      | 6                             | 4%           | 10       | 9%         | 29       | 8%      |  |  |  |  |
| 24    | 4   | 62%     | 9        | 3%      | 10                            | 4%           | 25       | 9%         | 22       | 8%      |  |  |  |  |
| 25    | 5   | 61%     | 20       | 3%      | 12                            | 3%           | 22       | 8%         | 10       | 8%      |  |  |  |  |
| 26    | 8   | 59%     | 13       | 3%      | 7                             | 3%           | 16       | 8%         | 14       | 7%      |  |  |  |  |
| 27    | 1   | 58%     | 25       | 3%      | 21                            | 3%           | 7        | 8%         | 24       | 7%      |  |  |  |  |
| 28    | 2   | 45%     | 14       | 2%      | 13                            | 3%           | 14       | 6%         | 17       | 6%      |  |  |  |  |
| 29    | 3   | 45%     | 10       | 2%      | 11                            | 2%           | 13       | 5%         | 13       | 6%      |  |  |  |  |
| State |   | 68%     |          | 4%      |                               | 5%           |          | 11%        |          | 12%     |  |  |  |  |

**Table 9 – WOMEN GIVING BIRTH** 

|  |        |          |         | Percer   |            | Nomen    |         | Age Cate |         | ing Birt |         | Past 12  | Months     |          |         |
|--|--------|----------|---------|----------|------------|----------|---------|----------|---------|----------|---------|----------|------------|----------|---------|
| District   Percent   1   | n<br>X |          |         | i cicci  | ituge or t | Vollicii |         |          |         |          |         | 1 43t 12 | ivionitiis |          |         |
| 1         1         6%         26         24%         24         27%         7         20%         7         12%         46         4%         7         3%           2         28         6%         24         23%         22         25%         13         19%         4         10%         14         4%         12         2%           3         5         6%         17         20%         7         24%         14         19%         19         10%         28         3%         2         1%           5         3         5%         29         19%         12         23%         4         18%         29         9%         9         2%         27         1%           6         24         4%         21         18%         10         22%         16         17%         14         9%         9         2%         27         1%           7         2         3%         7         17%         20         21%         1         17%         16         8%         18         2%         20         1%           8         19         3%         13         16%         21  | Ra     | 15-19    | 9 Years | 20-24    | l Years    | 25-29    |         |          |         |          | Years   | 40-44    | 1 Years    | 45-50    | ) Years |
| 2       28       6%       24       23%       22       25%       13       19%       4       10%       14       4%       13       2%         3       5       6%       17       20%       7       24%       14       19%       19       10%       28       3%       2       1%         4       26       5%       27       20%       13       23%       23       18%       25       10%       11       3%       28       1%         5       3       5%       29       19%       12       23%       4       18%       29       9%       9       2%       27       1%         6       24       4%       21       18%       10       22%       16       17%       14       9%       13       2%       4       1%         7       2       3%       7       17%       20       21%       1       17%       16       8%       18       2%       20       1%         8       19       3%       13       16%       21       19%       22       17%       13       8%       2       2%       6       1% <tr< th=""><th></th><th>District</th><th>Percent</th><th>District</th><th>Percent</th><th>District</th><th>Percent</th><th>District</th><th>Percent</th><th>District</th><th>Percent</th><th>District</th><th>Percent</th><th>District</th><th></th></tr<>  |        | District | Percent | District | Percent    | District | Percent | District | Percent | District | Percent | District | Percent    | District |         |
| 3         5         6%         17         20%         7         24%         14         19%         19         10%         28         3%         2         1%           4         26         5%         27         20%         13         23%         23         18%         25         10%         11         3%         28         1%           5         3         5%         29         19%         12         23%         4         18%         29         9%         9         2%         27         1%           6         24         4%         21         18%         10         22%         16         17%         14         9%         13         2%         4         1%           7         2         3%         7         17%         20         21%         1         1%         16         8%         18         2%         20         1%           8         19         3%         19         16%         14         20%         217%         21         7%         21         2%         6         1%           10         25         3%         10         16%         25         19% </td <td>1</td> <td>1</td> <td>6%</td> <td>26</td> <td>24%</td> <td>24</td> <td>27%</td> <td>7</td> <td>20%</td> <td>7</td> <td>12%</td> <td>16</td> <td>4%</td> <td>7</td> <td>3%</td>     | 1      | 1        | 6%      | 26       | 24%        | 24       | 27%     | 7        | 20%     | 7        | 12%     | 16       | 4%         | 7        | 3%      |
| 4       26       5%       27       20%       13       23%       23       18%       25       10%       11       3%       28       1%         5       3       5%       29       19%       12       23%       4       18%       29       9%       9       2%       27       1%         6       24       4%       21       18%       10       22%       16       17%       14       9%       13       2%       4       1%         7       2       3%       7       17%       20       21%       1       17%       16       8%       18       2%       20       1%         8       19       3%       19       16%       14       20%       22       17%       21       7%       21       2%       26       1%         9       8       3%       13       16%       21       19%       29       17%       21       7%       22       22%       21       1%         10       25       3%       10       16%       25       19%       2       16%       10       6%       22       2%       21       1%   | 2      | 28       | 6%      | 24       | 23%        | 22       | 25%     | 13       | 19%     | 4        | 10%     | 14       | 4%         | 13       | 2%      |
| 5         3         5%         29         19%         12         23%         4         18%         29         9%         9         2%         27         1%           6         24         4%         21         18%         10         22%         16         17%         14         9%         13         2%         4         1%           7         2         3%         7         17%         20         21%         1         17%         16         8%         18         2%         20         1%           8         19         3%         19         16%         14         20%         22         17%         13         8%         2         2%         6         1%           9         8         3%         13         16%         21         19%         29         17%         21         7%         21         2%         25         1%           10         25         3%         10         16%         25         19%         2         16%         10         6%         22         2%         21         1%           11         27         2%         22         13%         18 <td>3</td> <td>5</td> <td>6%</td> <td>17</td> <td>20%</td> <td>7</td> <td>24%</td> <td>14</td> <td>19%</td> <td>19</td> <td>10%</td> <td>28</td> <td>3%</td> <td>2</td> <td>1%</td>           | 3      | 5        | 6%      | 17       | 20%        | 7        | 24%     | 14       | 19%     | 19       | 10%     | 28       | 3%         | 2        | 1%      |
| 6         24         4%         21         18%         10         22%         16         17%         14         9%         13         2%         4         1%           7         2         3%         7         17%         20         21%         1         17%         16         8%         18         2%         20         1%           8         19         3%         19         16%         14         20%         22         17%         13         8%         2         2%         6         1%           9         8         3%         13         16%         21         19%         29         17%         21         7%         21         2%         25         1%           10         25         3%         10         16%         25         19%         2         16%         10         6%         22         2%         21         1%           11         27         3%         23         14%         11         19%         17         16%         1         6%         22         2%         21         1%           12         7         2%         12         13%         18 </td <td>4</td> <td>26</td> <td>5%</td> <td>27</td> <td>20%</td> <td>13</td> <td>23%</td> <td>23</td> <td>18%</td> <td>25</td> <td>10%</td> <td>11</td> <td>3%</td> <td>28</td> <td>1%</td> | 4      | 26       | 5%      | 27       | 20%        | 13       | 23%     | 23       | 18%     | 25       | 10%     | 11       | 3%         | 28       | 1%      |
| 7         2         3%         7         17%         20         21%         1         17%         16         8%         18         2%         20         1%           8         19         3%         19         16%         14         20%         22         17%         13         8%         2         2%         6         1%           9         8         3%         13         16%         21         19%         29         17%         21         7%         21         2%         25         1%           10         25         3%         10         16%         25         19%         2         16%         10         6%         22         2%         21         1%           11         27         3%         23         14%         11         19%         17         16%         1         6%         29         2%         14         1%           12         7         2%         22         13%         18         18%         25         16%         23         6%         4         2%         19         1%           13         13         23         2%         1         13% </td <td>5</td> <td>3</td> <td>5%</td> <td>29</td> <td>19%</td> <td>12</td> <td>23%</td> <td>4</td> <td>18%</td> <td>29</td> <td>9%</td> <td>9</td> <td>2%</td> <td>27</td> <td>1%</td>     | 5      | 3        | 5%      | 29       | 19%        | 12       | 23%     | 4        | 18%     | 29       | 9%      | 9        | 2%         | 27       | 1%      |
| 8       19       3%       19       16%       14       20%       22       17%       13       8%       2       2%       6       1%         9       8       3%       13       16%       21       19%       29       17%       21       7%       21       2%       25       1%         10       25       3%       10       16%       25       19%       2       16%       10       6%       22       2%       21       1%         11       27       3%       23       14%       11       19%       17       16%       1       6%       29       2%       14       1%         12       7       2%       22       13%       18       18%       25       16%       23       6%       4       2%       19       1%         13       13       2%       18       13%       29       18%       18       16%       3       6%       26       2%       18       0%         14       18       2%       1       13%       15       17%       28       16%       5       6%       7       2%       10       0%   | 6      | 24       | 4%      | 21       | 18%        | 10       | 22%     | 16       | 17%     | 14       | 9%      | 13       | 2%         | 4        | 1%      |
| 9       8       3%       13       16%       21       19%       29       17%       21       7%       21       2%       25       1%         10       25       3%       10       16%       25       19%       2       16%       10       6%       22       2%       21       1%         11       27       3%       23       14%       11       19%       17       16%       1       6%       29       2%       14       1%         12       7       2%       22       13%       18       18%       25       16%       23       6%       4       2%       19       1%         13       13       2%       18       13%       29       18%       18       16%       3       6%       26       2%       18       0%         14       18       2%       1       13%       28       16%       5       6%       7       2%       10       0%         15       23       2%       20       13%       28       16%       9       15%       26       6%       3       1%       11       0%         16       20   | 7      | 2        | 3%      | 7        | 17%        | 20       | 21%     | 1        | 17%     | 16       | 8%      | 18       | 2%         | 20       | 1%      |
| $ \begin{array}{c ccccccccccccccccccccccccccccccccccc$   | 8      | 19       | 3%      | 19       | 16%        | 14       | 20%     | 22       | 17%     | 13       | 8%      | 2        | 2%         | 6        | 1%      |
| 11       27       3%       23       14%       11       19%       17       16%       1       6%       29       2%       14       1%         12       7       2%       22       13%       18       18%       25       16%       23       6%       4       2%       19       1%         13       13       2%       18       13%       29       18%       18       16%       3       6%       26       2%       18       0%         14       18       2%       1       13%       15       17%       28       16%       5       6%       7       2%       10       0%         15       23       2%       20       13%       28       16%       9       15%       26       6%       3       1%       11       0%         16       20       2%       15       12%       1       16%       10       15%       18       5%       10       1%       23       0%         17       6       2%       12       12%       23       15%       5       15%       15       5%       19       1%       1       0%   | 9      | 8        | 3%      | 13       | 16%        | 21       | 19%     | 29       | 17%     | 21       | 7%      | 21       | 2%         | 25       | 1%      |
| $ \begin{array}{c ccccccccccccccccccccccccccccccccccc$   | 10     | 25       | 3%      | 10       | 16%        | 25       | 19%     | 2        | 16%     | 10       | 6%      | 22       | 2%         | 21       | 1%      |
| 13       2%       18       13%       29       18%       18       16%       3       6%       26       2%       18       0%         14       18       2%       1       13%       15       17%       28       16%       5       6%       7       2%       10       0%         15       23       2%       20       13%       28       16%       9       15%       26       6%       3       1%       11       0%         16       20       2%       15       12%       1       16%       10       15%       18       5%       10       1%       23       0%         17       6       2%       12       12%       23       15%       5       15%       15       5%       19       1%       1       0%         18       12       2%       28       12%       16       15%       11       14%       9       5%       6       1%       29       0%         19       17       1%       3       11%       27       15%       26       14%       20       5%       17       1%       3       0%         20<   | 11     | 27       | 3%      | 23       | 14%        | 11       | 19%     | 17       | 16%     | 1        | 6%      | 29       | 2%         | 14       | 1%      |
| 14       18       2%       1       13%       15       17%       28       16%       5       6%       7       2%       10       0%         15       23       2%       20       13%       28       16%       9       15%       26       6%       3       1%       11       0%         16       20       2%       15       12%       1       16%       10       15%       18       5%       10       1%       23       0%         17       6       2%       12       12%       23       15%       5       15%       15       5%       19       1%       1       0%         18       12       2%       28       12%       16       15%       11       14%       9       5%       6       1%       29       0%         19       17       1%       5       11%       9       15%       19       14%       12       5%       23       1%       26       0%         20       14       1%       3       11%       27       15%       26       14%       20       5%       17       1%       3       0%      <  | 12     | 7        | 2%      | 22       | 13%        | 18       | 18%     | 25       | 16%     | 23       | 6%      | 4        | 2%         | 19       | 1%      |
| 15       23       2%       20       13%       28       16%       9       15%       26       6%       3       1%       11       0%         16       20       2%       15       12%       1       16%       10       15%       18       5%       10       1%       23       0%         17       6       2%       12       12%       23       15%       5       15%       15       5%       19       1%       1       0%         18       12       2%       28       12%       16       15%       11       14%       9       5%       6       1%       29       0%         19       17       1%       5       11%       9       15%       19       14%       12       5%       23       1%       26       0%         20       14       1%       3       11%       27       15%       26       14%       20       5%       17       1%       3       0%         21       16       1%       11       11%       17       15%       24       12%       8       5%       8       1%       9       0%      <  | 13     | 13       | 2%      | 18       | 13%        | 29       | 18%     | 18       | 16%     | 3        | 6%      | 26       | 2%         | 18       | 0%      |
| 16       20       2%       15       12%       1       16%       10       15%       18       5%       10       1%       23       0%         17       6       2%       12       12%       23       15%       5       15%       15       5%       19       1%       1       0%         18       12       2%       28       12%       16       15%       11       14%       9       5%       6       1%       29       0%         19       17       1%       5       11%       9       15%       19       14%       12       5%       23       1%       26       0%         20       14       1%       3       11%       27       15%       26       14%       20       5%       17       1%       3       0%         21       16       1%       11       11%       17       15%       24       12%       8       5%       8       1%       9       0%         22       10       1%       14       10%       3       14%       15       12%       22       5%       1       1%       22       0%      <  | 14     | 18       | 2%      | 1        | 13%        | 15       | 17%     | 28       | 16%     | 5        | 6%      | 7        | 2%         | 10       | 0%      |
| 17       6       2%       12       12%       23       15%       5       15%       15       5%       19       1%       1       0%         18       12       2%       28       12%       16       15%       11       14%       9       5%       6       1%       29       0%         19       17       1%       5       11%       9       15%       19       14%       12       5%       23       1%       26       0%         20       14       1%       3       11%       27       15%       26       14%       20       5%       17       1%       3       0%         21       16       1%       11       11%       17       15%       24       12%       8       5%       8       1%       9       0%         21       16       1%       14       10%       3       14%       15       12%       8       5%       8       1%       9       0%         22       10       1%       14       10%       3       14%       15       12%       22       5%       1       1%       22       1%       17   | 15     | 23       | 2%      | 20       | 13%        | 28       | 16%     | 9        | 15%     | 26       | 6%      | 3        | 1%         | 11       | 0%      |
| 18       12       2%       28       12%       16       15%       11       14%       9       5%       6       1%       29       0%         19       17       1%       5       11%       9       15%       19       14%       12       5%       23       1%       26       0%         20       14       1%       3       11%       27       15%       26       14%       20       5%       17       1%       3       0%         21       16       1%       11       11%       17       15%       24       12%       8       5%       8       1%       9       0%         22       10       1%       14       10%       3       14%       15       12%       22       5%       1       1%       22       0%         23       15       1%       6       10%       6       14%       21       12%       11       4%       27       1%       17       0%         24       9       1%       25       8%       5       13%       20       11%       24       4%       5       1%       8       0%  | 16     | 20       | 2%      | 15       | 12%        | 1        | 16%     | 10       | 15%     | 18       | 5%      | 10       | 1%         | 23       | 0%      |
| $ \begin{array}{c ccccccccccccccccccccccccccccccccccc$   | 17     | 6        | 2%      | 12       | 12%        | 23       | 15%     | 5        | 15%     | 15       | 5%      | 19       | 1%         | 1        | 0%      |
| 20       14       1%       3       11%       27       15%       26       14%       20       5%       17       1%       3       0%         21       16       1%       11       11%       17       15%       24       12%       8       5%       8       1%       9       0%         22       10       1%       14       10%       3       14%       15       12%       22       5%       1       1%       22       0%         23       15       1%       6       10%       6       14%       21       12%       11       4%       27       1%       17       0%         24       9       1%       25       8%       5       13%       20       11%       24       4%       5       1%       8       0%         25       21       1%       8       8%       26       13%       27       11%       17       4%       24       0%       12       0%         26       22       1%       9       5%       19       12%       6       10%       2       4%       25       0%       5       0%   | 18     | 12       | 2%      | 28       | 12%        | 16       | 15%     | 11       | 14%     | 9        | 5%      | 6        | 1%         | 29       | 0%      |
| 21       16       1%       11       11%       17       15%       24       12%       8       5%       8       1%       9       0%         22       10       1%       14       10%       3       14%       15       12%       22       5%       1       1%       22       0%         23       15       1%       6       10%       6       14%       21       12%       11       4%       27       1%       17       0%         24       9       1%       25       8%       5       13%       20       11%       24       4%       5       1%       8       0%         25       21       1%       8       8%       26       13%       27       11%       17       4%       24       0%       12       0%         26       22       1%       9       5%       19       12%       6       10%       2       4%       25       0%       16       0%         27       11       1%       2       5%       8       9%       12       10%       27       4%       20       0%       5       0%       24  | 19     | 17       | 1%      | 5        | 11%        | 9        | 15%     | 19       | 14%     | 12       | 5%      | 23       | 1%         | 26       | 0%      |
| 22       10       1%       14       10%       3       14%       15       12%       22       5%       1       1%       22       0%         23       15       1%       6       10%       6       14%       21       12%       11       4%       27       1%       17       0%         24       9       1%       25       8%       5       13%       20       11%       24       4%       5       1%       8       0%         25       21       1%       8       8%       26       13%       27       11%       17       4%       24       0%       12       0%         26       22       1%       9       5%       19       12%       6       10%       2       4%       25       0%       16       0%         27       11       1%       2       5%       8       9%       12       10%       27       4%       20       0%       5       0%         28       4       0%       16       4%       2       5%       8       8%       6       3%       12       0%       15       0%       15 <td< td=""><td>20</td><td>14</td><td>1%</td><td>3</td><td>11%</td><td>27</td><td>15%</td><td>26</td><td>14%</td><td>20</td><td>5%</td><td>17</td><td>1%</td><td>3</td><td>0%</td></td<>  | 20     | 14       | 1%      | 3        | 11%        | 27       | 15%     | 26       | 14%     | 20       | 5%      | 17       | 1%         | 3        | 0%      |
| 23       15       1%       6       10%       6       14%       21       12%       11       4%       27       1%       17       0%         24       9       1%       25       8%       5       13%       20       11%       24       4%       5       1%       8       0%         25       21       1%       8       8%       26       13%       27       11%       17       4%       24       0%       12       0%         26       22       1%       9       5%       19       12%       6       10%       2       4%       25       0%       16       0%         27       11       1%       2       5%       8       9%       12       10%       27       4%       20       0%       5       0%         28       4       0%       16       4%       2       5%       8       8%       6       3%       12       0%       15       0%         29       29       0%       4       3%       4       5%       3       8%       28       2%       15       0%       15       0%   | 21     | 16       | 1%      | 11       | 11%        | 17       | 15%     | 24       | 12%     | 8        | 5%      | 8        | 1%         | 9        | 0%      |
| 24       9       1%       25       8%       5       13%       20       11%       24       4%       5       1%       8       0%         25       21       1%       8       8%       26       13%       27       11%       17       4%       24       0%       12       0%         26       22       1%       9       5%       19       12%       6       10%       2       4%       25       0%       16       0%         27       11       1%       2       5%       8       9%       12       10%       27       4%       20       0%       5       0%         28       4       0%       16       4%       2       5%       8       8%       6       3%       12       0%       12       0%       24       0%       24       0%       24       0%       20       0%       5       0%       24       0%       20       0%       24       0%       20       0%       24       0%       24       0%       24       0%       24       0%       20       0%       24       0%       20       0%       24       0% </td <td>22</td> <td>10</td> <td>1%</td> <td>14</td> <td>10%</td> <td>3</td> <td>14%</td> <td>15</td> <td>12%</td> <td>22</td> <td>5%</td> <td>1</td> <td>1%</td> <td>22</td> <td>0%</td>  | 22     | 10       | 1%      | 14       | 10%        | 3        | 14%     | 15       | 12%     | 22       | 5%      | 1        | 1%         | 22       | 0%      |
| 25       21       1%       8       8%       26       13%       27       11%       17       4%       24       0%       12       0%         26       22       1%       9       5%       19       12%       6       10%       2       4%       25       0%       16       0%         27       11       1%       2       5%       8       9%       12       10%       27       4%       20       0%       5       0%         28       4       0%       16       4%       2       5%       8       8%       6       3%       5       12       0%       24       0%       24       0%       24       0%       24       0%       24       0%       20       0%       5       0%       24       0%       24       0%       24       0%       24       0%       24       0%       24       0%       24       0%       24       0%       24       0%       24       0%       24       0%       24       0%       24       0%       24       0%       24       0%       24       0%       24       0%       24       0%       24 </td <td>23</td> <td>15</td> <td>1%</td> <td>6</td> <td>10%</td> <td>6</td> <td>14%</td> <td>21</td> <td>12%</td> <td>11</td> <td>4%</td> <td>27</td> <td>1%</td> <td>17</td> <td>0%</td>  | 23     | 15       | 1%      | 6        | 10%        | 6        | 14%     | 21       | 12%     | 11       | 4%      | 27       | 1%         | 17       | 0%      |
| 26       22       1%       9       5%       19       12%       6       10%       2       4%       25       0%       16       0%         27       11       1%       2       5%       8       9%       12       10%       27       4%       20       0%       5       0%         28       4       0%       16       4%       2       5%       8       8%       6       3%       5       12       0%       24       0%         29       29       0%       4       3%       4       5%       3       8%       28       2%       15       0%       15       0%  | 24     | 9        | 1%      | 25       | 8%         | 5        | 13%     | 20       | 11%     | 24       | 4%      | 5        | 1%         | 8        | 0%      |
| 27     11     1%     2     5%     8     9%     12     10%     27     4%     20     0%     5     0%       28     4     0%     16     4%     2     5%     8     8%     6     3%     12     0%     24     0%       29     29     0%     4     3%     4     5%     3     8%     28     2%     15     0%     15     0%  | 25     | 21       | 1%      | 8        | 8%         | 26       | 13%     | 27       | 11%     | 17       | 4%      | 24       | 0%         | 12       | 0%      |
| 28     4     0%     16     4%     2     5%     8     8%     6     3%     5%     15     0%     24     0%       29     29     0%     4     3%     4     5%     3     8%     28     2%     15     0%     15     0%  | 26     | 22       | 1%      | 9        | 5%         | 19       | 12%     | 6        | 10%     | 2        | 4%      | 25       | 0%         | 16       | 0%      |
| 29 29 0% 4 3% 4 5% 3 8% 28 2% 15 0% 15 0%  | 27     | 11       | 1%      | 2        | 5%         | 8        | 9%      | 12       | 10%     | 27       | 4%      | 20       | 0%         | 5        | 0%      |
|  | 28     | 4        | 0%      | 16       | 4%         | 2        | 5%      | 8        | 8%      | 6        | 3%      | 12       | 0%         | 24       | 0%      |
| State 2% 11% 17% 15% 6% 1% 1%  | 29     | 29       | 0%      | 4        | 3%         | 4        | 5%      | 3        | 8%      | 28       | 2%      | 15       | 0%         | _15      | 0%      |
|  | State  |          | 2%      |          | 11%        |          | 17%     |          | 15%     |          | 6%      |          | 1%         |          | 1%      |

Red line indicates state average.

Bracketed districts indicate districts that are tied in rank.

**Table 10 – CHILD LIVING ARRANGEMENTS** 

|          | Percentage of Children Age 0-17 Living with Parent(s), by Living Arrangement (see Figures 10.1 to 10.3) |         |                |                |                |                |          |                 |                   |                  |  |  |  |  |
|----------|---|---------|----------------|----------------|----------------|----------------|----------|-----------------|-------------------|------------------|--|--|--|--|
|          |   | J       |                |                |                |                |          | ,               | , ,               |                  |  |  |  |  |
| Rank     |   | Liv     | ving with      | n 2 Parer      | nts            |                | L        | iving witl      | h 1 Parei         | nt               |  |  |  |  |
| <u>~</u> |   | n Labor |                | Labor          |                | in Labor       |          | in Labor        |                   | Not in           |  |  |  |  |
|          | Fo<br>District  | Percent | Fo<br>District | rce<br>Percent | Fo<br>District | rce<br>Percent | District | Percent Percent | Labor<br>District | Force<br>Percent |  |  |  |  |
| 1        | 24  | 50%     | 13             | 53%            | 16             | 3%             | 3        | 31%             | 2                 | 8%               |  |  |  |  |
| 2        | 20  | 49%     | 14             | 52%            | 14             | 2%             | 1        | 25%             | 1                 | 5%               |  |  |  |  |
| 3        | 6   | 48%     | 16             | 51%            | 29             | 2%             | 5        | 24%             | 5                 | 5%               |  |  |  |  |
| 4        | 21  | 48%     | 22             | 46%            | 24             | 2%             | 6        | 22%             | 18                | 5%               |  |  |  |  |
| 5        | 10  | 48%     | 7              | 45%            | 27             | 1%             | 2        | 21%             | 27                | 5%               |  |  |  |  |
| 6        | 12  | 48%     | 11             | 44%            | 9              | 1%             | 8        | 21%             | 28                | 4%               |  |  |  |  |
| 7        | 19  | 47%     | 15             | 44%            | 1              | 1%             | 19       | 19%             | 24                | 4%               |  |  |  |  |
| 8        | 17  | 47%     | 23             | 43%            | 18             | 1%             | 12       | 18%             | 3                 | 4%               |  |  |  |  |
| 9        | 25  | 46%     | 28             | 42%            | 4              | 1%             | 18       | 18%             | 8                 | 4%               |  |  |  |  |
| 10       | 26  | 46%     | 27             | 41%            | 15             | 1%             | 20       | 18%             | 19                | 4%               |  |  |  |  |
| 11       | 9   | 45%     | 10             | 41%            | 7              | 1%             | 26       | 15%             | 6                 | 3%               |  |  |  |  |
| 12       | 18  | 45%     | 29             | 41%            | 17             | 1%             | 27       | 15%             | 4                 | 3%               |  |  |  |  |
| 13       | 11  | 44%     | 25             | 40%            | 26             | 1%             | 16       | 15%             | 15                | 3%               |  |  |  |  |
| 14       | 7   | 43%     | 9              | 38%            | 22             | 1%             | 28       | 15%             | 12                | 3%               |  |  |  |  |
| 15       | 4   | 43%     | 4              | 38%            | 19             | 1%             | 4        | 14%             | 26                | 3%               |  |  |  |  |
| 16       | 5   | 43%     | 17             | 37%            | 23             | 1%             | 29       | 14%             | 21                | 3%               |  |  |  |  |
| 17       | 1   | 42%     | 21             | 36%            | 2              | 1%             | 9        | 14%             | 23                | 3%               |  |  |  |  |
| 18       | 29  | 41%     | 8              | 35%            | 8              | 1%             | 23       | 13%             | 17                | 3%               |  |  |  |  |
| 19       | 23  | 41%     | 26             | 35%            | 11             | 1%             | 15       | 13%             | 16                | 3%               |  |  |  |  |
| 20       | 22  | 40%     | 24             | 32%            | 13             | 1%             | 17       | 13%             | 20                | 2%               |  |  |  |  |
| 21       | 15  | 39%     | 18             | 31%            | 25             | 1%             | 24       | 12%             | 29                | 2%               |  |  |  |  |
| 22       | 2   | 39%     | 2              | 30%            | 21             | 1%             | 21       | 12%             | 25                | 2%               |  |  |  |  |
| 23       | 3   | 39%     | 20             | 30%            | 12             | 1%             | 22       | 11%             | 22                | 2%               |  |  |  |  |
| 24       | 8   | 39%     | 12             | 30%            | 6              | 1%             | 25       | 11%             | 7                 | 2%               |  |  |  |  |
| 25       | 14  | 38%     | 19             | 29%            | 20             | 0%             | 11       | 10%             | 9                 | 2%               |  |  |  |  |
| 26       | 13  | 38%     | 5              | 28%            | 28             | 0%             | 7        | 9%              | 13                | 2%               |  |  |  |  |
| 27       | 28  | 38%     | 1              | 26%            | 5              | 0%             | 10       | 9%              | 10                | 2%               |  |  |  |  |
| 28       | 27  | 38%     | 3              | 26%            | 10             | 0%             | 13       | 7%              | 14                | 1%               |  |  |  |  |
| 29       | 16  | 29%     | 6              | 26%            | 3              | 0%             | 14       | 7%              | 11                | 1%               |  |  |  |  |
| State    |   | 43%     |                | 38%            |                | 1%             |          | 15%             |                   | 3%               |  |  |  |  |

Table 11 – GRANDPARENT LIVING WITH GRANDCHILD

|       | Porcentage      | of Househol                     |               | parent Living w                  |                |                                   |
|-------|-----------------|---------------------------------|---------------|----------------------------------|----------------|-----------------------------------|
|       | Percentage      | e oi nouselloi                  |               | 11.1 to 11.3)                    | illi Granuciii | iu Age U-17                       |
| Rank  |                 |                                 | Households wi | th Grandparents                  |                | th Grandparents                   |
| Ra    |                 | h Grandparents<br>Grandchildren | _             | Grandchildren, S Not Financially | _              | randchildren,<br>t is Financially |
|       | NOT LIVING WITH | Granuciniuren                   | •             | onsible                          |                | onsible                           |
|       | District        | Percent                         | District      | Percent                          | District       | Percent                           |
| 1     | 2               | 98%                             | 1             | 4%                               | 1              | 3%                                |
| 2     | 4               | 98%                             | 5             | 4%                               | 6              | 2%                                |
| 3     | 3               | 98%                             | 6             | 4%                               | 24             | 2%                                |
| 4     | 25              | 98%                             | 10            | 4%                               | 12             | 2%                                |
| 5     | 29              | 98%                             | 22            | 3%                               | 27             | 2%                                |
| 6     | 8               | 97%                             | 14            | 3%                               | 5              | 2%                                |
| 7     | 28              | 97%                             | 12            | 3%                               | 7              | 2%                                |
| 8     | 26              | 97%                             | 11            | 3%                               | 26             | 2%                                |
| 9     | 16              | 97%                             | 9             | 3%                               | 14             | 2%                                |
| 10    | 23              | 96%                             | 23            | 3%                               | 20             | 2%                                |
| 11    | 17              | 96%                             | 13            | 3%                               | 28             | 2%                                |
| 12    | 15              | 96%                             | 15            | 3%                               | 17             | 2%                                |
| 13    | 21              | 96%                             | 16            | 3%                               | 18             | 2%                                |
| 14    | 19              | 96%                             | 20            | 3%                               | 13             | 1%                                |
| 15    | 9               | 96%                             | 19            | 2%                               | 21             | 1%                                |
| 16    | 18              | 96%                             | 18            | 2%                               | 19             | 1%                                |
| 17    | 24              | 96%                             | 21            | 2%                               | 10             | 1%                                |
| 18    | 22              | 96%                             | 7             | 2%                               | 8              | 1%                                |
| 19    | 11              | 96%                             | 27            | 2%                               | 11             | 1%                                |
| 20    | 27              | 96%                             | 17            | 2%                               | 15             | 1%                                |
| 21    | 7               | 96%                             | 8             | 2%                               | 29             | 1%                                |
| 22    | 13              | 96%                             | 24            | 2%                               | 9              | 1%                                |
| 23    | 20              | 96%                             | 28            | 2%                               | 25             | 1%                                |
| 24    | 14              | 95%                             | 26            | 2%                               | 16             | 1%                                |
| 25    | 12              | 95%                             | 4             | 1%                               | 23             | 1%                                |
| 26    | 10              | 95%                             | 29            | 1%                               | 3              | 1%                                |
| 27    | 5               | 94%                             | 2             | 1%                               | 22             | 1%                                |
| 28    | 6               | 94%                             | 3             | 1%                               | 4              | 1%                                |
| 29    | 1               | 92%                             | 25            | 1%                               | 2              | 1%                                |
| State |                 | 96%                             |               | 2%                               |                | 1%                                |

Table 12 - EDUCATION - HIGHEST LEVEL OF ATTAINMENT

|       |          | Percent         |          | Population      |          | 5+ by H    |          |                 |          |                 |                  |                                       |
|-------|----------|-----------------|----------|-----------------|----------|------------|----------|-----------------|----------|-----------------|------------------|---------------------------------------|
|       |          | rereem          | uge or   | Горинин         |          | ee Figures |          |                 | aucutioi | iai Attairi     | meme             |                                       |
| Rank  |          | n School<br>oma |          | School<br>duate |          | College    | Asso     | ciate's<br>gree |          | nelor's<br>gree | Doctor<br>Profes | ter's,<br>rate, or<br>ssional<br>gree |
|       | District | Percent         | District | Percent         | District | Percent    | District | Percent         | District | Percent         | District         | Percent                               |
| 1     | 1        | 25%             | 5        | 35%             | 29       | 30%        | 7        | 12%             | 4        | 30%             | 4                | 22%                                   |
| 2     | 5        | 18%             | 12       | 34%             | 13       | 30%        | 13       | 12%             | 16       | 29%             | 2                | 20%                                   |
| 3     | 3        | 15%             | 1        | 33%             | 21       | 29%        | 10       | 11%             | 14       | 27%             | 16               | 15%                                   |
| 4     | 18       | 12%             | 20       | 33%             | 15       | 29%        | 20       | 11%             | 22       | 27%             | 14               | 13%                                   |
| 5     | 26       | 12%             | 24       | 33%             | 11       | 29%        | 15       | 11%             | 2        | 26%             | 25               | 13%                                   |
| 6     | 27       | 12%             | 28       | 31%             | 6        | 29%        | 14       | 11%             | 13       | 25%             | 9                | 13%                                   |
| 7     | 12       | 11%             | 17       | 31%             | 10       | 29%        | 27       | 11%             | 9        | 25%             | 22               | 12%                                   |
| 8     | 24       | 11%             | 6        | 30%             | 24       | 29%        | 12       | 10%             | 11       | 25%             | 23               | 12%                                   |
| 9     | 2        | 11%             | 26       | 29%             | 12       | 29%        | 6        | 10%             | 15       | 24%             | 8                | 11%                                   |
| 10    | 6        | 10%             | 19       | 28%             | 28       | 28%        | 22       | 10%             | 23       | 24%             | 26               | 10%                                   |
| 11    | 19       | 10%             | 27       | 28%             | 7        | 28%        | 21       | 10%             | 25       | 24%             | 11               | 10%                                   |
| 12    | 8        | 10%             | 21       | 28%             | 17       | 28%        | 18       | 10%             | 8        | 23%             | 15               | 10%                                   |
| 13    | 28       | 9%              | 3        | 27%             | 14       | 28%        | 11       | 10%             | 10       | 23%             | 13               | 9%                                    |
| 14    | 15       | 9%              | 18       | 27%             | 20       | 28%        | 24       | 10%             | 21       | 21%             | 10               | 9%                                    |
| 15    | 29       | 9%              | 29       | 27%             | 9        | 28%        | 16       | 9%              | 7        | 20%             | 29               | 9%                                    |
| 16    | 17       | 9%              | 7        | 23%             | 22       | 28%        | 17       | 9%              | 19       | 19%             | 19               | 8%                                    |
| 17    | 7        | 9%              | 10       | 23%             | 23       | 28%        | 29       | 9%              | 26       | 18%             | 7                | 8%                                    |
| 18    | 20       | 8%              | 8        | 22%             | 25       | 27%        | 23       | 9%              | 28       | 17%             | 18               | 8%                                    |
| 19    | 23       | 7%              | 11       | 21%             | 27       | 27%        | 5        | 9%              | 3        | 17%             | 27               | 8%                                    |
| 20    | 25       | 7%              | 9        | 21%             | 16       | 27%        | 8        | 9%              | 17       | 17%             | 3                | 7%                                    |
| 21    | 21       | 5%              | 25       | 21%             | 19       | 26%        | 19       | 9%              | 29       | 16%             | 21               | 7%                                    |
| 22    | 10       | 5%              | 23       | 21%             | 18       | 26%        | 9        | 8%              | 18       | 16%             | 28               | 7%                                    |
| 23    | 11       | 5%              | 22       | 19%             | 8        | 26%        | 25       | 8%              | 20       | 15%             | 17               | 6%                                    |
| 24    | 16       | 5%              | 13       | 19%             | 3        | 26%        | 28       | 8%              | 6        | 15%             | 6                | 6%                                    |
| 25    | 14       | 5%              | 15       | 16%             | 5        | 25%        | 3        | 7%              | 27       | 15%             | 24               | 5%                                    |
| 26    | 13       | 5%              | 14       | 16%             | 4        | 24%        | 1        | 7%              | 24       | 13%             | 20               | 5%                                    |
| 27    | 9        | 5%              | 16       | 15%             | 26       | 24%        | 26       | 7%              | 12       | 12%             | 12               | 4%                                    |
| 28    | 4        | 4%              | 2        | 14%             | 2        | 22%        | 2        | 7%              | 5        | 10%             | 1                | 3%                                    |
| 29    | 22       | 4%              | 4        | 13%             | 1        | 21%        | 4        | 6%              | 1        | 10%             | 5                | 3%                                    |
| State |          | 9%              |          | 25%             |          | 27%        |          | 9%              |          | 20%             |                  | 10%                                   |

Table 13 - BACHELOR'S DEGREE ATTAINMENT

|          |          |         | Percer   | ntage of | Populat  | ion in E |          | e Catego<br>ee Figures |            |         | a Bach   | elor's De | gree or  | Higher  |          |         |
|----------|----------|---------|----------|----------|----------|----------|----------|------------------------|------------|---------|----------|-----------|----------|---------|----------|---------|
| Rank     |          |         |          | М        | ale      |          | (5)      | ee rigures             | 15.1 (0 13 | 5.5)    |          | Fen       | nale     |         |          |         |
| <b>~</b> | 25-34    | Years   | 35-44    | Years    | 45-64    | Years    | 65+      | Years                  | 25-34      | Years   | 35-44    | 1 Years   | 45-64    | 4 Years | 65+      | Years   |
|          | District | Percent | District | Percent  | District | Percent  | District | Percent                | District   | Percent | District | Percent   | District | Percent | District | Percent |
| 1        | 4        | 50%     | 4        | 63%      | 4        | 57%      | 16       | 64%                    | 4          | 57%     | 4        | 56%       | 4        | 51%     | 16       | 34%     |
| 2        | 2        | 47%     | 14       | 50%      | 16       | 53%      | 4        | 51%                    | 2          | 47%     | 2        | 51%       | 2        | 49%     | 2        | 31%     |
| 3        | 22       | 42%     | 22       | 47%      | 14       | 53%      | 2        | 50%                    | 16         | 45%     | 9        | 41%       | 16       | 43%     | 4        | 30%     |
| 4        | 13       | 42%     | 13       | 47%      | 22       | 52%      | 15       | 48%                    | 23         | 39%     | 25       | 39%       | 25       | 35%     | 15       | 23%     |
| 5        | 16       | 39%     | 9        | 44%      | 9        | 50%      | 14       | 45%                    | 25         | 36%     | 14       | 39%       | 14       | 34%     | 25       | 22%     |
| 6        | 14       | 38%     | 11       | 44%      | 23       | 47%      | 22       | 44%                    | 9          | 35%     | 8        | 36%       | 9        | 34%     | 14       | 21%     |
| 7        | 23       | 36%     | 16       | 42%      | 2        | 46%      | 25       | 42%                    | 22         | 35%     | 16       | 36%       | 15       | 32%     | 8        | 20%     |
| 8        | 25       | 36%     | 23       | 41%      | 15       | 45%      | 23       | 41%                    | 8          | 34%     | 11       | 36%       | 8        | 32%     | 11       | 19%     |
| 9        | 11       | 35%     | 2        | 39%      | 8        | 44%      | 13       | 41%                    | 14         | 33%     | 22       | 34%       | 26       | 31%     | 23       | 19%     |
| 10       | 9        | 34%     | 21       | 39%      | 25       | 43%      | 29       | 38%                    | 11         | 33%     | 13       | 33%       | 22       | 31%     | 22       | 18%     |
| 11       | 15       | 34%     | 15       | 37%      | 10       | 38%      | 9        | 37%                    | 15         | 32%     | 23       | 32%       | 23       | 29%     | 29       | 18%     |
| 12       | 10       | 33%     | 10       | 37%      | 11       | 38%      | 8        | 36%                    | 13         | 31%     | 26       | 31%       | 11       | 29%     | 9        | 17%     |
| 13       | 21       | 29%     | 7        | 36%      | 29       | 35%      | 7        | 35%                    | 10         | 31%     | 3        | 30%       | 10       | 26%     | 19       | 17%     |
| 14       | 8        | 27%     | 8        | 35%      | 26       | 35%      | 11       | 33%                    | 3          | 30%     | 21       | 29%       | 19       | 26%     | 7        | 16%     |
| 15       | 7        | 26%     | 19       | 35%      | 7        | 35%      | 18       | 33%                    | 7          | 27%     | 15       | 28%       | 3        | 24%     | 18       | 16%     |
| 16       | 3        | 22%     | 25       | 34%      | 21       | 34%      | 26       | 31%                    | 6          | 26%     | 10       | 27%       | 28       | 23%     | 3        | 15%     |
| 17       | 28       | 22%     | 26       | 34%      | 28       | 34%      | 17       | 30%                    | 27         | 25%     | 19       | 27%       | 18       | 23%     | 10       | 15%     |
| 18       | 19       | 21%     | 27       | 30%      | 18       | 34%      | 10       | 29%                    | 21         | 25%     | 7        | 26%       | 29       | 22%     | 13       | 14%     |
| 19       | 27       | 21%     | 3        | 28%      | 19       | 34%      | 19       | 28%                    | 19         | 23%     | 17       | 25%       | 17       | 21%     | 26       | 14%     |
| 20       | 26       | 20%     | 17       | 28%      | 13       | 33%      | 28       | 28%                    | 26         | 22%     | 18       | 23%       | 27       | 21%     | 28       | 13%     |
| 21       | 6        | 20%     | 18       | 27%      | 17       | 28%      | 3        | 25%                    | 17         | 22%     | 29       | 23%       | 6        | 20%     | 17       | 13%     |
| 22       | 17       | 19%     | 20       | 26%      | 27       | 25%      | 21       | 25%                    | 28         | 21%     | 27       | 21%       | 7        | 20%     | 24       | 12%     |
| 23       | 20       | 18%     | 28       | 26%      | 20       | 24%      | 20       | 25%                    | 18         | 21%     | 20       | 20%       | 13       | 19%     | 27       | 11%     |
| 24       | 18       | 17%     | 29       | 25%      | 24       | 24%      | 27       | 24%                    | 29         | 20%     | 28       | 19%       | 20       | 18%     | 1        | 11%     |
| 25       | 29       | 17%     | 6        | 24%      | 3        | 24%      | 6        | 23%                    | 20         | 20%     | 6        | 18%       | 21       | 18%     | 21       | 10%     |
| 26       | 24       | 16%     | 24       | 18%      | 6        | 24%      | 12       | 21%                    | 24         | 18%     | 24       | 16%       | 24       | 17%     | 20       | 10%     |
| 27       | 12       | 15%     | 12       | 16%      | 12       | 19%      | 24       | 21%                    | 12         | 17%     | 1        | 15%       | 12       | 16%     | 6        | 8%      |
| 28       | 5        | 13%     | 1        | 13%      | 5        | 15%      | 5        | 16%                    | 5          | 15%     | 12       | 13%       | 1        | 13%     | 5        | 8%      |
| 29       | 1        | 11%     | 5        | 12%      | 1        | 14%      | 1        | 15%                    | 1          | 11%     | 5        | 12%       | 5        | 12%     | 12       | 6%      |
| State    |          | 28%     |          | 34%      |          | 36%      |          | 34%                    |            | 29%     |          | 29%       |          | 27%     |          | 17%     |

Table 14 – VETERANS

|       | Percentage of Civilians in Each Age Category Who are Veterans |         |          |         |          |            |          |         |           |         |  |  |  |  |
|-------|---|---------|----------|---------|----------|------------|----------|---------|-----------|---------|--|--|--|--|
| Rank  |   |         | .ugc or  |         |          | 14.1 to 14 |          | are r   | e te tans |         |  |  |  |  |
| Ra    | 18-34   | Years   | 35-54    | Years   |          | l Years    |          | 1 Years | 75+       | Years   |  |  |  |  |
|       | District  | Percent | District | Percent | District | Percent    | District | Percent | District  | Percent |  |  |  |  |
| 1     | 21  | 5%      | 21       | 13%     | 20       | 27%        | 21       | 28%     | 13        | 44%     |  |  |  |  |
| 2     | 22  | 4%      | 20       | 13%     | 21       | 25%        | 22       | 27%     | 21        | 38%     |  |  |  |  |
| 3     | 20  | 3%      | 18       | 9%      | 1        | 23%        | 12       | 27%     | 22        | 37%     |  |  |  |  |
| 4     | 18  | 3%      | 22       | 9%      | 28       | 20%        | 14       | 25%     | 29        | 37%     |  |  |  |  |
| 5     | 3   | 3%      | 12       | 8%      | 3        | 20%        | 24       | 25%     | 28        | 35%     |  |  |  |  |
| 6     | 12  | 2%      | 19       | 7%      | 12       | 19%        | 10       | 24%     | 7         | 35%     |  |  |  |  |
| 7     | 17  | 2%      | 17       | 7%      | 19       | 19%        | 19       | 24%     | 23        | 35%     |  |  |  |  |
| 8     | 19  | 2%      | 3        | 6%      | 18       | 19%        | 26       | 24%     | 24        | 34%     |  |  |  |  |
| 9     | 28  | 2%      | 5        | 6%      | 17       | 19%        | 27       | 24%     | 4         | 34%     |  |  |  |  |
| 10    | 27  | 2%      | 1        | 6%      | 11       | 17%        | 20       | 23%     | 26        | 34%     |  |  |  |  |
| 11    | 10  | 2%      | 29       | 6%      | 29       | 17%        | 29       | 23%     | 20        | 33%     |  |  |  |  |
| 12    | 26  | 2%      | 11       | 6%      | 5        | 17%        | 2        | 23%     | 15        | 33%     |  |  |  |  |
| 13    | 8   | 2%      | 28       | 6%      | 13       | 17%        | 9        | 23%     | 19        | 33%     |  |  |  |  |
| 14    | 9   | 2%      | 2        | 6%      | 22       | 16%        | 18       | 22%     | 14        | 33%     |  |  |  |  |
| 15    | 7   | 2%      | 6        | 5%      | 27       | 16%        | 25       | 21%     | 25        | 33%     |  |  |  |  |
| 16    | 5   | 2%      | 24       | 5%      | 24       | 16%        | 11       | 21%     | 18        | 32%     |  |  |  |  |
| 17    | 2   | 2%      | 13       | 5%      | 25       | 16%        | 28       | 21%     | 17        | 32%     |  |  |  |  |
| 18    | 15  | 2%      | 8        | 5%      | 9        | 15%        | 23       | 21%     | 5         | 31%     |  |  |  |  |
| 19    | 29  | 2%      | 26       | 5%      | 10       | 15%        | 17       | 21%     | 27        | 31%     |  |  |  |  |
| 20    | 14  | 1%      | 23       | 5%      | 26       | 15%        | 16       | 21%     | 2         | 29%     |  |  |  |  |
| 21    | 6   | 1%      | 7        | 4%      | 6        | 15%        | 3        | 20%     | 16        | 29%     |  |  |  |  |
| 22    | 11  | 1%      | 10       | 4%      | 8        | 15%        | 8        | 20%     | 8         | 27%     |  |  |  |  |
| 23    | 13  | 1%      | 9        | 4%      | 2        | 14%        | 7        | 19%     | 6         | 25%     |  |  |  |  |
| 24    | 25  | 1%      | 27       | 4%      | 4        | 14%        | 6        | 19%     | 10        | 25%     |  |  |  |  |
| 25    | 4   | 1%      | 15       | 4%      | 23       | 14%        | 1        | 19%     | 1         | 25%     |  |  |  |  |
| 26    | 1   | 1%      | 25       | 4%      | 15       | 13%        | 5        | 19%     | 3         | 24%     |  |  |  |  |
| 27    | 24  | 1%      | 14       | 3%      | 7        | 13%        | 15       | 18%     | 11        | 24%     |  |  |  |  |
| 28    | 16  | 1%      | 16       | 3%      | 14       | 12%        | 4        | 18%     | 12        | 24%     |  |  |  |  |
| 29    | 23  | 0%      | 4        | 2%      | 16       | 11%        | 13       | 17%     | 9         | 23%     |  |  |  |  |
| State |   | 2%      |          | 6%      |          | 17%        |          | 22%     |           | 32%     |  |  |  |  |

**Table 15 – EMPLOYMENT BY INDUSTRY** 

|       | Percentage of Civilian Employed Workers Age 16+, by Industry of Employment |                  |          |         |          |          |          |             |          |         |               |                           |          |         |
|-------|--|------------------|----------|---------|----------|----------|----------|-------------|----------|---------|---------------|---------------------------|----------|---------|
|       |  |                  |          |         |          |          |          | 15.1 to 15. |          | ,       |               | ,                         |          |         |
| Rank  | Ag, Fo<br>Mining,<br>Hun   | Fishing,<br>ting |          | ruction |          | acturing |          | ale Trade   |          | Trade   | Wareh<br>Util | nsp.,<br>ousing,<br>ities |          | nation  |
|       | District   | Percent          | District | Percent | District | Percent  | District | Percent     | District | Percent | District      | Percent                   | District | Percent |
| 1     | 26   | 12%              | 29       | 13%     | 17       | 20%      | 1        | 4%          | 29       | 16%     | 1             | 7%                        | 14       | 4%      |
| 2     | 24   | 10%              | 1        | 11%     | 25       | 16%      | 14       | 4%          | 28       | 15%     | 23            | 7%                        | 16       | 4%      |
| 3     | 27   | 8%               | 13       | 10%     | 1        | 16%      | 9        | 4%          | 15       | 14%     | 6             | 7%                        | 8        | 3%      |
| 4     | 25   | 3%               | 28       | 10%     | 20       | 16%      | 6        | 4%          | 12       | 14%     | 12            | 7%                        | 3        | 3%      |
| 5     | 28   | 3%               | 27       | 10%     | 5        | 16%      | 10       | 4%          | 21       | 13%     | 5             | 7%                        | 1        | 3%      |
| 6     | 17   | 3%               | 7        | 10%     | 19       | 15%      | 12       | 4%          | 7        | 13%     | 10            | 6%                        | 10       | 3%      |
| 7     | 7  | 2%               | 11       | 10%     | 7        | 14%      | 5        | 4%          | 14       | 13%     | 24            | 6%                        | 5        | 3%      |
| 8     | 13   | 2%               | 24       | 10%     | 12       | 13%      | 3        | 3%          | 22       | 13%     | 26            | 6%                        | 15       | 3%      |
| 9     | 12   | 1%               | 5        | 9%      | 18       | 13%      | 11       | 3%          | 5        | 13%     | 17            | 6%                        | 2        | 3%      |
| 10    | 29   | 1%               | 26       | 9%      | 6        | 13%      | 19       | 3%          | 6        | 13%     | 11            | 6%                        | 11       | 3%      |
| 11    | 10   | 1%               | 20       | 9%      | 21       | 12%      | 8        | 3%          | 13       | 13%     | 28            | 5%                        | 6        | 3%      |
| 12    | 15   | 1%               | 6        | 9%      | 13       | 11%      | 7        | 3%          | 9        | 13%     | 3             | 5%                        | 13       | 3%      |
| 13    | 19   | 1%               | 10       | 8%      | 11       | 10%      | 22       | 3%          | 3        | 13%     | 29            | 5%                        | 25       | 3%      |
| 14    | 20   | 1%               | 14       | 8%      | 10       | 10%      | 13       | 3%          | 27       | 13%     | 27            | 5%                        | 9        | 3%      |
| 15    | 4  | 1%               | 15       | 8%      | 3        | 10%      | 20       | 3%          | 11       | 13%     | 4             | 5%                        | 23       | 3%      |
| 16    | 1  | 1%               | 3        | 8%      | 14       | 10%      | 23       | 3%          | 8        | 13%     | 9             | 5%                        | 22       | 2%      |
| 17    | 14   | 1%               | 17       | 8%      | 15       | 10%      | 15       | 3%          | 17       | 12%     | 22            | 5%                        | 7        | 2%      |
| 18    | 6  | 1%               | 19       | 8%      | 22       | 9%       | 4        | 3%          | 18       | 12%     | 21            | 5%                        | 12       | 2%      |
| 19    | 2  | 1%               | 12       | 8%      | 23       | 9%       | 27       | 3%          | 25       | 12%     | 20            | 5%                        | 19       | 2%      |
| 20    | 9  | 1%               | 18       | 7%      | 9        | 8%       | 18       | 3%          | 20       | 11%     | 8             | 4%                        | 17       | 2%      |
| 21    | 8  | 1%               | 8        | 7%      | 24       | 8%       | 28       | 2%          | 4        | 11%     | 2             | 4%                        | 27       | 2%      |
| 22    | 18   | 1%               | 9        | 7%      | 28       | 8%       | 21       | 2%          | 24       | 11%     | 18            | 4%                        | 24       | 2%      |
| 23    | 3  | 1%               | 21       | 7%      | 8        | 8%       | 29       | 2%          | 23       | 11%     | 19            | 4%                        | 26       | 2%      |
| 24    | 23   | 1%               | 23       | 7%      | 27       | 8%       | 2        | 2%          | 10       | 11%     | 13            | 4%                        | 4        | 2%      |
| 25    | 11   | 1%               | 25       | 6%      | 16       | 7%       | 24       | 2%          | 16       | 11%     | 7             | 3%                        | 29       | 2%      |
| 26    | 5  | 1%               | 4        | 5%      | 2        | 6%       | 17       | 2%          | 26       | 11%     | 14            | 3%                        | 18       | 1%      |
| 27    | 21   | 1%               | 22       | 5%      | 4        | 6%       | 26       | 2%          | 19       | 10%     | 25            | 3%                        | 28       | 1%      |
| 28    | 22   | 1%               | 16       | 5%      | 29       | 5%       | 16       | 2%          | 1        | 10%     | 15            | 2%                        | 21       | 1%      |
| 29    | 16   | 0%               | 2        | 4%      | 26       | 4%       | 25       | 2%          | 2        | 9%      | 16            | 1%                        | 20       | 1%      |
| State |  | 2%               |          | 8%      |          | 11%      |          | 3%          |          | 12%     |               | 5%                        |          | 2%      |

Table 15 – EMPLOYMENT BY INDUSTRY (continued)

|       | Percentage of Civilian Employed Workers Age 16+, by Industry of Employment  (see Figures 15.1 to 15.6) |  |          |             |          |           |          |         |          |           |          |          |  |
|-------|--|--|----------|-------------|----------|-----------|----------|---------|----------|-----------|----------|----------|--|
|       |  | (see Figures 15.1 to 15.6)  Finance, Prof., Scientific, Educ., HIth Care, Insurance Real Mgmt Admin Public Rec. Accomm Public Other Services |          |             |          |           |          |         |          |           |          |          |  |
| Rank  | Fina   | ance.  | Prof., S | Scientific. |          |           |          |         |          |           |          |          |  |
| Rai   |  |  |          |             | •        |           |          |         |          |           | Other 9  | Services |  |
|       | Est  | tate   | Waste N  | Mgmt Svcs   | Socia    | l Assist. | Fo       | ood     | Admin    | istration |          |          |  |
|       | District   | Percent  | District |             | District | Percent   | District | Percent | District | Percent   | District | Percent  |  |
| 1     | 11   | 11%  | 4        | 15%         | 16       | 38%       | 26       | 15%     | 20       | 16%       | 5        | 5%       |  |
| 2     | 10   | 11%  | 15       | 15%         | 2        | 29%       | 2        | 13%     | 21       | 13%       | 16       | 5%       |  |
| 3     | 9  | 11%  | 2        | 14%         | 4        | 28%       | 28       | 11%     | 18       | 10%       | 12       | 5%       |  |
| 4     | 8  | 10%  | 14       | 14%         | 25       | 27%       | 29       | 11%     | 19       | 10%       | 1        | 5%       |  |
| 5     | 4  | 10%  | 3        | 14%         | 15       | 23%       | 16       | 10%     | 22       | 10%       | 14       | 5%       |  |
| 6     | 22   | 9%   | 8        | 13%         | 14       | 23%       | 3        | 10%     | 17       | 7%        | 29       | 5%       |  |
| 7     | 5  | 8%   | 9        | 13%         | 27       | 23%       | 18       | 10%     | 24       | 6%        | 23       | 5%       |  |
| 8     | 13   | 8%   | 13       | 12%         | 29       | 22%       | 1        | 9%      | 27       | 6%        | 10       | 5%       |  |
| 9     | 6  | 8%   | 23       | 12%         | 28       | 22%       | 8        | 9%      | 26       | 6%        | 9        | 5%       |  |
| 10    | 23   | 8%   | 10       | 12%         | 24       | 21%       | 23       | 9%      | 12       | 6%        | 15       | 5%       |  |
| 11    | 12   | 8%   | 22       | 12%         | 7        | 21%       | 24       | 9%      | 28       | 5%        | 24       | 5%       |  |
| 12    | 21   | 8%   | 11       | 12%         | 22       | 20%       | 19       | 9%      | 23       | 5%        | 6        | 5%       |  |
| 13    | 2  | 7%   | 12       | 11%         | 9        | 20%       | 5        | 9%      | 3        | 4%        | 13       | 5%       |  |
| 14    | 14   | 7%   | 16       | 11%         | 13       | 20%       | 27       | 8%      | 6        | 4%        | 8        | 5%       |  |
| 15    | 29   | 7%   | 6        | 11%         | 23       | 20%       | 25       | 8%      | 8        | 4%        | 19       | 5%       |  |
| 16    | 1  | 7%   | 1        | 10%         | 18       | 20%       | 15       | 8%      | 7        | 4%        | 3        | 5%       |  |
| 17    | 3  | 7%   | 18       | 10%         | 8        | 19%       | 9        | 7%      | 10       | 4%        | 22       | 5%       |  |
| 18    | 18   | 6%   | 21       | 10%         | 11       | 18%       | 4        | 7%      | 13       | 4%        | 4        | 4%       |  |
| 19    | 7  | 6%   | 7        | 9%          | 19       | 18%       | 7        | 7%      | 4        | 4%        | 2        | 4%       |  |
| 20    | 15   | 6%   | 19       | 9%          | 17       | 18%       | 21       | 7%      | 1        | 4%        | 11       | 4%       |  |
| 21    | 26   | 6%   | 5        | 9%          | 3        | 18%       | 22       | 7%      | 9        | 4%        | 7        | 4%       |  |
| 22    | 19   | 5%   | 26       | 9%          | 10       | 18%       | 10       | 6%      | 11       | 4%        | 27       | 4%       |  |
| 23    | 16   | 5%   | 29       | 9%          | 21       | 18%       | 17       | 6%      | 2        | 4%        | 28       | 4%       |  |
| 24    | 25   | 5%   | 25       | 9%          | 20       | 17%       | 12       | 6%      | 25       | 4%        | 21       | 4%       |  |
| 25    | 20   | 5%   | 20       | 8%          | 6        | 17%       | 6        | 6%      | 5        | 4%        | 25       | 4%       |  |
| 26    | 28   | 5%   | 28       | 7%          | 26       | 16%       | 14       | 6%      | 14       | 4%        | 26       | 4%       |  |
| 27    | 17   | 4%   | 27       | 7%          | 12       | 15%       | 20       | 6%      | 15       | 3%        | 17       | 3%       |  |
| 28    | 27   | 4%   | 17       | 7%          | 5        | 13%       | 13       | 6%      | 29       | 3%        | 18       | 3%       |  |
| 29    | 24   | 3%   | 24       | 6%          | 1        | 12%       | 11       | 5%      | 16       | 2%        | 20       | 3%       |  |
| State |  | 7%   |          | 11%         |          | 21%       |          | 8%      |          | 6%        |          | 4%       |  |

Table 16 – MEANS OF TRANSPORTATION TO WORK

|         | Percentage of Workers Age 16+, by Means of Transportation to Work |                   |         |         |          |                    |          |                   |           |          |          |                |
|---------|---|-------------------|---------|---------|----------|--------------------|----------|-------------------|-----------|----------|----------|----------------|
| ~       |   | Pe                | rcentag | e of Wo |          |                    |          |                   | portation | on to Wo | ork      |                |
| Rank    | Morks   | t Homo            | Drive   | Alone   |          | ee Figures<br>Pool | _        |                   | Malk      | or Bike  | O+       | hor            |
| <u></u> | District  | t Home<br>Percent | Drive   | Percent | District | Percent            | District | ransport. Percent | District  | Percent  | District | her<br>Percent |
| 1       | 14  | 8%                | 20      | 82%     | 1        | 18%                | 2        | 8%                | 16        | 19%      | 23       | 2%             |
| 2       | 13  | 8%                | 10      | 80%     | 12       | 17%                | 3        | 5%                | 2         | 11%      | 2        | 2%             |
| 3       | 26  | 7%                | 21      | 80%     | 17       | 16%                | 16       | 4%                | 25        | 8%       | 17       | 1%             |
| 4       | 11  | 7%                | 9       | 80%     | 24       | 15%                | 8        | 4%                | 28        | 6%       | 24       | 1%             |
| 5       | 9   | 7%                | 11      | 80%     | 7        | 15%                | 23       | 3%                | 24        | 5%       | 20       | 1%             |
| 6       | 24  | 6%                | 22      | 79%     | 28       | 14%                | 1        | 3%                | 27        | 5%       | 18       | 1%             |
| 7       | 10  | 6%                | 19      | 79%     | 6        | 14%                | 22       | 3%                | 3         | 4%       | 7        | 1%             |
| 8       | 25  | 5%                | 5       | 79%     | 5        | 14%                | 4        | 3%                | 26        | 4%       | 26       | 1%             |
| 9       | 4   | 5%                | 4       | 79%     | 29       | 14%                | 5        | 3%                | 4         | 4%       | 4        | 1%             |
| 10      | 17  | 5%                | 6       | 78%     | 15       | 14%                | 18       | 3%                | 8         | 3%       | 12       | 1%             |
| 11      | 15  | 5%                | 18      | 78%     | 27       | 13%                | 9        | 3%                | 18        | 3%       | 29       | 1%             |
| 12      | 16  | 5%                | 8       | 78%     | 16       | 13%                | 21       | 2%                | 17        | 3%       | 28       | 1%             |
| 13      | 7   | 5%                | 29      | 77%     | 3        | 13%                | 15       | 2%                | 15        | 3%       | 25       | 1%             |
| 14      | 29  | 5%                | 14      | 77%     | 19       | 12%                | 12       | 2%                | 29        | 2%       | 1        | 1%             |
| 15      | 23  | 5%                | 23      | 77%     | 13       | 12%                | 25       | 2%                | 7         | 2%       | 5        | 1%             |
| 16      | 27  | 5%                | 13      | 76%     | 20       | 12%                | 6        | 2%                | 14        | 2%       | 27       | 1%             |
| 17      | 22  | 5%                | 7       | 76%     | 25       | 12%                | 10       | 2%                | 23        | 2%       | 22       | 1%             |
| 18      | 28  | 5%                | 27      | 76%     | 18       | 12%                | 14       | 2%                | 9         | 2%       | 11       | 1%             |
| 19      | 19  | 5%                | 12      | 76%     | 26       | 11%                | 13       | 2%                | 1         | 2%       | 13       | 1%             |
| 20      | 2   | 4%                | 15      | 75%     | 23       | 11%                | 19       | 2%                | 5         | 2%       | 3        | 1%             |
| 21      | 8   | 4%                | 26      | 75%     | 21       | 11%                | 11       | 1%                | 6         | 1%       | 19       | 1%             |
| 22      | 21  | 4%                | 28      | 74%     | 8        | 11%                | 20       | 1%                | 11        | 1%       | 9        | 1%             |
| 23      | 6   | 3%                | 3       | 74%     | 2        | 11%                | 17       | 1%                | 21        | 1%       | 10       | 1%             |
| 24      | 18  | 3%                | 1       | 73%     | 22       | 11%                | 7        | 1%                | 22        | 1%       | 14       | 1%             |
| 25      | 12  | 3%                | 17      | 73%     | 14       | 10%                | 26       | 1%                | 19        | 1%       | 15       | 1%             |
| 26      | 3   | 3%                | 24      | 72%     | 10       | 10%                | 29       | 1%                | 12        | 1%       | 21       | 1%             |
| 27      | 20  | 3%                | 25      | 71%     | 11       | 10%                | 27       | 0%                | 13        | 1%       | 8        | 1%             |
| 28      | 1   | 2%                | 2       | 65%     | 9        | 8%                 | 28       | 0%                | 20        | 1%       | 16       | 1%             |
| 29      | 5   | 2%                | 16      | 59%     | 4        | 8%                 | 24       | 0%                | 10        | 1%       | 6        | 1%             |
| State   |   | 5%                |         | 76%     |          | 12%                |          | 2%                |           | 4%       |          | 1%             |

Table 17 – TRAVEL TIME TO WORK

|          | Perce        | ntage of     | f Worke  | rs Age 1 | 6+ Who   | Do Not \   | Work at  | Home, b | v Trave  | Time    |
|----------|--------------|--------------|----------|----------|----------|------------|----------|---------|----------|---------|
| Rank     |              |              |          |          |          | 17.1 to 17 |          | ,       | ,        |         |
| Ra       | 0-14 N       |              | ו 15-29  | Minutes  | 30-44    | Minutes    | 45-59    | Minutes | 60+ N    | linutes |
|          | District     | Percent      | District | Percent  | District | Percent    | District | Percent | District | Percent |
| 1        | 25           | 59%          | 6        | 53%      | 13       | 30%        | 13       | 14%     | 24       | 8%      |
| 2        | 24           | 58%          | 5        | 53%      | 10       | 29%        | 12       | 10%     | 21       | 7%      |
| 3        | 28           | 56%          | 4        | 52%      | 11       | 27%        | 21       | 8%      | 26       | 7%      |
| 4        | 16           | 52%          | 3        | 50%      | 12       | 26%        | 22       | 8%      | 7        | 7%      |
| 5        | 27           | 51%          | 8        | 49%      | 9        | 22%        | 17       | 8%      | 17       | 6%      |
| 6        | 26           | 50%          | 20       | 49%      | 17       | 20%        | 10       | 7%      | 20       | 6%      |
| 7        | 15           | 49%          | 1        | 48%      | 5        | 19%        | 18       | 6%      | 19       | 6%      |
| 8        | 29           | 47%          | 2        | 45%      | 23       | 19%        | 20       | 6%      | 13       | 6%      |
| 9        | 18           | 37%          | 9        | 44%      | 14       | 19%        | 14       | 6%      | 18       | 6%      |
| 10       | 7            | 37%          | 23       | 43%      | 22       | 19%        | 19       | 6%      | 27       | 6%      |
| 11       | 17           | 36%          | 10       | 41%      | 1        | 18%        | 26       | 6%      | 12       | 6%      |
| 12       | 2            | 36%          | 11       | 40%      | 6        | 18%        | 11       | 5%      | 1        | 5%      |
| 13       | 14           | 34%          | 7        | 39%      | 21       | 18%        | 1        | 4%      | 14       | 5%      |
| 14       | 21           | 33%          | 19       | 39%      | 19       | 17%        | 15       | 4%      | 22       | 5%      |
| 15       | 19           | 32%          | 29       | 38%      | 8        | 16%        | 27       | 4%      | 28       | 4%      |
| 16       | 4            | 32%          | 18       | 38%      | 26       | 14%        | 7        | 4%      | 10       | 4%      |
| 17       | 22           | 32%          | 22       | 37%      | 3        | 14%        | 5        | 4%      | 5        | 4%      |
| 18       | 23           | 31%          | 12       | 37%      | 7        | 13%        | 6        | 4%      | 15       | 4%      |
| 19       | 3            | 30%          | 14       | 37%      | 18       | 13%        | 24       | 4%      | 25       | 4%      |
| 20       | 8            | 28%          | 21       | 35%      | 2        | 13%        | 9        | 4%      | 3        | 3%      |
| 21       | 9            | 27%          | 16       | 35%      | 20       | 12%        | 2        | 4%      | 11       | 3%      |
| 22       | 20           | 26%          | 15       | 34%      | 4        | 12%        | 8        | 3%      | 6        | 3%      |
| 23       | 1            | 25%          | 13       | 32%      | 27       | 11%        | 23       | 3%      | 16       | 3%      |
| 24       | 11           | 24%          | 17       | 29%      | 28       | 9%         | 28       | 3%      | 2        | 3%      |
| 25       | 6            | 22%          | 25       | 28%      | 15       | 9%         | 3        | 3%      | 9        | 3%      |
| 26       | 12           | 21%          | 27       | 28%      | 24       | 9%         | 16       | 3%      | 29       | 3%      |
| 27       | 5            | 21%          | 28       | 27%      | 29       | 9%         | 29       | 2%      | 8        | 3%      |
| 28       | 10           | 19%          | 26       | 23%      | 16       | 7%         | 25       | 2%      | 23       | 3%      |
| 29       | 13           | 19%          | 24       | 22%      | 25       | 7%         | 4        | 2%      | 4        | 2%      |
| State    |              | 35%          |          | 39%      |          | 16%        |          | 5%      |          | 5%      |
| Dod line | indicator of | tate average |          |          |          |            |          |         |          |         |

Table 18 – SOURCES OF HOUSEHOLD INCOME

|       | Percentage of Aggregate Household Income, by Source (see Figures 18.1 to 18.3) Interest, |          |          |          |          |                          |          |            |            |                 |          |                  |          |         |          |         |
|-------|--|----------|----------|----------|----------|--------------------------|----------|------------|------------|-----------------|----------|------------------|----------|---------|----------|---------|
| ~     |  |          |          |          |          |                          | (se      | ee Figures | 18.1 to 18 | 3.3)            |          |                  |          |         |          |         |
| Rank  | Wage o   | r Salary | Self-em  | oloyment | Divid    | rest,<br>ends,<br>Rental | Social   | Security   |            | mental<br>urity |          | Public<br>stance | Retire   | ement   | Ot       | her     |
|       | District   | Percent  | District | Percent  | District | Percent                  | District | Percent    | District   | Percent         | District | Percent          | District | Percent | District | Percent |
| 1     | 12   | 88%      | 26       | 8%       | 2        | 10%                      | 29       | 10%        | 27         | 1%              | 1        | 0%               | 29       | 10%     | 29       | 3%      |
| 2     | 21   | 86%      | 14       | 7%       | 4        | 8%                       | 24       | 9%         | 24         | 1%              | 3        | 0%               | 20       | 9%      | 24       | 3%      |
| 3     | 13   | 86%      | 28       | 7%       | 14       | 7%                       | 28       | 8%         | 3          | 1%              | 5        | 0%               | 28       | 8%      | 20       | 2%      |
| 4     | 10   | 86%      | 2        | 7%       | 9        | 6%                       | 27       | 7%         | 19         | 1%              | 28       | 0%               | 18       | 7%      | 27       | 2%      |
| 5     | 6  | 85%      | 11       | 6%       | 16       | 6%                       | 8        | 6%         | 18         | 0%              | 19       | 0%               | 19       | 7%      | 28       | 2%      |
| 6     | 1  | 84%      | 25       | 6%       | 29       | 6%                       | 5        | 6%         | 1          | 0%              | 21       | 0%               | 22       | 6%      | 8        | 2%      |
| 7     | 11   | 84%      | 9        | 6%       | 26       | 6%                       | 3        | 6%         | 5          | 0%              | 27       | 0%               | 24       | 6%      | 19       | 2%      |
| 8     | 5  | 83%      | 23       | 6%       | 15       | 6%                       | 4        | 6%         | 17         | 0%              | 8        | 0%               | 17       | 6%      | 26       | 2%      |
| 9     | 3  | 82%      | 29       | 6%       | 28       | 5%                       | 17       | 5%         | 2          | 0%              | 7        | 0%               | 23       | 5%      | 15       | 2%      |
| 10    | 7  | 81%      | 24       | 6%       | 25       | 5%                       | 16       | 5%         | 7          | 0%              | 17       | 0%               | 25       | 5%      | 21       | 2%      |
| 11    | 17   | 80%      | 7        | 6%       | 18       | 5%                       | 23       | 5%         | 15         | 0%              | 20       | 0%               | 27       | 5%      | 18       | 2%      |
| 12    | 20   | 80%      | 4        | 6%       | 8        | 5%                       | 18       | 5%         | 16         | 0%              | 4        | 0%               | 21       | 5%      | 17       | 2%      |
| 13    | 19   | 79%      | 8        | 5%       | 22       | 4%                       | 15       | 5%         | 28         | 0%              | 12       | 0%               | 4        | 5%      | 5        | 2%      |
| 14    | 22   | 78%      | 22       | 5%       | 24       | 4%                       | 25       | 5%         | 26         | 0%              | 15       | 0%               | 16       | 5%      | 22       | 2%      |
| 15    | 9  | 78%      | 16       | 5%       | 27       | 4%                       | 1        | 5%         | 8          | 0%              | 18       | 0%               | 8        | 5%      | 16       | 2%      |
| 16    | 23   | 78%      | 15       | 5%       | 23       | 4%                       | 2        | 5%         | 22         | 0%              | 2        | 0%               | 15       | 4%      | 1        | 2%      |
| 17    | 15   | 77%      | 13       | 5%       | 19       | 3%                       | 7        | 5%         | 23         | 0%              | 22       | 0%               | 2        | 4%      | 7        | 2%      |
| 18    | 14   | 77%      | 10       | 5%       | 11       | 3%                       | 19       | 4%         | 21         | 0%              | 29       | 0%               | 14       | 4%      | 25       | 2%      |
| 19    | 8  | 76%      | 27       | 5%       | 7        | 3%                       | 26       | 4%         | 20         | 0%              | 16       | 0%               | 5        | 4%      | 2        | 2%      |
| 20    | 25   | 76%      | 18       | 4%       | 17       | 3%                       | 20       | 4%         | 12         | 0%              | 24       | 0%               | 26       | 4%      | 6        | 2%      |
| 21    | 18   | 76%      | 1        | 4%       | 10       | 3%                       | 14       | 4%         | 25         | 0%              | 6        | 0%               | 7        | 4%      | 12       | 2%      |
| 22    | 16   | 76%      | 3        | 4%       | 13       | 3%                       | 6        | 4%         | 29         | 0%              | 25       | 0%               | 3        | 4%      | 3        | 2%      |
| 23    | 26   | 76%      | 19       | 4%       | 3        | 3%                       | 9        | 4%         | 9          | 0%              | 23       | 0%               | 12       | 4%      | 9        | 2%      |
| 24    | 27   | 76%      | 6        | 3%       | 20       | 2%                       | 22       | 4%         | 13         | 0%              | 13       | 0%               | 1        | 4%      | 4        | 1%      |
| 25    | 4  | 74%      | 5        | 3%       | 6        | 2%                       | 12       | 3%         | 6          | 0%              | 14       | 0%               | 9        | 4%      | 23       | 1%      |
| 26    | 2  | 72%      | 17       | 3%       | 5        | 2%                       | 10       | 3%         | 14         | 0%              | 9        | 0%               | 6        | 3%      | 10       | 1%      |
| 27    | 24   | 72%      | 21       | 3%       | 1        | 1%                       | 21       | 3%         | 4          | 0%              | 11       | 0%               | 13       | 3%      | 14       | 1%      |
| 28    | 28   | 69%      | 12       | 3%       | 21       | 1%                       | 11       | 2%         | 10         | 0%              | 26       | 0%               | 11       | 3%      | 13       | 1%      |
| 29    | 29   | 65%      | 20       | 3%       | 12       | 1%                       | 13       | 2%         | 11         | 0%              | 10       | 0%               | 10       | 3%      | 11       | 1%      |
| State |  | 78%      |          | 5%       |          | 4%                       |          | 5%         |            | 0%              |          | 0%               |          | 5%      |          | 2%      |

**Table 19 – HOUSEHOLD INCOME** 

|       | Percentage of Households, by Household Income |         |          |         |          |         |          |         |          |                               |          |          |          |         |          |         |          |         |
|-------|---|---------|----------|---------|----------|---------|----------|---------|----------|-------------------------------|----------|----------|----------|---------|----------|---------|----------|---------|
|       |   |         |          |         |          | Perc    | entage   |         |          | a <b>s, by r</b><br>19.1 to 1 |          | ioia inc | ome      |         |          |         |          |         |
| ~     |   |         | \$15.    | 000 -   | \$30.    | 000 -   | \$45,    |         |          | 000 -                         |          | 000 -    | \$100    | ,000 -  | \$150    | ,000 -  |          |         |
| Rank  | < \$1   | 5,000   |          | ,999    |          | ,999    |          | ,999    |          | ,999                          |          | ,999     |          | 9,999   |          | 9,999   | \$200    | +000,   |
| 4     | <u>:</u>                                      | ent     | ij       | ent     | ict      | ent     | ij       | ent     | ict      | ent                           | ij       | ent      | <u>:</u> | ent     | ij       | ent     | ij       | ent     |
|       | District                                      | Percent | District | Percent | District | Percent | District | Percent | District | Percent                       | District | Percent  | District | Percent | District | Percent | District | Percent |
| 1     | 2   | 18%     | 16       | 23%     | 24       | 20%     | 7        | 18%     | 12       | 16%                           | 13       | 21%      | 11       | 25%     | 11       | 8%      | 9        | 7%      |
| 2     | 16  | 17%     | 25       | 21%     | 15       | 20%     | 29       | 18%     | 13       | 16%                           | 10       | 21%      | 10       | 23%     | 10       | 8%      | 4        | 7%      |
| 3     | 3   | 14%     | 1        | 19%     | 28       | 20%     | 12       | 18%     | 7        | 15%                           | 20       | 19%      | 9        | 22%     | 9        | 8%      | 14       | 6%      |
| 4     | 18  | 12%     | 2        | 19%     | 1        | 20%     | 28       | 18%     | 6        | 15%                           | 11       | 19%      | 14       | 21%     | 14       | 7%      | 11       | 6%      |
| 5     | 28  | 12%     | 3        | 18%     | 3        | 19%     | 13       | 18%     | 20       | 15%                           | 21       | 18%      | 22       | 20%     | 4        | 7%      | 26       | 6%      |
| 6     | 27  | 12%     | 28       | 18%     | 5        | 19%     | 5        | 17%     | 10       | 14%                           | 17       | 18%      | 4        | 18%     | 22       | 6%      | 22       | 5%      |
| 7     | 24  | 12%     | 24       | 18%     | 29       | 19%     | 20       | 17%     | 21       | 14%                           | 12       | 18%      | 13       | 17%     | 23       | 6%      | 2        | 5%      |
| 8     | 15  | 10%     | 27       | 17%     | 25       | 18%     | 17       | 17%     | 17       | 14%                           | 14       | 17%      | 6        | 16%     | 26       | 5%      | 10       | 5%      |
| 9     | 25  | 10%     | 29       | 17%     | 27       | 18%     | 6        | 16%     | 27       | 14%                           | 6        | 17%      | 23       | 16%     | 19       | 4%      | 23       | 4%      |
| 10    | 1   | 10%     | 15       | 16%     | 16       | 17%     | 19       | 16%     | 22       | 13%                           | 22       | 16%      | 21       | 16%     | 8        | 4%      | 8        | 4%      |
| 11    | 8   | 9%      | 18       | 15%     | 8        | 17%     | 3        | 16%     | 5        | 13%                           | 7        | 16%      | 26       | 14%     | 21       | 4%      | 19       | 3%      |
| 12    | 19  | 9%      | 5        | 15%     | 2        | 17%     | 15       | 16%     | 23       | 13%                           | 9        | 15%      | 20       | 14%     | 20       | 3%      | 16       | 3%      |
| 13    | 29  | 9%      | 8        | 14%     | 18       | 17%     | 24       | 15%     | 14       | 12%                           | 5        | 15%      | 8        | 13%     | 18       | 3%      | 18       | 3%      |
| 14    | 26  | 9%      | 19       | 13%     | 7        | 17%     | 23       | 15%     | 18       | 12%                           | 26       | 15%      | 19       | 12%     | 16       | 3%      | 15       | 3%      |
| 15    | 5   | 9%      | 17       | 12%     | 19       | 16%     | 25       | 15%     | 9        | 12%                           | 1        | 15%      | 12       | 12%     | 6        | 3%      | 13       | 2%      |
| 16    | 4   | 7%      | 26       | 12%     | 17       | 16%     | 8        | 15%     | 11       | 12%                           | 19       | 14%      | 17       | 12%     | 13       | 3%      | 29       | 2%      |
| 17    | 21  | 7%      | 7        | 12%     | 12       | 16%     | 1        | 14%     | 19       | 12%                           | 23       | 14%      | 7        | 12%     | 2        | 3%      | 25       | 2%      |
| 18    | 23  | 7%      | 20       | 12%     | 21       | 15%     | 18       | 14%     | 26       | 12%                           | 4        | 14%      | 18       | 11%     | 17       | 3%      | 17       | 2%      |
| 19    | 17  | 6%      | 12       | 11%     | 23       | 15%     | 21       | 14%     | 24       | 11%                           | 8        | 13%      | 15       | 11%     | 15       | 3%      | 6        | 2%      |
| 20    | 12  | 6%      | 23       | 11%     | 20       | 15%     | 26       | 14%     | 8        | 11%                           | 29       | 13%      | 5        | 10%     | 29       | 3%      | 27       | 2%      |
| 21    | 6   | 6%      | 6        | 11%     | 6        | 14%     | 27       | 14%     | 29       | 11%                           | 27       | 12%      | 27       | 9%      | 7        | 3%      | 21       | 1%      |
| 22    | 7   | 6%      | 4        | 11%     | 26       | 13%     | 22       | 13%     | 3        | 11%                           | 24       | 12%      | 25       | 9%      | 27       | 2%      | 28       | 1%      |
| 23    | 22  | 5%      | 21       | 10%     | 4        | 13%     | 4        | 13%     | 1        | 11%                           | 15       | 12%      | 24       | 9%      | 25       | 2%      | 7        | 1%      |
| 24    | 9   | 5%      | 9        | 9%      | 14       | 12%     | 2        | 13%     | 28       | 11%                           | 18       | 12%      | 29       | 9%      | 12       | 2%      | 24       | 1%      |
| 25    | 14  | 5%      | 22       | 8%      | 13       | 12%     | 9        | 12%     | 15       | 11%                           | 25       | 12%      | 1        | 8%      | 3        | 2%      | 3        | 1%      |
| 26    | 20  | 5%      | 14       | 8%      | 22       | 12%     | 10       | 11%     | 25       | 11%                           | 3        | 10%      | 2        | 8%      | 5        | 2%      | 20       | 1%      |
| 27    | 13  | 3%      | 13       | 8%      | 10       | 10%     | 11       | 11%     | 4        | 10%                           | 28       | 10%      | 28       | 8%      | 24       | 2%      | 5        | 1%      |
| 28    | 11  | 3%      | 11       | 7%      | 9        | 9%      | 16       | 11%     | 16       | 9%                            | 16       | 9%       | 16       | 8%      | 1        | 1%      | 1        | 1%      |
| 29    | 10  | 3%      | 10       | 6%      | 11       | 9%      | 14       | 11%     | 2        | 9%                            | 2        | 8%       | 3        | 8%      | 28       | 1%      | 12       | 1%      |
| State |   | 9%      |          | 14%     |          | 16%     |          | 15%     |          | 12%                           |          | 14%      |          | 13%     |          | 4%      |          | 3%      |

Table 20 – POVERTY

|       | Perc     | entage o |          | eholds in<br>ee Figures |         | r <b>ty, by Ho</b> u<br>20.3)   | ısehold  | Туре             |
|-------|----------|----------|----------|-------------------------|---------|---------------------------------|----------|------------------|
| Rank  |          |          |          | nily                    |         |                                 | Non      | family           |
| Ra    | Marrie   | d Couple | Male Ho  | useholder               |         | <sup>-</sup> emale<br>useholder |          | family<br>sehold |
|       | District | Percent  | District | Percent                 | Distric | ct Percent                      | District | Percent          |
| 1     | 14       | 56%      | 1        | 9%                      | 12      | 38%                             | 2        | 71%              |
| 2     | 11       | 52%      | 9        | 8%                      | 5       | 37%                             | 16       | 61%              |
| 3     | 10       | 50%      | 6        | 8%                      | 22      | 34%                             | 8        | 54%              |
| 4     | 13       | 45%      | 10       | 7%                      | 19      | 32%                             | 4        | 50%              |
| 5     | 7        | 42%      | 19       | 6%                      | 26      | 32%                             | 3        | 48%              |
| 6     | 25       | 38%      | 23       | 6%                      | 11      | 32%                             | 25       | 47%              |
| 7     | 28       | 38%      | 20       | 6%                      | 1       | 31%                             | 18       | 47%              |
| 8     | 15       | 37%      | 8        | 6%                      | 21      | 29%                             | 6        | 44%              |
| 9     | 29       | 37%      | 4        | 6%                      | 18      | 28%                             | 27       | 44%              |
| 10    | 17       | 37%      | 26       | 6%                      | 13      | 28%                             | 23       | 43%              |
| 11    | 24       | 34%      | 27       | 6%                      | 3       | 27%                             | 24       | 43%              |
| 12    | 9        | 33%      | 12       | 6%                      | 20      | 26%                             | 29       | 41%              |
| 13    | 1        | 32%      | 15       | 5%                      | 27      | 26%                             | 20       | 40%              |
| 14    | 23       | 31%      | 24       | 5%                      | 6       | 26%                             | 15       | 39%              |
| 15    | 21       | 31%      | 29       | 5%                      | 17      | 24%                             | 21       | 39%              |
| 16    | 22       | 29%      | 28       | 5%                      | 9       | 21%                             | 26       | 38%              |
| 17    | 12       | 29%      | 5        | 5%                      | 10      | 21%                             | 9        | 38%              |
| 18    | 5        | 29%      | 3        | 4%                      | 4       | 21%                             | 19       | 37%              |
| 19    | 16       | 29%      | 17       | 4%                      | 28      | 21%                             | 28       | 36%              |
| 20    | 20       | 27%      | 2        | 4%                      | 7       | 21%                             | 17       | 35%              |
| 21    | 27       | 25%      | 7        | 4%                      | 14      | 19%                             | 22       | 35%              |
| 22    | 8        | 24%      | 18       | 3%                      | 23      | 19%                             | 7        | 33%              |
| 23    | 26       | 24%      | 13       | 3%                      | 15      | 18%                             | 5        | 30%              |
| 24    | 19       | 24%      | 14       | 3%                      | 24      | 18%                             | 1        | 28%              |
| 25    | 4        | 23%      | 22       | 2%                      | 29      | 18%                             | 12       | 27%              |
| 26    | 6        | 22%      | 16       | 2%                      | 8       | 16%                             | 13       | 24%              |
| 27    | 18       | 22%      | 25       | 2%                      | 25      | 12%                             | 10       | 22%              |
| 28    | 3        | 21%      | 21       | 2%                      | 2       | 11%                             | 14       | 22%              |
| 29    | 2        | 14%      | 11       | 0%                      | 16      | 8%                              | 11       | 16%              |
| State |          | 29%      |          | 5%                      |         | 22%                             |          | 44%              |

Table 21 – FOOD STAMPS BY POVERTY STATUS

|       | Perc     | entage o         | f House  | holds, by  | / Povert   | y and Re | ceipt of           | Food    |
|-------|----------|------------------|----------|------------|------------|----------|--------------------|---------|
|       |          |                  |          |            | mps        |          |                    |         |
| Rank  |          | In Do            | <u> </u> | ee Figures | 21.1 to 21 |          | Dovortv            |         |
| Ra    | Receiv   | In Po<br>ed Food |          | Receive    | Receiv     | ed Food  | Poverty<br>Did Not | Receive |
|       |          | mps              |          | Stamps     |            | mps      |                    | Stamps  |
|       | District | Percent          | District | Percent    | District   | Percent  | District           | Percent |
| 1     | 1        | 6%               | 16       | 25%        | 1          | 5%       | 11                 | 95%     |
| 2     | 18       | 6%               | 2        | 12%        | 27         | 5%       | 10                 | 94%     |
| 3     | 3        | 5%               | 28       | 11%        | 5          | 5%       | 9                  | 93%     |
| 4     | 27       | 5%               | 25       | 11%        | 3          | 4%       | 14                 | 92%     |
| 5     | 2        | 5%               | 15       | 10%        | 24         | 4%       | 13                 | 92%     |
| 6     | 28       | 5%               | 24       | 9%         | 18         | 4%       | 22                 | 91%     |
| 7     | 19       | 5%               | 3        | 8%         | 12         | 4%       | 4                  | 91%     |
| 8     | 25       | 4%               | 1        | 8%         | 15         | 4%       | 20                 | 91%     |
| 9     | 21       | 4%               | 18       | 7%         | 7          | 4%       | 23                 | 91%     |
| 10    | 24       | 4%               | 5        | 7%         | 19         | 3%       | 6                  | 90%     |
| 11    | 5        | 4%               | 27       | 7%         | 28         | 3%       | 17                 | 90%     |
| 12    | 15       | 4%               | 26       | 7%         | 21         | 3%       | 7                  | 89%     |
| 13    | 7        | 3%               | 8        | 6%         | 2          | 3%       | 29                 | 88%     |
| 14    | 26       | 3%               | 29       | 6%         | 6          | 3%       | 12                 | 88%     |
| 15    | 16       | 3%               | 19       | 6%         | 20         | 3%       | 21                 | 88%     |
| 16    | 17       | 3%               | 4        | 5%         | 8          | 3%       | 8                  | 88%     |
| 17    | 29       | 3%               | 6        | 5%         | 25         | 3%       | 26                 | 88%     |
| 18    | 12       | 3%               | 12       | 5%         | 16         | 3%       | 19                 | 86%     |
| 19    | 8        | 3%               | 23       | 5%         | 13         | 3%       | 5                  | 85%     |
| 20    | 22       | 3%               | 17       | 5%         | 26         | 3%       | 27                 | 84%     |
| 21    | 23       | 2%               | 20       | 5%         | 29         | 3%       | 24                 | 83%     |
| 22    | 6        | 2%               | 7        | 4%         | 22         | 2%       | 18                 | 83%     |
| 23    | 4        | 2%               | 21       | 4%         | 14         | 2%       | 15                 | 83%     |
| 24    | 20       | 2%               | 9        | 4%         | 17         | 2%       | 25                 | 82%     |
| 25    | 14       | 1%               | 14       | 4%         | 23         | 2%       | 3                  | 82%     |
| 26    | 13       | 1%               | 13       | 4%         | 10         | 2%       | 28                 | 81%     |
| 27    | 9        | 1%               | 22       | 4%         | 4          | 2%       | 1                  | 80%     |
| 28    | 10       | 1%               | 11       | 3%         | 9          | 1%       | 2                  | 79%     |
| 29    | 11       | 1%               | 10       | 3%         | 11         | 1%       | 16                 | 69%     |
| State |          | 3%               |          | 7%         |            | 3%       |                    | 87%     |

Table 22 – FOOD STAMPS AND CASH PUBLIC ASSISTANCE

|       | Percent  | age of Househ                | olds Receiving                 | g, or Not |
|-------|----------|------------------------------|--------------------------------|-----------|
|       |          | Food Stamps                  |                                |           |
| Rank  |          |                              | 22.1 to 22.3)                  |           |
| ~     |          | Stamps or Cash<br>Assistance | Did Not Receive<br>Cash Public | •         |
|       | District | Percent                      | District                       | Percent   |
| 1     | 1        | 12%                          | 11                             | 98%       |
| 2     | 3        | 11%                          | 9                              | 97%       |
| 3     | 27       | 10%                          | 10                             | 96%       |
| 4     | 18       | 10%                          | 4                              | 96%       |
| 5     | 5        | 9%                           | 14                             | 96%       |
| 6     | 28       | 9%                           | 13                             | 95%       |
| 7     | 2        | 9%                           | 23                             | 95%       |
| 8     | 19       | 9%                           | 20                             | 95%       |
| 9     | 24       | 9%                           | 6                              | 95%       |
| 10    | 15       | 9%                           | 22                             | 94%       |
| 11    | 21       | 8%                           | 17                             | 94%       |
| 12    | 25       | 8%                           | 26                             | 94%       |
| 13    | 12       | 8%                           | 16                             | 94%       |
| 14    | 7        | 8%                           | 29                             | 94%       |
| 15    | 8        | 6%                           | 8                              | 94%       |
| 16    | 29       | 6%                           | 7                              | 92%       |
| 17    | 16       | 6%                           | 12                             | 92%       |
| 18    | 26       | 6%                           | 25                             | 92%       |
| 19    | 17       | 6%                           | 21                             | 92%       |
| 20    | 22       | 6%                           | 15                             | 91%       |
| 21    | 6        | 5%                           | 24                             | 91%       |
| 22    | 20       | 5%                           | 19                             | 91%       |
| 23    | 23       | 5%                           | 2                              | 91%       |
| 24    | 13       | 5%                           | 28                             | 91%       |
| 25    | 14       | 4%                           | 5                              | 91%       |
| 26    | 4        | 4%                           | 18                             | 90%       |
| 27    | 10       | 4%                           | 27                             | 90%       |
| 28    | 9        | 3%                           | 3                              | 89%       |
| 29    | 11       | 2%                           | 1                              | 88%       |
| State |          | 7%                           |                                | 93%       |

## **Table 23 – HOUSING**

|           |             |         |          |         | P        | ercenta | _        |            |          | Type of | Structu  | re      |          |         |          |         |
|-----------|-------------|---------|----------|---------|----------|---------|----------|------------|----------|---------|----------|---------|----------|---------|----------|---------|
| Rank      | Hoi         | ISA     | Ho       | ouse    |          |         |          | ee Figures |          |         |          |         |          |         | Boa      | t, RV,  |
| <u>8</u>  | Deta        |         |          | iched   | 2-4      | Apts    | 5-19     | Apts       | 20-4     | 9 Apts  | 50+      | Apts    | Mobile   | e Home  |          | , etc.  |
|           | District    | Percent | District | Percent | District | Percent | District | Percent    | District | Percent | District | Percent | District | Percent | District | Percent |
| 1         | 14          | 86%     | 7        | 10%     | 25       | 17%     | 16       | 21%        | 2        | 13%     | 2        | 15%     | 27       | 14%     | 28       | 0%      |
| 2         | 13          | 85%     | 15       | 10%     | 15       | 15%     | 3        | 20%        | 16       | 10%     | 3        | 6%      | 24       | 9%      | 27       | 0%      |
| 3         | 9           | 85%     | 16       | 9%      | 2        | 15%     | 8        | 17%        | 3        | 8%      | 15       | 4%      | 28       | 9%      | 29       | 0%      |
| 4         | 20          | 85%     | 8        | 9%      | 3        | 14%     | 2        | 15%        | 8        | 7%      | 26       | 4%      | 26       | 9%      | 11       | 0%      |
| 5         | 10          | 84%     | 11       | 8%      | 18       | 14%     | 15       | 13%        | 21       | 5%      | 16       | 4%      | 1        | 7%      | 21       | 0%      |
| 6         | 17          | 83%     | 3        | 8%      | 16       | 14%     | 1        | 10%        | 6        | 4%      | 18       | 3%      | 21       | 5%      | 24       | 0%      |
| 7         | 24          | 83%     | 29       | 7%      | 1        | 10%     | 5        | 9%         | 15       | 4%      | 8        | 3%      | 29       | 5%      | 23       | 0%      |
| 8         | 11          | 83%     | 6        | 7%      | 23       | 9%      | 6        | 8%         | 1        | 4%      | 9        | 3%      | 17       | 5%      | 25       | 0%      |
| 9         | 12          | 80%     | 18       | 7%      | 4        | 9%      | 23       | 8%         | 18       | 3%      | 1        | 2%      | 20       | 4%      | 26       | 0%      |
| 10        | 22          | 79%     | 4        | 7%      | 28       | 8%      | 29       | 8%         | 25       | 3%      | 6        | 2%      | 25       | 4%      | 17       | 0%      |
| 11        | 7           | 75%     | 10       | 6%      | 8        | 8%      | 26       | 8%         | 9        | 3%      | 4        | 2%      | 5        | 4%      | 12       | 0%      |
| 12        | 6           | 75%     | 13       | 6%      | 19       | 8%      | 18       | 8%         | 23       | 3%      | 29       | 1%      | 19       | 4%      | 13       | 0%      |
| 13        | 21          | 75%     | 14       | 6%      | 29       | 7%      | 21       | 7%         | 12       | 3%      | 5        | 1%      | 22       | 4%      | 4        | 0%      |
| 14        | 19          | 74%     | 12       | 6%      | 26       | 7%      | 25       | 7%         | 5        | 3%      | 10       | 1%      | 3        | 4%      | 16       | 0%      |
| 15        | 4           | 73%     | 23       | 5%      | 27       | 6%      | 19       | 7%         | 4        | 3%      | 21       | 1%      | 7        | 3%      | 19       | 0%      |
| 16        | 5           | 72%     | 19       | 5%      | 7        | 6%      | 4        | 7%         | 28       | 2%      | 23       | 1%      | 12       | 3%      | 7        | 0%      |
| 17        | 23          | 72%     | 28       | 5%      | 5        | 5%      | 28       | 6%         | 10       | 2%      | 19       | 1%      | 15       | 3%      | 2        | 0%      |
| 18        | 27          | 72%     | 22       | 5%      | 14       | 5%      | 11       | 6%         | 29       | 2%      | 25       | 1%      | 6        | 2%      | 3        | 0%      |
| 19        | 29          | 69%     | 26       | 5%      | 17       | 5%      | 22       | 5%         | 26       | 2%      | 22       | 1%      | 18       | 2%      | 20       | 0%      |
| 20        | 28          | 68%     | 5        | 5%      | 22       | 5%      | 7        | 4%         | 22       | 2%      | 11       | 1%      | 8        | 2%      | 1        | 0%      |
| 21        | 26          | 66%     | 1        | 5%      | 20       | 4%      | 13       | 4%         | 20       | 1%      | 28       | 1%      | 23       | 2%      | 5        | 0%      |
| 22        | 18          | 63%     | 25       | 5%      | 21       | 4%      | 10       | 4%         | 19       | 1%      | 13       | 1%      | 9        | 1%      | 6        | 0%      |
| 23        | 1           | 63%     | 27       | 4%      | 12       | 4%      | 12       | 4%         | 7        | 1%      | 20       | 1%      | 4        | 1%      | 8        | 0%      |
| 24        | 25          | 62%     | 17       | 3%      | 24       | 3%      | 9        | 4%         | 24       | 1%      | 12       | 0%      | 10       | 1%      | 9        | 0%      |
| 25        | 8           | 55%     | 2        | 3%      | 13       | 3%      | 17       | 3%         | 11       | 1%      | 27       | 0%      | 14       | 1%      | 10       | 0%      |
| 26        | 15          | 53%     | 9        | 3%      | 6        | 2%      | 27       | 3%         | 27       | 1%      | 7        | 0%      | 11       | 1%      | 14       | 0%      |
| 27        | 16          | 43%     | 20       | 3%      | 9        | 2%      | 24       | 2%         | 13       | 0%      | 17       | 0%      | 16       | 1%      | 15       | 0%      |
| 28        | 3           | 41%     | 21       | 2%      | 10       | 2%      | 20       | 2%         | 17       | 0%      | 14       | 0%      | 2        | 0%      | 18       | 0%      |
| 29        | 2           | 39%     | 24       | 1%      | 11       | 2%      | 14       | 1%         | 14       | 0%      | 24       | 0%      | 13       | 0%      | 22       | 0%      |
| State     |             | 69%     |          | 6%      |          | 8%      |          | 8%         |          | 3%      |          | 2%      |          | 4%      |          | 0%      |
| Dood Base | indicates s |         |          |         |          |         |          |            |          |         |          |         |          |         |          |         |

Red line indicates state average.

Bracketed districts indicate districts that are tied in rank.

**Table 24 – HOME OWNERSHIP** 

|       | Percentage | of Occupied         | Housing Units | s, by Owned         |
|-------|------------|---------------------|---------------|---------------------|
| 논     |            |                     | ented         |                     |
| Rank  | Owner      |                     | 24.1 to 24.3) | Ossumind            |
|       | District   | Occupied<br>Percent | District      | Occupied<br>Percent |
| 1     | 13         | 87%                 | 2             | 58%                 |
| 2     | 11         | 85%                 | 16            | 58%                 |
| 3     | 10         | 85%                 | 3             | 50%                 |
| 4     | 9          | 85%                 | 15            | 42%                 |
| 5     | 14         | 85%                 | 25            | 40%                 |
| 6     | 20         | 85%                 | 18            | 37%                 |
| 7     | 17         | 83%                 | 8             | 36%                 |
| 8     | 22         | 81%                 | 1             | 36%                 |
| 9     | 24         | 79%                 | 28            | 31%                 |
| 10    | 12         | 79%                 | 29            | 30%                 |
| 11    | 7          | 78%                 | 26            | 26%                 |
| 12    | 6          | 77%                 | 4             | 26%                 |
| 13    | 23         | 77%                 | 19            | 25%                 |
| 14    | 27         | 76%                 | 5             | 25%                 |
| 15    | 21         | 76%                 | 21            | 24%                 |
| 16    | 5          | 75%                 | 27            | 24%                 |
| 17    | 19         | 75%                 | 23            | 23%                 |
| 18    | 4          | 74%                 | 6             | 23%                 |
| 19    | 26         | 74%                 | 7             | 22%                 |
| 20    | 29         | 70%                 | 12            | 21%                 |
| 21    | 28         | 69%                 | 24            | 21%                 |
| 22    | 1          | 64%                 | 22            | 19%                 |
| 23    | 8          | 64%                 | 17            | 17%                 |
| 24    | 18         | 63%                 | 20            | 15%                 |
| 25    | 25         | 60%                 | 14            | 15%                 |
| 26    | 15         | 58%                 | 9             | 15%                 |
| 27    | 3          | 50%                 | 10            | 15%                 |
| 28    | 16         | 42%                 | 11            | 15%                 |
| 29    | 2          | 42%                 | 13            | 13%                 |
| State |            | 71%                 |               | 29%                 |

**Table 25 – MORTGAGE STATUS** 

|       |          | Percenta          | ge of Ov |                  |          |                   |          | / Mortga         | ge Statı | ıs      |
|-------|----------|-------------------|----------|------------------|----------|-------------------|----------|------------------|----------|---------|
| Rank  |          |                   |          |                  |          | 25.1 to 25        |          |                  |          |         |
| Ra    |          | tgage<br>Mortgage |          | tgage<br>ortgage |          | tgage<br>Mortgage |          | tgage<br>ortgage | No M     | ortgage |
|       |          | ne Equity         |          | ne Equity        |          | Equity            |          | Equity           | 140 141  | Jitgage |
|       | District | Percent           | District | Percent          | District | Percent           | District | Percent          | District | Percent |
| 1     | 12       | 64%               | 21       | 12%              | 11       | 20%               | 21       | 1%               | 27       | 40%     |
| 2     | 1        | 62%               | 13       | 12%              | 14       | 18%               | 8        | 1%               | 24       | 40%     |
| 3     | 13       | 60%               | 7        | 12%              | 10       | 17%               | 18       | 1%               | 29       | 36%     |
| 4     | 10       | 58%               | 10       | 11%              | 13       | 17%               | 15       | 1%               | 16       | 34%     |
| 5     | 11       | 58%               | 12       | 10%              | 9        | 16%               | 22       | 1%               | 4        | 34%     |
| 6     | 5        | 56%               | 20       | 10%              | 4        | 16%               | 19       | 1%               | 28       | 33%     |
| 7     | 6        | 56%               | 6        | 10%              | 22       | 16%               | 9        | 1%               | 8        | 32%     |
| 8     | 21       | 56%               | 14       | 9%               | 21       | 16%               | 11       | 1%               | 26       | 31%     |
| 9     | 20       | 56%               | 22       | 9%               | 7        | 14%               | 1        | 1%               | 2        | 31%     |
| 10    | 19       | 55%               | 5        | 9%               | 26       | 14%               | 4        | 1%               | 25       | 30%     |
| 11    | 7        | 54%               | 19       | 9%               | 23       | 14%               | 14       | 1%               | 23       | 29%     |
| 12    | 17       | 53%               | 11       | 9%               | 6        | 13%               | 23       | 1%               | 18       | 29%     |
| 13    | 3        | 53%               | 1        | 8%               | 20       | 12%               | 10       | 1%               | 3        | 29%     |
| 14    | 25       | 53%               | 16       | 8%               | 16       | 12%               | 3        | 1%               | 17       | 27%     |
| 15    | 15       | 53%               | 23       | 8%               | 12       | 12%               | 29       | 1%               | 15       | 26%     |
| 16    | 22       | 53%               | 15       | 8%               | 8        | 12%               | 13       | 1%               | 19       | 25%     |
| 17    | 18       | 52%               | 9        | 8%               | 17       | 12%               | 2        | 1%               | 9        | 24%     |
| 18    | 26       | 51%               | 18       | 8%               | 2        | 12%               | 7        | 1%               | 14       | 23%     |
| 19    | 9        | 51%               | 3        | 8%               | 29       | 11%               | 6        | 1%               | 5        | 23%     |
| 20    | 28       | 50%               | 17       | 7%               | 5        | 11%               | 20       | 1%               | 22       | 21%     |
| 21    | 2        | 50%               | 2        | 7%               | 15       | 11%               | 26       | 1%               | 20       | 21%     |
| 22    | 8        | 49%               | 8        | 6%               | 28       | 11%               | 24       | 1%               | 6        | 20%     |
| 23    | 24       | 49%               | 25       | 6%               | 19       | 11%               | 12       | 1%               | 7        | 20%     |
| 24    | 14       | 49%               | 27       | 6%               | 18       | 10%               | 25       | 0%               | 1        | 19%     |
| 25    | 23       | 48%               | 29       | 5%               | 25       | 10%               | 27       | 0%               | 21       | 15%     |
| 26    | 29       | 47%               | 28       | 5%               | 3        | 10%               | 17       | 0%               | 10       | 13%     |
| 27    | 16       | 45%               | 4        | 5%               | 27       | 9%                | 16       | 0%               | 11       | 13%     |
| 28    | 4        | 45%               | 24       | 4%               | 1        | 9%                | 28       | 0%               | 12       | 13%     |
| 29    | 27       | 45%               | 26       | 4%               | 24       | 7%                | 5        | 0%               | 13       | 11%     |
| State |          | 53%               |          | 8%               |          | 13%               |          | 1%               |          | 26%     |

Table 26 – YEAR MOVED INTO UNIT

|       |            | Pe          | rcentag    | e of Popi      |             | <b>by Occu</b><br>ee Figures |            |               | ength of   | Occupai       | ncy         |             |
|-------|------------|-------------|------------|----------------|-------------|------------------------------|------------|---------------|------------|---------------|-------------|-------------|
| Rank  |            |             | Owner (    | Occupied       |             |                              |            |               | Renter (   | Occupied      |             |             |
| R     | -          | ed in       | -          | ed in          |             | ved in                       |            | ed in         |            | ed in         |             | ed in       |
|       |            | e 1990      |            | -1999          |             | 1999                         |            | 1990          |            | -1999         |             | 1999        |
| 1     | District 4 | Percent 23% | District 9 | Percent<br>26% | District 13 | Percent 72%                  | District 2 | Percent<br>1% | District 2 | Percent<br>3% | District 16 | Percent 57% |
| 2     | 9          | 21%         | 24         | 25%            | 10          | 59%                          | 27         | 1%            | 3          | 2%            | 2           | 49%         |
| 3     | 27         | 20%         | 22         | 24%            | 11          | 58%                          | 3          | 1%            | 1          | 2%            | 3           | 45%         |
| 4     | 24         | 20%         | 14         | 23%            | 21          | 56%                          | 8          | 1%            | 27         | 2%            | 15          | 36%         |
| 5     | 23         | 20%         | 6          | 22%            | 12          | 55%                          | 18         | 1%            | 4          | 2%            | 25          | 35%         |
| 6     | 5          | 18%         | 11         | 22%            | 7           | 52%                          | 24         | 1%            | 24         | 1%            | 8           | 32%         |
| 7     | 8          | 18%         | 10         | 22%            | 14          | 52%                          | 4          | 1%            | 8          | 1%            | 18          | 31%         |
| 8     | 6          | 17%         | 20         | 20%            | 20          | 50%                          | 15         | 1%            | 5          | 1%            | 29          | 31%         |
| 9     | 17         | 17%         | 17         | 20%            | 17          | 47%                          | 19         | 1%            | 6          | 1%            | 1           | 30%         |
| 10    | 20         | 15%         | 27         | 20%            | 22          | 45%                          | 1          | 1%            | 25         | 1%            | 28          | 29%         |
| 11    | 22         | 15%         |            | 19%            | 28          | 45%                          | 23         |               | 17         |               | 5           | 25%         |
|       |            | 15%         | 26         |                |             |                              | 5          | 0%            |            | 1%            |             | 23%         |
| 12    | 26         |             | 18         | 19%            | 29          | 44%                          |            | 0%            | 28         | 1%            | 26          |             |
| 13    | 19         | 14%         | 23         | 19%            | 19          | 43%                          | 21         | 0%            | 23         | 1%            | 4           | 23%         |
| 14    | 18         | 14%         | 19         | 19%            | 26          | 42%                          | 25         | 0%            | 18         | 1%            | 19          | 22%         |
| 15    | 15         | 14%         | 7          | 19%            | 23          | 41%                          | 6          | 0%            | 15         | 1%            | 6           | 20%         |
| 16    | 25         | 13%         | 1          | 19%            | 9           | 39%                          | 7          | 0%            | 26         | 1%            | 7           | 19%         |
| 17    | 14         | 12%         | 29         | 19%            | 6           | 39%                          | 28         | 0%            | 19         | 1%            | 27          | 19%         |
| 18    | 1          | 12%         | 4          | 19%            | 27          | 39%                          | 9          | 0%            | 12         | 1%            | 24          | 18%         |
| 19    | 2          | 11%         | 8          | 18%            | 5           | 38%                          | 26         | 0%            | 16         | 1%            | 23          | 18%         |
| 20    | 3          | 11%         | 15         | 18%            | 1           | 37%                          | 11         | 0%            | 9          | 1%            | 21          | 17%         |
| 21    | 16         | 10%         | 12         | 18%            | 24          | 35%                          | 22         | 0%            | 7          | 1%            | 12          | 17%         |
| 22    | 28         | 10%         | 5          | 18%            | 18          | 34%                          | 13         | 0%            | 29         | 1%            | 17          | 15%         |
| 23    | 12         | 10%         | 21         | 17%            | 4           | 33%                          | 17         | 0%            | 22         | 1%            | 22          | 15%         |
| 24    | 7          | 9%          | 25         | 17%            | 25          | 33%                          | 16         | 0%            | 21         | 1%            | 20          | 14%         |
| 25    | 21         | 8%          | 28         | 15%            | 15          | 31%                          | 14         | 0%            | 13         | 1%            | 9           | 13%         |
| 26    | 11         | 7%          | 2          | 12%            | 8           | 30%                          | 12         | 0%            | 10         | 1%            | 10          | 13%         |
| 27    | 29         | 6%          | 3          | 12%            | 3           | 27%                          | 20         | 0%            | 20         | 1%            | 14          | 12%         |
| 28    | 10         | 6%          | 13         | 12%            | 2           | 24%                          | 29         | 0%            | 11         | 0%            | 13          | 12%         |
| 29    | 13         | 4%          | 16         | 11%            | 16          | 21%                          | 10         | 0%            | 14         | 0%            | 11          | 12%         |
| State |            | 14%         |            | 19%            |             | 42%                          |            | 0%            |            | 1%            |             | 24%         |

Table 27 – MOVED IN PAST YEAR

|          | Percentage of Population Age 1+, by Moved in the Past Year |         |                         |         |                           |                |                             |                   |                               |                |                             |         |                      |         |
|----------|--|---------|-------------------------|---------|---------------------------|----------------|-----------------------------|-------------------|-------------------------------|----------------|-----------------------------|---------|----------------------|---------|
| <b>X</b> | (see Figures 27.1 to 27.3)                                 |         |                         |         |                           |                |                             |                   |                               |                |                             |         |                      |         |
| Rank     | Lived in Same<br>House 1 Year Ago                          |         | Moved from Same<br>City |         | Moved within Same County, |                | Moved from Different County |                   | Moved from<br>Another Western |                | Moved from a<br>Non-western |         | Moved from<br>Abroad |         |
| ~        |  |         |                         |         |                           |                |                             |                   |                               |                |                             |         |                      |         |
|          | District   | Percent | District                | Percent | District                  | Percent        | District                    | n Utah<br>Porcont | District                      | ate<br>Percent | District                    | Percent | District             | Percent |
| 1        | 9  | 88%     | 16                      | 20%     | 3                         | Percent<br>14% | 25                          | Percent<br>6%     | 16                            | 9%             | 16                          | 5%      | 16                   | 3%      |
| 2        | 17   | 87%     | 2                       | 13%     | 8                         | 10%            | 24                          | 6%                | 25                            | 4%             | 2                           | 3%      | 2                    | 2%      |
| 3        | 6  | 86%     | 25                      | 9%      | 5                         | 9%             | 16                          | 5%                | 29                            | 3%             | 25                          | 2%      | 3                    | 1%      |
| 4        | 14   | 86%     | 1                       | 8%      | 1                         | 8%             | 21                          | 5%                | 2                             | 3%             | 18                          | 1%      | 15                   | 1%      |
| 5        | 27   | 86%     | 29                      | 7%      | 10                        | 8%             | 18                          | 5%                | 28                            | 3%             | 8                           | 1%      | 25                   | 1%      |
| 6        | 11   | 86%     | 15                      | 7%      | 6                         | 7%             | 28                          | 5%                | 3                             | 3%             | 22                          | 1%      | 14                   | 1%      |
| 7        | 12   | 85%     | 28                      | 7%      | 4                         | 7%             | 20                          | 5%                | 8                             | 2%             | 3                           | 1%      | 23                   | 1%      |
| 8        | 24   | 85%     | 18                      | 6%      | 11                        | 7%             | 13                          | 4%                | 22                            | 2%             | 29                          | 1%      | 4                    | 1%      |
| 9        | 20   | 85%     | 19                      | 6%      | 20                        | 6%             | 26                          | 4%                | 21                            | 2%             | 4                           | 1%      | 1                    | 1%      |
| 10       | 13   | 85%     | 7                       | 5%      | 7                         | 6%             | 23                          | 4%                | 13                            | 2%             | 14                          | 1%      | 8                    | 1%      |
| 11       | 26   | 85%     | 23                      | 4%      | 15                        | 6%             | 29                          | 4%                | 15                            | 2%             | 21                          | 1%      | 29                   | 1%      |
| 12       | 19   | 84%     | 3                       | 4%      | 16                        | 6%             | 22                          | 4%                | 10                            | 2%             | 26                          | 1%      | 5                    | 1%      |
| 13       | 22   | 84%     | 12                      | 4%      | 21                        | 6%             | 27                          | 4%                | 27                            | 2%             | 20                          | 1%      | 12                   | 1%      |
| 14       | 10   | 84%     | 5                       | 4%      | 2                         | 5%             | 2                           | 3%                | 26                            | 2%             | 13                          | 1%      | 21                   | 1%      |
| 15       | 4  | 84%     | 17                      | 4%      | 14                        | 5%             | 17                          | 3%                | 24                            | 2%             | 23                          | 1%      | 18                   | 1%      |
| 16       | 23   | 84%     | 4                       | 4%      | 28                        | 5%             | 12                          | 3%                | 14                            | 2%             | 28                          | 1%      | 11                   | 1%      |
| 17       | 7  | 84%     | 27                      | 4%      | 9                         | 5%             | 11                          | 3%                | 17                            | 2%             | 19                          | 1%      | 7                    | 1%      |
| 18       | 5  | 83%     | 24                      | 3%      | 12                        | 5%             | 19                          | 3%                | 12                            | 2%             | 10                          | 1%      | 9                    | 1%      |
| 19       | 21   | 83%     | 22                      | 3%      | 25                        | 5%             | 3                           | 2%                | 7                             | 2%             | 1                           | 1%      | 10                   | 1%      |
| 20       | 8  | 81%     | 26                      | 3%      | 18                        | 5%             | 15                          | 2%                | 11                            | 2%             | 15                          | 1%      | 13                   | 0%      |
| 21       | 18   | 81%     | 14                      | 3%      | 26                        | 5%             | 10                          | 2%                | 4                             | 2%             | 9                           | 1%      | 28                   | 0%      |
| 22       | 1  | 80%     | 13                      | 3%      | 19                        | 5%             | 8                           | 2%                | 9                             | 2%             | 11                          | 1%      | 22                   | 0%      |
| 23       | 15   | 80%     | 10                      | 3%      | 13                        | 4%             | 4                           | 2%                | 1                             | 2%             | 27                          | 1%      | 6                    | 0%      |
| 24       | 29   | 79%     | 21                      | 3%      | 23                        | 4%             | 7                           | 2%                | 19                            | 1%             | 5                           | 1%      | 27                   | 0%      |
| 25       | 28   | 79%     | 9                       | 2%      | 29                        | 4%             | 6                           | 2%                | 18                            | 1%             | 6                           | 1%      | 17                   | 0%      |
| 26       | 3  | 73%     | 8                       | 2%      | 22                        | 4%             | 14                          | 2%                | 23                            | 1%             | 17                          | 1%      | 24                   | 0%      |
| 27       | 25   | 73%     | 6                       | 2%      | 27                        | 4%             | 5                           | 1%                | 6                             | 1%             | 24                          | 1%      | 19                   | 0%      |
| 28       | 2  | 70%     | 20                      | 2%      | 17                        | 3%             | 9                           | 1%                | 5                             | 1%             | 7                           | 0%      | 26                   | 0%      |
| 29       | 16   | 52%     | 11                      | 2%      | 24                        | 3%             | 1                           | 1%                | 20                            | 1%             | 12                          | 0%      | 20                   | 0%      |
| State    |  | 81%     |                         | 5%      |                           | 6%             |                             | 3%                |                               | 2%             |                             | 1%      |                      | 1%      |

**Table 28 – VACANCY RATES** 

| _     |   |                             |                                      |         |  |  |  |  |  |  |  |  |
|-------|---|-----------------------------|--------------------------------------|---------|--|--|--|--|--|--|--|--|
| ~     | Percentage of Housing Units, by Vacancy |                             |                                      |         |  |  |  |  |  |  |  |  |
| Rank  | Housing                                 | (see Figures<br>Init Vacant | 28.1 to 28.3)  Housing Unit Occupied |         |  |  |  |  |  |  |  |  |
|       | District                                | Percent                     | District                             | Percent |  |  |  |  |  |  |  |  |
| 1     | 26                                      | 33%                         | 6                                    | 98%     |  |  |  |  |  |  |  |  |
| 2     | 24                                      | 24%                         | 22                                   | 97%     |  |  |  |  |  |  |  |  |
| 3     | 29                                      | 19%                         | 10                                   | 97%     |  |  |  |  |  |  |  |  |
| 4     | 28                                      | 18%                         | 12                                   | 96%     |  |  |  |  |  |  |  |  |
| 5     | 27                                      | 15%                         | 20                                   | 96%     |  |  |  |  |  |  |  |  |
| 6     | 25                                      | 12%                         | 5                                    | 96%     |  |  |  |  |  |  |  |  |
| 7     | 19                                      | 12%                         | 14                                   | 95%     |  |  |  |  |  |  |  |  |
| 8     | 2                                       | 9%                          | 9                                    | 95%     |  |  |  |  |  |  |  |  |
| 9     | 8                                       | 9%                          | 7                                    | 95%     |  |  |  |  |  |  |  |  |
| 10    | 3                                       | 8%                          | 11                                   | 95%     |  |  |  |  |  |  |  |  |
| 11    | 18                                      | 8%                          | 15                                   | 95%     |  |  |  |  |  |  |  |  |
| 12    | 17                                      | 8%                          | 13                                   | 95%     |  |  |  |  |  |  |  |  |
| 13    | 16                                      | 7%                          | 23                                   | 95%     |  |  |  |  |  |  |  |  |
| 14    | 1                                       | 7%                          | 4                                    | 94%     |  |  |  |  |  |  |  |  |
| 15    | 21                                      | 6%                          | 21                                   | 94%     |  |  |  |  |  |  |  |  |
| 16    | 4                                       | 6%                          | 1                                    | 93%     |  |  |  |  |  |  |  |  |
| 17    | 23                                      | 5%                          | 16                                   | 93%     |  |  |  |  |  |  |  |  |
| 18    | 13                                      | 5%                          | 17                                   | 92%     |  |  |  |  |  |  |  |  |
| 19    | 15                                      | 5%                          | 18                                   | 92%     |  |  |  |  |  |  |  |  |
| 20    | 11                                      | 5%                          | 3                                    | 92%     |  |  |  |  |  |  |  |  |
| 21    | 7                                       | 5%                          | 8                                    | 91%     |  |  |  |  |  |  |  |  |
| 22    | 9                                       | 5%                          | 2                                    | 91%     |  |  |  |  |  |  |  |  |
| 23    | 14                                      | 5%                          | 19                                   | 88%     |  |  |  |  |  |  |  |  |
| 24    | 5                                       | 4%                          | 25                                   | 88%     |  |  |  |  |  |  |  |  |
| 25    | 20                                      | 4%                          | 27                                   | 85%     |  |  |  |  |  |  |  |  |
| 26    | 12                                      | 4%                          | 28                                   | 82%     |  |  |  |  |  |  |  |  |
| 27    | 10                                      | 3%                          | 29                                   | 81%     |  |  |  |  |  |  |  |  |
| 28    | 22                                      | 3%                          | 24                                   | 76%     |  |  |  |  |  |  |  |  |
| 29    | 6                                       | 2%                          | 26                                   | 67%     |  |  |  |  |  |  |  |  |
| State |   | 10%                         |                                      | 90%     |  |  |  |  |  |  |  |  |