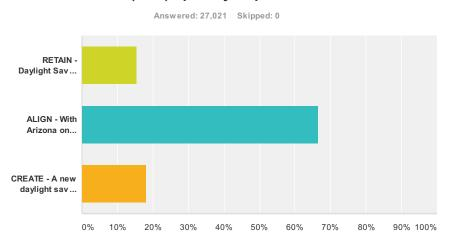
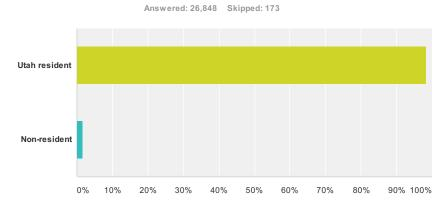
Q1 Please select the Daylight Saving Time (DST) option you prefer:



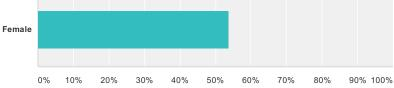
Answer Choices	Responses
RETAIN - Daylight Saving is beneficial and it should be kept in practice.	15.42% 4,16
ALIGN - With Arizona on Mountain Standard time (e.g. permanent fall back)	66.50% 17,969
CREATE - A new daylight saving time (e.g. permanent spring forward)	18.08% 4,885
Total	27,02

Q2 Residency:



Answer Choices	Responses
Utah resident	98.35% 26,405
Non-resident	1.65% 443
Total	26,848

Male

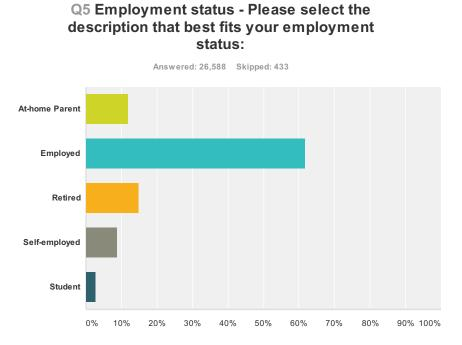


Answer Choices	Responses
Male	46.37% 12,412
Female	53.63% 14,355
Total	26,767

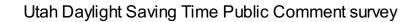
Q4 Please indicate your age:

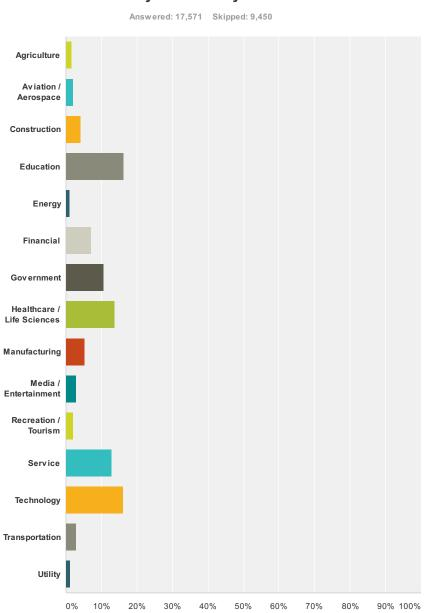
Answered: 26,697 Skipped: 324 <18 years 18-25 26-35 36-45 46-55 56-65 65+ 0% 10% 20% 30% 40% 50% 60% 70% 80% 90% 100%

Answer Choices	Responses	
<18 years	0.60%	159
18-25	5.18%	1,382
26-35	25.07%	6,693
36-45	23.29%	6,217
46-55	16.81%	4,487
56-65	17.76%	4,742
65+	11.30%	3,017
Total		26,697



Answer Choices	Responses	
At-home Parent	11.95%	3,176
Employed	61.81%	16,435
Retired	14.79%	3,933
Self-employed	8.73%	2,322
Student	2.72%	722
Total		26,588





Q6 If employed or self-employed, please
indicate your industry affiliation:

Answer Choices	Responses
Agriculture	1.59% 280
Aviation / Aerospace	2.06% 362
Construction	4.14% 728
Education	16.29% 2,862
Energy	1.06% 186
Financial	7.17% 1,259
Government	10.58% 1,859
Healthcare / Life Sciences	13.70% 2,407
Manufacturing	5.28% 928
Media / Entertainment	2.87% 504
Recreation / Tourism	2.11% 371
Service	12.88% 2,264

Technology	16.08%	2,825
Transportation	3.00%	528
Utility	1.18%	208
Total		17,571

Q7 JOIN THE CONVERSATION - What are your thoughts on Daylight Saving Time in Utah? Why do you prefer the option you selected above? We will post a selection of comments representing all points of view.*

We reserve the right to remove any comments that contain explicit language or information that is otherwise inappropriate for the discussion.

Answered: 13,762 Skipped: 13,259