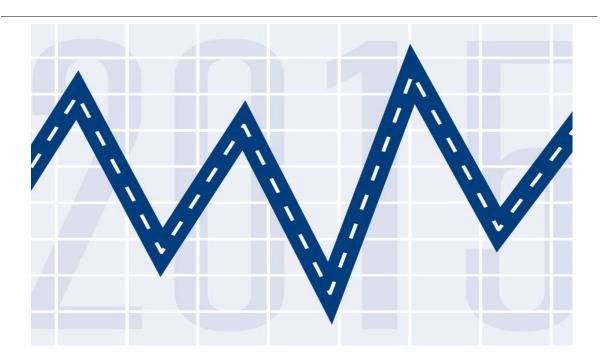




#### UTAH COMMISSION ON CRIMINAL AND JUVENILE JUSTICE

## Thirteenth Annual DUI Report to the Utah Legislature



CCJJ Utah State Capitol Complex Senate Office Building, Suite 330 P.O. Box 142330 Salt Lake City, Utah 84114-2330 Phone: 801-538-1031 • Fax: 801-538-1024 <u>http://justice.utah.gov</u>

## **Acknowledgements**

The Utah Commission on Criminal and Juvenile Justice gratefully acknowledges the following agencies for providing the data for this report: the Administrative Office of the Courts; the Utah Department of Human Services, Division of Substance Abuse and Mental Health; the Utah Department of Public Safety's Highway Patrol, Driver License Division, and Highway Safety Office; the Utah State Data Center; and the Utah Department of Transportation.

Special thanks to Marty Asay, George Braden, Art Brown, Kim Gibb, Trooper Lawrence Hopper, Effie Johnson Van Noy, Sandi Johnson, Robyn LaLumia, Linda Massie, Gary Mower, Dr. Ben Peterson, Briant Smith, and David Walsh for their contributions and assistance in preparing this report.

## **Table of Contents**

Acknowledgements

Tal	ble of Contents	
Ex	<b>ecutive Summary</b> DUI in Utah: CY 2014 / FY 2015	<b>1</b> 1
1	Introduction Purpose of the Report 2015 DUI and Related Legislation	<b>3</b> 4 5
2	Law Enforcement DUI Arrests DUI Arrests by Violation Type DUI Overtime Enforcement Events DUI Arrests by Agency Type DUI Arrests by Gender DUI Arrests by Age DUI Arrests by Blood/Breath Alcohol Concentration (BAC) DUI Arrests by Month DUI Arrests by County DUI Arrest Rates by Population Repeat DUI Offenders by Type of Arrest DUI-Related Crashes, Injuries and Fatalities DUI/Alcohol-Related Crashes, Injuries and Fatalities DUI/Alcohol-Related Fatalities by Population and Vehicle Miles Traveled DUI/Drug-Related Crashes, Injuries and Fatalities	<b>7</b> 7 8 8 9 9 10 11 12 12 13 13 14 15
3	Adjudications and Sanctions Justice Court DUI Data Justice Court DUI Cases and Outcomes Justice Court Repeat DUI Offender Data Justice Court DUI Case Information and Sanctions District Court DUI Data District Court DUI Case Outcomes District Court Repeat DUI Offender Data District Court DUI Case Information and Sanctions	<b>17</b> 17 17 18 19 19 19 20
4	Driver License Control Alcohol Hearing Statistics	<b>21</b> 21
5	Screening, Assessment, Education and Treatment Screening and Assessment Education Treatment	<b>23</b> 23 23 24
6	Utah's Impaired Driving Media Campaign	25

6 Utah's Impaired Driving Media Campaign Utah DUI Sentencing Matrix



Statistical Note: Due to rounding, data in the tables in this report may not add up exactly to the totals indicated.

## Executive Summary

## Executive Summary DUI in Utah: CY 2014 / FY 2015

#### **DUI-Related Fatalities in Calendar Year 2014**

- From CY 2013 to CY 2014, DUI/alcohol-related fatalities in Utah nearly doubled, from 23 to 45, the highest number within the past decade.
- From CY 2013 to CY 2014, DUI/drug-related fatalities decreased almost 16 percent, from 45 to 38.

#### Law Enforcement: Arrests

- There were 10,802 DUI arrests in FY 2015, 99 fewer than in FY 2014.
- Eighty-one percent of the arrests were for per se violations that included driving under the influence of alcohol, drugs, or both.
- Arrests included 1,344 made during specialized DUI overtime enforcement events such as enforcement blitzes, saturation patrols, and DUI sobriety checkpoints that involved 105 law enforcement agencies throughout the state.
- During the specialized DUI overtime enforcement events, officers observed and documented 1,146 designated drivers.
- Nearly 56 percent of all DUI arrests were made by municipal law enforcement agencies.
- Seventy-three percent of DUI arrestees were male.

- Almost 11 percent of arrestees were under the legal drinking age of 21 and the youngest arrestees were 14 years old.
- The average blood alcohol content (BAC) for arrestees was nearly .15 and the highest was .41, over five times the legal limit.
- The majority of DUI arrests occurred along the Wasatch Front with Weber, Davis, Salt Lake and Utah Counties accounting for nearly 71 percent of the total.
- While Utah's population has continued to grow, the DUI arrest rate has declined steadily, with a nearly 37 percent decrease since FY 2009.
- Seventy percent of arrests were for a first DUI offense, 19 percent were for a second offense, seven percent were for a third offense, and about four percent were for a fourth or subsequent offense.

#### **Courts: Adjudications and Sanctions**

- In FY 2015, there were 8,313 DUI cases in Utah's Justice Courts. Among the cases resolved, almost 55 percent resulted in a guilty plea or verdict.
- In FY 2015, there were 2,368 DUI cases disposed by the state's District Courts. Among the cases resolved, nearly 74 percent resulted in a guilty plea or verdict.

#### **Driver License Control**

The Driver License Division conducted 4,642 hearings in FY 2015 to determine if there was sufficient information to warrant the suspension or revocation of the individual's driver license.

#### Assessment, Education and Treatment

- Justice Court judges ordered offenders to undergo a substance use disorder screening and assessment in 3,090 cases, ordered an educational series in 2,438 cases, and ordered substance use disorder treatment in 1,828 cases.
- District Court judges ordered offenders to undergo a substance use disorder screening and assessment in 754 cases, ordered an educational series in 289 cases, and ordered substance use disorder treatment in 799 cases.



"All she cared about in life was her kids and her family. All she did was care about them, and she's gone."

> Jon Richard Madsen Susan Madsen's Husband



## Introduction

Susan Kay Madsen's life revolved around her family and supporting the education and activities of her five children, ages 10-16. In fact, it was as she was driving her 13-year-old daughter home from soccer practice at about 6:30 p.m. on Thursday evening, May 10, 2014, that her family would be changed forever. At the intersection of 12300 South and Lone Peak Parkway in Draper, a white Chevy pickup traveling 60 miles per hour in a 30 mph zone ran a red light and hit the Madsen's car, ultimately causing a sevencar crash. Susan Madsen, 43, died at the scene, and her daughter was critically injured. In addition, seven others involved in the crash were injured.



Prior to the crash, the driver of the pickup, 44-year-old Bill Robert Thompson, was involved in a domestic violence and assault incident involving the woman he lived with and a neighbor who tried to intervene. Following this incident, Thompson, who had reportedly been drinking heavily for days and was intoxicated, got in his truck and left in a "drunken rage." He was seen by witnesses who reported the truck was swerving all over the roadway on I-15. The truck then exited I-15 at Bangerter Highway and turned onto Pony Express Road. At the end of a dead end road, another driver stopped to allow Thompson to turn around, and he deliberately drove his truck into the driver's side door of the Mini-Cooper driven by a 16-year-old girl and laughed about it. He left this scene at a high rate of speed and caused the seven-car crash just two minutes later. Thompson's blood alcohol level was 0.22, almost three times the legal limit.

On Monday, May 19, 2014, Thompson was charged in Third District Court with murder, a first-degree felony; DUI and two counts of aggravated assault, third degree felonies; seven counts of class A misdemeanor DUI; two counts of assault and two counts of domestic violence in the presence of a child, both class B misdemeanors. According to Sim Gill, Salt Lake County District Attorney, Thompson's behavior went far beyond just DUI or vehicular homicide, and warranted the charge of murder. According to Gill, "What we are arguing is that he was consciously making a decision to accelerate into an intersection which was red, and he knew there was traffic there. Our position is he acted with such depraved indifference, he intentionally set out to engage in that conduct."

In December 2014, Thompson was ordered to stand trial on the murder charge and the other counts. In June 2015, Thompson was found guilty of one count of murder and two counts of aggravated assault. In August 2015, Thompson was sentenced to 15 years to life for the murder of Susan Madsen. He received a 0-5 year sentence for DUI, to be served consecutively, for the injuries caused to Susan Madsen's daughter. He also received sentences for the remaining charges, including aggravated assault, DUI and domestic violence, which will be served concurrently with credit for time already spent in jail.

Information for this story was obtained from the Salt Lake County District Attorney's Office, articles in the **Deseret News** and the Salt Lake Tribune, and reports on the good4utah.com and ksl.com websites.

#### **Purpose of the Report**

The *Thirteenth Annual Driving Under the Influence Report to the Utah Legislature* was prepared in accordance with §41-6a-511 of the Utah Code. The statute requires the Utah Commission on Criminal and Juvenile Justice to prepare an annual report of DUI related data, including the following:

- Data collected by the state courts to allow sentencing and enhancement decisions to be made in accordance with violations involving driving under the influence of alcohol and/or other drugs;
- Data collected by the justice courts (same DUI related data elements collected by the state courts); and
- Any measures for which data are available to evaluate the profile and impacts of DUI recidivism and to evaluate the DUI related processes of:
  - o law enforcement;
  - o adjudication;
  - o sanctions;
  - o driver license control; and
  - o alcohol education, assessment, and treatment.

#### 2015 DUI and Related Legislation



The following bills were passed by the Utah Legislature in the 2015 General Session:

#### H.B. 146 Driving Under the Influence Revisions Representative Steve Eliason

This bill provides that for driving under the influence sentencing purposes a prior conviction shall be within 10 years of: the current conviction; or the commission of the offense upon which the current conviction is based.

#### H.B. 147 Driver License Testing Amendments Representative Steve Eliason

This bill provides that if an applicant has been issued an equivalent learner permit by another state or branch of the United States Armed Forces, the applicant is subject to the driver education, testing, age, and fee requirements.

Provides that an applicant for an original or provisional class D license shall pass a knowledge test approved by the division.

Provides that 50 percent of the test questions included in the knowledge test shall cover the topic of major causes of traffic related deaths as identified in statistics published by the Highway Safety Office.

#### S.B. 150 Driving Under the Influence Sentencing Revisions Senator Scott K. Jenkins

This bill provides that an impaired driving plea is not available to a person who has certain prior convictions.

Requires the court to impose, for a felony driving under the influence violation, an order requiring the person to obtain a screening and assessment for alcohol and substance abuse treatment as appropriate.

Requires the court to order the installation of the ignition interlock system, at the person's expense, for all motor vehicles registered to

that person and all motor vehicles operated by that person if a person is convicted of a driving under the influence violation within 10 years of a prior conviction.

Provides that a person who operates a motor vehicle without an ignition interlock device as ordered by the court is in violation of driving without an ignition interlock system.

# Law Enforcement

### Law Enforcement

The Utah Department of Public Safety, through its Driver License Division and Highway Safety Office, collects information on all DUI arrests. In FY 2015, law enforcement officers made 10,802 DUI arrests, 99 fewer than in FY 2014.

#### **DUI Arrests**

#### **DUI Arrests by Violation Type**

As illustrated in the following table, the distribution of DUI arrests by type of violation in FY 2015 was very similar to previous years. Eighty-one percent of the arrests were for per se violations where the driver had a .08 or greater blood/breath alcohol concentration, or was impaired by alcohol, drugs, or a combination of the two to the extent it was unsafe to operate a vehicle. Under Utah law, drivers are considered to have given consent to tests of breath, blood, urine, or oral fluids to determine whether they are driving under the influence of alcohol and/or other drugs. Almost 13 percent of arrests were for refusal to submit to a chemical test. It is also illegal to drive with any measurable controlled substance metabolite in one's body, which accounted for just under two percent of arrests. Violations of the Not a Drop statute, by persons under the age of 21 who drove with any measurable alcohol concentration in their body, accounted for 3.7 percent of the arrests. The fewest arrests were of commercial drivers exceeding the .04 limit, which represented only 0.3 percent of the total.

DUI Arrests by	FY 2013		FY 2014		FY 2015		Percent Change
Violation Type	Number	Percent	Number	Percent	Number	Percent	FY 14–FY 15
Per se Alcohol/Drug	9,872	80.7%	8,870	81.4%	8,751	81.0%	-1.3%
Refusal of Chemical Test	1,415	11.6%	1,231	11.3%	1,373	12.7%	+11.4%
Not a Drop (< 21)	547	4.5%	472	4.3%	397	3.7%	-15.9%
Drug Metabolite	191	1.6%	142	1.3%	180	1.7%	+26.8%
Commercial Driver (.04)	17	0.1%	26	0.2%	29	0.3%	+11.5%
Unknown (no box marked)	185	1.5%	160	1.5%	72	0.7%	-55.0%
TOTAL	12,227	100.0%	10,901	100.0%	10,802	100.0%	-0.9%
Source: Utah Department of Publ	ic Safety, Dr	iver License	Division				

#### **DUI Overtime Enforcement Events**

The arrests made in SFY 2015/FFY 2015\* included those that occurred as a result of specialized DUI overtime enforcement events such as enforcement blitzes, saturation patrols, and DUI checkpoints. State funding from DUI impound fees collected, as well as federal funding from the National Highway Traffic Safety Administration (NHTSA), was used to fund the overtime shifts coordinated through the Utah Highway Safety Office. A total of 105 law enforcement agencies throughout Utah participated, including local police agencies, sheriffs' offices, the Utah Highway Patrol, Motor Vehicle Enforcement, the Utah Department of Transportation, Utah Parks and Recreation, Utah Wildlife Resources, and university police departments. The table below shows the measures associated with these specialized DUI overtime enforcement events.

Statewide DUI Overtime	State-Funded	Federally-Funded	Totolo
Enforcement Events	SFY 2015*	FFY 2015*	Totals
DUI Shifts Worked	3,045	1,376	4,421
Vehicles Stopped	26,927	14,912	41,839
DUI Arrests	988	356	1,344**
Vehicles Impounded	843	330	1,173
Alcohol-Related Arrests***	533	225	758
Drug-Related Arrests****	670	242	912
Warrants Served	435	204	639
Other Warnings/Citations	27,615	10,875	38,490
Designated Drivers Observed/Documented	673	473	1,146
Source: Litab Department of Public Safety, Highway Safety (	Office		

\*SFY 2015 = July 1, 2014 – June 30, 2015; FFY 2015 = October 1, 2014 – September 30, 2015

\*\*Includes 934 alcohol-related, 275 other drug-related, and 135 metabolite

\*\*\*Includes open container and underage/youth alcohol violations (e.g., possession, consumption, attempted purchase, Not a Drop)

\*\*\*\* Felony and misdemeanor (e.g., drug possession)

#### **DUI Arrests by Agency Type**

Nearly 56 percent of all DUI arrests in FY 2015 were made by municipal law enforcement agencies, with the Utah Highway Patrol responsible for 32 percent, and county sheriffs' offices responsible for almost 12 percent.

DUI Arrests by	FY 2	013	FY 2	2014	FY 2015	
Agency Type	Number	Percent	Number	Percent	Number	Percent
Sheriffs' Offices	1,439	11.8%	1,295	11.9%	1,272	11.8%
City Police/Other	6,542	53.5%	5,978	54.8%	6,033	55.8%
Highway Patrol	4,246	34.7%	3,628	33.3%	3,497	32.4%
TOTAL	12,227	100.0%	10,901	100.0%	10,802	100.0%
Source: Utah Department of Pub	olic Safety, Drive	er License Divi	sion			

#### **DUI Arrests by Gender**

The table on the following page shows the proportions of male and female arrestees have remained fairly constant over the past three years. In FY 2015, where the gender was specified, 73 percent of arrestees were male and about 25 percent were female.

	FY 2013		FY 2	2014	FY 2015	
DUI Arrests by Gender	Number	Percent	Number	Percent	Number	Percent
Male	8,753	71.6%	7,887	72.3%	7,887	73.0%
Female	3,369	27.5%	2,907	26.7%	2,727	25.3%
Unspecified	105	0.9%	107	1.0%	188	1.7%
TOTAL	12,227	100.0%	10,901	100.0%	10,802	100.0%
Source: Utah Department of Public Sa	fetv. Driver Lig	cense Division				

#### **DUI Arrests by Age**

The youngest arrestees in FY 2015 were 14 years old, and the oldest were 82-87 years of age. Nearly 11 percent of arrestees were under the legal drinking age of 21. Drivers ages 25-36 accounted for nearly 39 percent of all arrests for DUI.

	FY 2013		FY 2	2014	FY 2015	
DUI Arrests by Age	Number	Percent	Number	Percent	Number	Percent
Ages 14-20	1,460	11.9%	1,275	11.7%	1,182	10.9%
Ages 21-24	2,144	17.5%	1,888	17.3%	1,700	15.7%
Ages 25-36	4,838	39.6%	4,213	38.6%	4,201	38.9%
Ages 37-48	2,231	18.3%	2,120	19.4%	2,146	19.9%
Ages 49-87	1,554	12.7%	1,405	13.0%	1,573	14.6%
TOTAL	12,227	100.0%	10,901	100.0%	10,802	100.0%
Source: Utah Department of Public Safety	, Driver Licen	se Division				

#### DUI Arrests by Blood/Breath Alcohol Concentration (BAC)

The average BAC in FY 2015, where the test results were reported, was nearly .15, up slightly from previous years (median BAC was .14). The highest BAC recorded was .41, *over five times the legal limit*!

DUI Arrests by BAC	FY 2	2013	FY 2	2014	FY 2015	
DOI AITESIS DY DAG	Number	Percent	Number	Percent	Number	Percent
BAC Result Not Reported*	4,573	37.4%	4,127	37.9%	4,232	39.2%
.0007	528	4.3%	544	5.0%	425	3.9%
.0810	1,043	8.5%	1,009	9.3%	864	8.0%
.1115	2,160	17.7%	1,875	17.2%	1,761	16.3%
.1620	1,589	13.0%	1,248	11.4%	1,293	12.0%
.2125	659	5.4%	592	5.4%	553	5.1%
.2641	265	2.2%	276	2.5%	302	2.8%
Refused BAC Test	1,410	11.5%	1,230	11.3%	1,372	12.7%
TOTAL	12,227	100.0%	10,901	100.0%	10,802	100.0%
Source: Litab Department of Public Safety						

Source: Utah Department of Public Safety, Driver License Division

\*Arrestee may have submitted to a blood test, but the Driver License Division never received the results, or this was a DUI/drug-related arrest and there was no BAC.

According to the Centers for Disease Control and Prevention (CDC), to reach a BAC of .14, a 160-pound man would need to consume between five and seven beers within one hour (see table below).<sup>1</sup>



Adapted from The ABCs of BAC, National Highway Traffic Safety Administration, 2005, and How to Control Your Drinking, WR Miller and RF Munoz, University of New Mexico, 1982.

#### **DUI Arrests by Month**

As in previous years, DUI arrests remained fairly consistent throughout FY 2015, with an average of 900 arrests per month. The highest number of arrests occurred in January (1,070), with the lowest number of arrests in April (753).

	FY 2013		FY 2	2014	FY 2015	
DUI Arrests by Month	Number	Percent	Number	Percent	Number	Percent
July	1,055	8.6%	973	8.9%	848	7.8%
August	1,052	8.6%	1,055	9.7%	998	9.2%
September	1,058	8.6%	932	8.5%	827	7.7%
October	956	7.8%	909	8.3%	820	7.6%
November	1,041	8.5%	983	9.0%	1,015	9.4%
December	1,138	9.3%	871	8.0%	913	8.4%
January	915	7.5%	825	7.6%	1,070	9.9%
February	1,006	8.3%	859	7.9%	901	8.3%
March	1,210	9.9%	998	9.2%	992	9.2%
April	862	7.1%	816	7.5%	753	7.0%
Мау	986	8.1%	860	7.9%	903	8.4%
June	948	7.7%	820	7.5%	762	7.1%
TOTAL	12,227	100.0%	10,901	100.0%	10,802	100.0%
Source: Utah Department of Public Safety	, Driver Licen	se Division				

<sup>&</sup>lt;sup>1</sup> Centers for Disease Control and Prevention Vitalsigns, *Drinking and Driving: A Threat to Everyone*, October 2011.

#### **DUI Arrests by County**

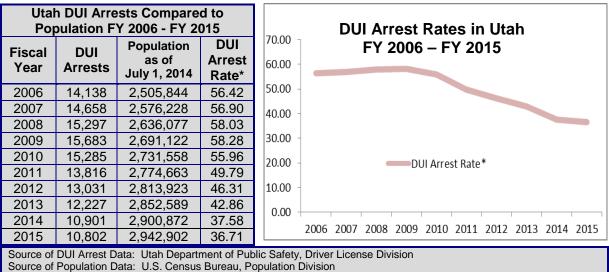
Consistent with past years, the majority of DUI arrests during FY 2015 occurred along the Wasatch Front with Weber, Davis, Salt Lake and Utah Counties accounting for 71 percent (7,712) of the total. Salt Lake County had the highest number of arrests with 4,060 (37.6%), while Piute County and Wayne County had the fewest arrests with three each (.03%). The table below also compares the percentage of DUI arrests to the percentage of both total population and vehicle miles traveled in each county.

County		Arrests 2015	July 1, Utah Poj Estim	oulation	Vehicle Miles Traveled Calendar Year 2014		
	Number	Percent	Number	Percent	Number	Percent	
Beaver	65	0.60%	6,461	0.22%	271,441,615	0.98%	
Box Elder	140	1.30%	51,518	1.75%	911,258,124	3.30%	
Cache	261	2.42%	118,343	4.02%	899,034,530	3.26%	
Carbon	60	0.56%	20,660	0.70%	325,114,810	1.18%	
Daggett	7	0.06%	1,117	0.04%	32,333,132	0.12%	
Davis	819	7.58%	329,692	11.20%	2,590,155,574	9.39%	
Duchesne	114	1.06%	20,380	0.69%	283,292,481	1.03%	
Emery	55	0.51%	10,631	0.36%	355,911,485	1.29%	
Garfield	18	0.17%	5,024	0.17%	114,369,392	0.41%	
Grand	99	0.92%	9,429	0.32%	351,843,888	1.28%	
Iron	275	2.55%	47,269	1.61%	753,358,572	2.73%	
Juab	61	0.56%	10,486	0.36%	368,529,836	1.34%	
Kane	50	0.46%	7,254	0.25%	134,067,109	0.49%	
Millard	70	0.65%	12,606	0.43%	502,461,730	1.82%	
Morgan	35	0.32%	10,608	0.36%	133,124,873	0.48%	
Piute	3	0.03%	1,484	0.05%	28,998,248	0.11%	
Rich	10	0.09%	2,293	0.08%	50,335,948	0.18%	
Salt Lake	4,060	37.59%	1,091,742	37.10%	9,079,005,254	32.93%	
San Juan	67	0.62%	15,251	0.52%	285,774,882	1.04%	
Sanpete	73	0.68%	28,477	0.97%	216,577,317	0.79%	
Sevier	105	0.97%	20,773	0.71%	319,525,913	1.16%	
Summit	256	2.37%	39,105	1.33%	763,364,577	2.77%	
Tooele	392	3.63%	61,598	2.09%	822,143,266	2.98%	
Uintah	184	1.70%	36,867	1.25%	427,770,171	1.55%	
Utah	1,598	14.79%	560,974	19.06%	4,084,949,059	14.81%	
Wasatch	197	1.82%	27,714	0.94%	353,223,181	1.28%	
Washington	490	4.54%	151,948	5.16%	1,420,310,654	5.15%	
Wayne	3	0.03%	2,723	0.09%	48,768,211	0.18%	
Weber	1,235	11.43%	240,475	8.17%	1,647,183,902	5.97%	
TOTAL	10,802	100.00%	2,942,902	100.00%	27,574,227,734	100.00%	
Source for DUI Arre Source for Populati	est Data: Utah on Data: U.S.	Department of P Census Bureau,	ublic Safety, Drive Population Division	r License Divisior	)		

Source for Vehicle Miles Traveled: Utah Department of Transportation

#### **DUI Arrest Rates by Population**

The following table and figure illustrate the number of DUI arrests made in Utah by fiscal year, compared to the state's population. While Utah's population has continued to grow, the DUI arrest rate has declined steadily, with a 37 percent decrease since FY 2009.



\*DUI arrest rate is the number of DUI arrests per 10,000 people.

#### **Repeat DUI Offenders by Type of Arrest**

The following table shows repeat offender data by type of DUI-related arrest. Data were calculated by identifying arrests that occurred in FY 2015 as a starting point, then counting back ten years to determine previous arrests. Each arrest was placed in a column determined by the type of the arrest or violation. Seventy percent of arrests were for a first offense, 19 percent were for a second offense, seven percent were for a third offense, and about four percent were for a fourth or subsequent offense.

FY 2015 Arrest Type	Per se Alcohol (.08)/	Refusal of Chemical	Not a Drug Drop Metabolite		Commercial Driver	Unknown (no box marked)	тс	DTAL
Offense	Drug	Test	(< 21)		(.04)	555	Number	Percent
1 <sup>st</sup>	6,191	829	365	147	27	33	7,592	70.28%
2 <sup>nd</sup>	1,692	300	19	21	0	22	2,054	19.01%
3 <sup>rd</sup>	605	159	9	9	1	10	793	7.34%
4 <sup>th</sup>	181	50	2	2	1	6	242	2.24%
5 <sup>th</sup>	54	19	1	0	0	1	75	0.69%
6 <sup>th</sup>	19	9	1	1	0	0	30	0.28%
7 <sup>th</sup>	6	4	0	0	0	0	10	0.09%
8 <sup>th</sup> +	3	3	0	0	0	0	6	0.07%
TOTAL	8,751	1,373	397	180	29	72	10,802	100.00%
Source: Utał	Department	of Public Safety	, Driver Lic	ense Division				

#### **DUI-Related Crashes, Injuries and Fatalities**

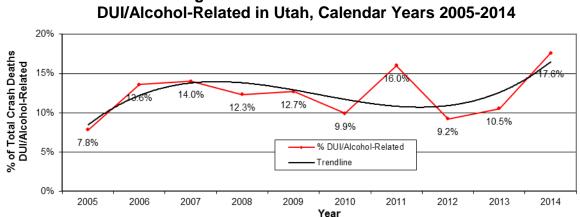
#### DUI/Alcohol-Related Crashes, Injuries and Fatalities

The following table shows the total number of DUI-related vehicle crashes involving alcohol for each calendar year from 2005 to 2014, including the number of persons injured and the number of persons killed as a result of the crashes. The number of crash fatalities involving drivers with a blood alcohol level of .08 or greater in Utah nearly doubled, from 23 in calendar year 2013 to 45 in calendar year 2014, a 96 percent increase. Finally, while the numbers have fluctuated over the years, the number of DUI/alcohol-related fatalities in CY 2014 was the highest it has been since 2004, as was the proportion of total crash fatalities that were DUI/alcohol-related (over 17 percent).

DUI/A	cohol-Re	elated C	rashes, li	njuries a	nd Fata	lities in	Utah, C	Y 2005-2	014	
	Crashes				Injuries			Fatalities		
Calendar Year	Total Crashes	DUI/ Alcohol Crashes*	Percent DUI/ Alcohol	Total Injured Persons	DUI/ Alcohol Injured Persons	Percent DUI/ Alcohol	Total Crash Fatalities	DUI/ Alcohol Fatalities**	Percent DUI/ Alcohol	
2005	54,938	1,977	3.6%	29,221	1,398	4.8%	282	22	7.8%	
2006	56,187	2,488	4.4%	27,433	1,844	6.7%	287	39	13.6%	
2007	61,245	2,718	4.4%	27,420	1,900	6.9%	299	42	14.0%	
2008	56,367	2,330	4.1%	24,673	1,596	6.5%	276	34	12.3%	
2009	51,367	2,019	3.9%	22,847	1,288	5.6%	244	31	12.7%	
2010	49,368	1,723	3.5%	21,675	1,150	5.3%	253	25	9.9%	
2011	52,287	1,662	3.2%	22,325	1,019	4.6%	243	39	16.0%	
2012	50,600	1,727	3.4%	22,336	1,043	4.7%	217	20	9.2%	
2013	55,637	1,736	3.1%	22,740	1,073	4.7%	220	23	10.5%	
2014	14         54,036         2,128         3.9%         Data not available in time for report.         256         45         17.6%							17.6%		
Source: Utah *DUI/alcohol-r	•				/ed alcohol.					

\*\*DUI/alcohol-related fatalities include only those incidents where at least one of the drivers had a BAC of ≥ .08.

The figure below illustrates the trend in Utah's DUI/alcohol-related crash fatalities over the past decade, from calendar years 2005 through 2014.



Percentage of Total Crash Fatalities That Were

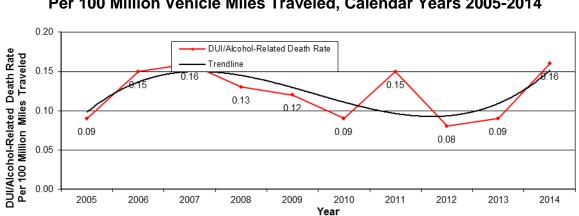
Source: Utah Department of Public Safety, Highway Safety Office

#### **DUI/Alcohol-Related Fatalities by Population and Vehicle Miles Traveled**

The following table shows the rates of DUI/Alcohol-related fatalities per 10,000 population and per 100 million vehicle miles traveled in Utah, for calendar years 2005 through 2014. The fatality rates increased significantly from CY 2013 to CY 2014 for both population (87 percent increase) and vehicle miles traveled (78 percent increase).

		Rates of DUI/Alcohol-Related Fatalities per 10,000 Population and 100 Million Vehicle Miles Traveled in Utah, Calendar Years 2005-2014											
Calendar Year	DUI/Alcohol- Related	DUI/Alcohe Fatality per 10,000	Rates	DUI/Alcohol-Related Fatality Rates per 100 Million Vehicle Miles Traveled									
	Fatalities*	Population as of July 1	Rate	Vehicle Miles Traveled	Rate								
2005	22	2,505,844	0.09	25,129,538,952	0.09								
2006	39	2,576,228	0.15	26,166,885,473	0.15								
2007	42	2,636,077	0.16	26,824,244,333	0.16								
2008	34	2,691,122	0.13	25,883,467,343	0.13								
2009	31	2,731,558	0.11	26,217,108,843	0.12								
2010	25	2,774,663	0.09	26,617,169,711	0.09								
2011	39	2,813,923	0.14	26,379,900,505	0.15								
2012	20	2,852,589	0.07	26,637,413,207	0.08								
2013	23	2,900,872	0.08	27,014,745,900	0.09								
2014	45	2,942,902	0.15	27,574,227,734	0.16								
	Department of Public Sa elated fatalities include of			ne drivers had a BAC of ≥ .08.									

The figure below illustrates the rates of DUI/Alcohol-related fatalities in Utah for calendar years 2005 through 2014, per 100 million vehicle miles traveled. From CY 2013 to CY 2014, the DUI/Alcohol-related fatality rate per 100 million vehicle miles traveled increased significantly, from 0.09 to 0.16.



#### Rates of DUI/Alcohol-Related Fatalities in Utah, Per 100 Million Vehicle Miles Traveled, Calendar Years 2005-2014

Source: Utah Department of Public Safety, Highway Safety Office

#### **DUI/Drug-Related Crashes, Injuries and Fatalities**

The following table shows the number of DUI-related vehicle crashes, injuries and fatalities involving drugs only (no alcohol or BAC less than .08) for available years. The most common types of drugs found in fatal drug-related crashes in CY 2014 were THC (Marijuana), opiates (Oxycodone, Morphine and Hydrocodone); and Methamphetamine. The number of fatalities that were DUI/drug-related decreased almost 16 percent, from 45 in CY 2013 to 38 in CY 2014.

DUI/I	Drug-Rel	ated Cra	shes, Inj	uries an	d Fatali	ties in l	Jtah, CY	2007-20	14
Calendar	Crashes			Injuries			Fatalities		
Year	Total Crashes	DUI/ Drug Crashes*	Percent DUI/ Drug	Total Injured Persons	DUI/Drug Injured Persons	Percent DUI/ Drug	Total Crash Fatalities	DUI/Drug Fatalities**	Percent DUI/ Drug
2007	61,245	158	0.3%	27,420	113	0.4%	299	16	5.4%
2008	56,367	565	1.0%	24,673	428	1.7%	276	12	4.3%
2009	51,367	547	1.1%	22,847	443	1.9%	244	36	14.8%
2010	49,368	525	1.1%	21,675	382	1.8%	253	26	10.3%
2011	52,287	603	1.1%	22,325	388	1.7%	243	30	12.3%
2012	50,600	548	1.1%	22,336	383	1.7%	217	37	17.1%
2013	55,637	567	1.0%	22,740	393	1.7%	220	45	20.5%
2014	54,036	320	0.6%	Data not av	ailable in time	for report.	256	38	14.8%

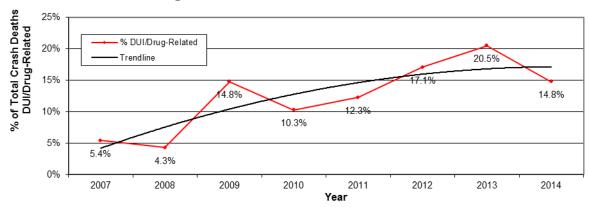
Source: Utah Department of Public Safety, Highway Safety Office

\*DUI/drug-related crashes include only those incidents that involved drugs and no alcohol.

\*\*DUI/drug-related fatalities include only drivers who tested positive for drugs and had a BAC of < .08.

Note: Drug presence does not necessarily imply impairment. For many drug types, drug presence can be detected long after any impairment that might affect driving has passed. Also, whereas the impairment effects for various concentration levels of alcohol is well understood, little evidence is available to link concentrations of other drug types to driver performance.

The figure below illustrates the trend in Utah's DUI/drug-related crash fatalities from calendar years 2007 through 2014.



## Percentage of Total Crash Fatalities That Were DUI/Drug-Related in Utah, Calendar Years 2007-2014

Source: Utah Department of Public Safety, Highway Safety Office

## Adjudications & Sanctions

## **Adjudications and Sanctions**

DUI offenses are classified either as misdemeanors or felonies, depending on the type of offense and whether it is a repeat offense. The Justice Courts, which are sponsored by municipalities and counties, handle DUI offenses classified as class B misdemeanors. DUI offenses classified as class A misdemeanors and felonies are under the jurisdiction of the state's District Courts. A DUI offense is classified as a class A misdemeanor if it involves bodily injury, a passenger under 16, or a passenger under 18 if the driver is 21 or older. A DUI offense is classified as a third degree felony if it is a third or subsequent offense within 10 years, if it involves serious bodily injury, or if the person has any prior felony DUI conviction or automobile homicide conviction.

#### **Justice Court DUI Data**

#### **Justice Court DUI Cases and Outcomes**

The following table shows the outcomes of the 8,313 DUI cases Utah's Justice Courts during FY 2015. There were only 47 fewer cases than in the previous year. Almost 55 percent of cases resulted in a guilty plea or verdict, with about 12 percent dismissed or not guilty. This table does not represent the actual DUI conviction rate, however, as it includes cases filed in previous fiscal years that were not resolved until FY 2015. In addition, 2,782 cases were still pending resolution at the close of FY 2015.

Justice Court DUI	FY 2013		FY 2014		FY 2015		% Change	
Case Outcomes	Number	Percent	Number	Percent	Number	Percent	FY 14 – FY 15	
Guilty	5,205	57.7%	4,764	57.0%	4,541	54.6%	-4.7%	
Dismissed or Not Guilty	827	9.2%	805	9.6%	990	11.9%	+23.0%	
Cases Pending	2,991	33.1%	2,791	33.4%	2,782	33.5%	-0.3%	
TOTAL	9,023	100.0%	8,360	100.0%	8,313	100.0%	-0.6%	
Source: Utah Administrative Offi	Source: Utah Administrative Office of the Courts							

#### Justice Court Repeat DUI Offender Data

The Justice Courts also track how repeat DUI offenders are handled. In the table on the following page, which includes data for fiscal years 2013, 2014 and 2015, the first column shows if the offender was charged as a first-time offender or a repeat offender.

The second column indicates how many of those in the first column actually met that criterion. The last column shows how the offender was sentenced. In FY 2015 for example, about 14 percent of DUI offenders were charged with a second offense, while 17 percent were actually second-time offenders, and almost 16 percent were sentenced as second-time offenders. Discrepancies between charges and sentencing are not unusual. An offender's sentence is dependent upon the conviction, which may or may not be the same as the offense charged due to plea bargains or court procedural issues.

Justic	Justice Court Repeat DUI Offender Data for Fiscal Years 2013-2015 <sup>2</sup>										
	Offense Was			Offense Was			Offense Was				
Offense	Ch	arged A	s		Actually	/	Ser	ntenced	tenced As		
	FY 13	FY 14	FY 15	FY 13	FY 14	FY 15	FY 13	FY 14	FY 15		
1 <sup>st</sup> Offense	84.7%	80.0%	85.0%	82.2%	80.2%	81.9%	83.6%	82.4%	84.2%		
2 <sup>nd</sup> Offense	15.2%	16.5%	13.9%	16.8%	18.6%	17.2%	16.0%	17.3%	15.6%		
3 <sup>rd</sup> Offense	0.2%	1.5%	0.5%	0.7%	0.8%	0.7%	0.3%	0.2%	0.1%		
4 <sup>th</sup> Offense	0.0%	1.3%	0.2%	0.2%	0.2%	0.1%	0.1%	0.1%	0.0%		
5 <sup>th</sup> or Greater Offense	0.0%	0.7%	0.3%	0.1%	0.2%	0.1%	0.0%	0.0%	0.0%		
TOTAL	AL 100.0% 100% 100% 100% 100% 100% 100% 10										
Source: Utah Adr	ninistrative Of	fice of the C	ourts								

#### **Justice Court DUI Case Information and Sanctions**

Additional DUI-related case information collected by the Justice Courts is shown in the table below. The table includes data for those Justice Courts in the Courts Information System (CORIS). The data indicate in FY 2015 judges ordered offenders to complete an educational series in 2,438 cases, ordered substance use disorder treatment in 1,828 cases, and that ignition interlock devices were ordered in 586 cases.

Justice Court DUI Case Information and Sanctions	FY 2013	FY 2014	FY 2015
Number of Justice Courts Providing Data	121	117	120
Blood/Breath Alcohol Content (BAC) Known	3,224	3,130	3,046
Substance Use Disorder Screening and Assessment	3,456	3,826	3,090
Substance Use Disorder Treatment Ordered	2,144	2,156	1,828
Educational Series Ordered	2,629	2,494	2,438
Ignition Interlock Ordered	767	728	586
Supervised (Non-Court) Probation	1,760	1,505	1,641
Electronic Monitoring	214	227	226
Enhancement Notification	1,382	1,682	2,635
Source: Utah Administrative Office of the Courts			

<sup>&</sup>lt;sup>2</sup> The cases in the table represent only those for which the number of the offense was known. In addition, the following cases were not included: bail forfeiture, deceased, declined, dismissed, not guilty, remanded, and transferred.

THIRTEENTH ANNUAL DUI REPORT TO THE UTAH LEGISLATURE

#### **District Court DUI Data**

As shown in the table below, Utah's District Courts disposed 2,368 DUI cases during FY 2015, 264 more than in FY 2014.

DUI in Utah's District Courts	FY 2013	FY 2014	FY 2015	% Change FY 14 – FY 15
District Court Cases Disposed	2,305	2,104	2,368	+12.5%
Source: Utah Administrative Office of the Courts				

#### **District Court DUI Case Outcomes**

The table below shows case outcomes by Judicial District for the 2,368 DUI cases disposed by Utah's eight District Courts during FY 2015. Nearly 74 percent of the cases resulted in a guilty plea or verdict, and the defendant was found not guilty in only one case. Fourteen percent of the cases were dismissed. This table is not a depiction of the District Courts' actual DUI conviction rates, as it includes only those cases that were disposed during FY 2015. Pending cases were not included in the data analysis.

FY 2015 D	istrict	Cour	t DUI	Case	Outco	omes	by Ju	dicial	District	ł
DUI Case			Ju	dicial	Distr	ict				
Outcomes	1 <sup>st</sup>	2 <sup>nd</sup>	3 <sup>rd</sup>	4 <sup>th</sup>	5 <sup>th</sup>	6 <sup>th</sup>	7 <sup>th</sup>	<b>8</b> <sup>th</sup>	Total	Percent
Deceased	1	0	1	1	1	0	0	0	4	0.2%
Declined Prosecution	0	0	1	0	0	0	0	0	1	<0.1%
Dismissed	16	50	109	95	25	19	11	13	338	14.3%
Diversion	0	0	0	0	0	0	0	0	0	<0.1%
Guilty	97	343	497	432	140	85	57	99	1,750	73.9%
No Contest	1	8	4	22	4	4	0	3	46	1.9%
Not Guilty	0	0	0	0	1	0	0	0	1	<0.1%
Plea in Abeyance	0	1	2	5	1	6	0	1	16	0.7%
Remanded	1	5	51	5	4	1	0	2	69	2.9%
Transferred	1	4	91	46	0	1	0	0	143	6.0%
TOTAL	117	411	756	606	176	116	68	118	2,368	100.0%
Source: Utah Administrative	Office of	the Cour	ts	-	-					

#### **District Court Repeat DUI Offender Data**

The District Courts also track how repeat DUI offenders are handled. In the table on the following page, which includes data for fiscal years 2013, 2014 and 2015, the first column shows if the offender was charged as a first-time offender or a repeat offender. The second column indicates how many of those in the first column actually met that criterion. The last column shows how the offender was sentenced. In FY 2015 for example, 18 percent of DUI offenders were charged with a second offense, while 24 percent were actually second-time offenders, and 21 percent were sentenced as second-time offenders. Discrepancies between charges and sentencing are not unusual. An offender's sentence is dependent upon the conviction, which may or may not be the same as the offense charged due to plea bargains or court procedural issues.

District	District Court Repeat DUI Offender Data for Fiscal Years 2013-2015 <sup>3</sup>									
Offense	-	ense W harged /			iense W Actually			iense W ntenced		
	FY 13	FY 14	FY 15	FY 13	FY 14	FY 15	FY 13	FY 14	FY 15	
1 <sup>st</sup> Offense	49%	50%	59%	52%	50%	52%	56%	56%	58%	
2 <sup>nd</sup> Offense	16%	17%	18%	18%	22%	24%	18%	19%	21%	
3 <sup>rd</sup> Offense	31%	28%	19%	25%	22%	18%	23%	21%	18%	
4 <sup>th</sup> Offense	1%	4%	2%	1%	4%	4%	1%	3%	2%	
5 <sup>th</sup> -10 <sup>th</sup> Offense	2%	1%	2%	4%	2%	2%	2%	1%	1%	
TOTAL	100%	100%	100%	100%	100%	100%	100%	100%	100%	
Source: Utah Admin	istrative Off	ice of the Co	ourts							

#### **District Court DUI Case Information and Sanctions**

Other DUI-related case information, including sanctions ordered, is also collected by the District Courts. The table below includes the FY 2015 data for those cases where the values were known. The table shows judges ordered offenders to complete an educational series in 289 cases, ordered substance use disorder treatment in 799 cases, and that ignition interlock devices were ordered in 283 cases.

District Court DUI Case Information and Sanctions	FY 2013	FY 2014	FY 2015
Blood/Breath Alcohol Content (BAC) Known	455	411	563
Substance Use Disorder Screening and Assessment	693	622	754
Substance Use Disorder Treatment Ordered	630	616	799
Educational Series Ordered	308	258	289
Ignition Interlock Ordered	275	265	283
Supervised (Non-Court) Probation	887	830	979
Electronic Monitoring	116	109	148
Enhancement Notification	100%	100%	100%
Source: Utah Administrative Office of the Courts	<u>.</u>	<u>.</u>	

The DUI Sentencing Matrix included at the end of this report provides detailed information regarding DUI offense classifications and sanctions.

<sup>&</sup>lt;sup>3</sup> The cases in the table represent only those for which the number of the offense was known. In addition, the following cases were not included: bail forfeiture, deceased, declined, dismissed, not guilty, remanded, and transferred.

## Driver License Control

### **Driver License Control**

The Department of Public Safety's Driver License Division is required to suspend or revoke the license of a person who has been convicted or sanctioned for the following:

- Driving under the influence
- Driving with any measurable controlled substance metabolite in the body
- Not a Drop violation
- Refusal to submit to a chemical test
- Automobile homicide
- "No-alcohol" conditional license
- Alcohol restricted driver (ARD) violation
- Interlock restricted driver (IRD) conviction

#### **Alcohol Hearing Statistics**

When a driver is arrested for DUI, the license is taken and a 30-day temporary license is issued. Drivers may request a license hearing within 10 days, and the Driver License Division must schedule the hearing within the 30-day period of the temporary license. As shown in the table below, there were 4,642 requested alcohol hearings held in FY 2015. The Division is unable to take any action against a driver if the arresting officer does not appear at the hearing. To improve appearance rates, the Division offers a telephonic option whereby officers or offenders can phone in for the hearing. In 2,114 of the cases, at least one of the parties called in for the hearing.

FY 2015 Alcohol Hearing Statistics									
ACD Code	Total # of Hearings	No Officer/ No Action	No Officer Telephonic	Other No Action	Total No Action	Total Telephonic			
Per Se	3,940	792	243	556	1,348	1,773			
Not a Drop	80	26	11	13	39	73			
Refusal	622	60	33	62	122	268			
TOTAL	4,642	878	287	631	1,509	2,114			
Source: Utah Depa	artment of Public	Safety, Driver License	Division						



## Screening, Assessment, Education and Treatment

#### **Screening and Assessment**

As part of any sentence for a DUI offense, Utah law requires offenders to participate in a screening and, if indicated by the screening, an assessment. A screening involves gathering information that is used to determine if an individual has a problem with alcohol and/or other substance abuse, and if so, whether an indepth clinical assessment is appropriate. An assessment is a collection of detailed information concerning the individual's alcohol and/or other substance abuse, emotional and physical health, social roles, and other relevant areas of the individual's life. The assessment is used to determine the need for substance use disorder treatment.<sup>4</sup> The following table shows the orders for substance use disorder screening and assessment by the District and Justice Courts in FY 2015, for those cases where the values were known.

Substance Use Disorder Screening and Assessment Ordered by the Courts	FY 2013	FY 2014	FY 2015
Justice Courts	3,456	3,826	3,090
District Courts	693	622	754
Source: Utah Administrative Office of the Courts			

#### **Education**

For a first DUI offense and for a second offense within 10 years, the sentence must include participation in an educational series if the court does not order treatment. The purpose of DUI education is to "address any problems or risk factors that appear to

<sup>&</sup>lt;sup>4</sup> Center for Substance Abuse Treatment, *Screening and Assessment for Alcohol and Other Drug Abuse Among Adults in the Criminal Justice System*, Treatment Improvement Protocol (TIP) Series, #7.

be related to use of alcohol and other drugs and attempt to help the individual recognize the harmful consequences of inappropriate use, with special emphasis placed on the dangers of drinking and driving."<sup>5</sup> Utah DUI offenders sentenced to an educational series attend the PRIME For Life® (PFL) program developed by the Prevention Research Institute (PRI). "PRIME For Life® is a motivational intervention that provides education and strategies for individuals who have experienced problems due to highrisk alcohol or drug use. PFL is an interactive experience designed to motivate and guide individuals toward making low-risk choices and adopting more accurate beliefs about personal risk that will support those low-risk choices. The program provides research-based, low-risk guidelines and assists participants in making choices to best protect what they value."<sup>6</sup>

The following table shows the orders for the educational series by the Justice and District Courts in FY 2015, for those cases where values were known.

Educational Series Ordered by the Courts	FY 2013	FY 2014	FY 2015
Justice Courts	2,629	2,494	2,438
District Courts	308	258	289
Source: Utah Administrative Office of the Courts			

#### **Treatment**

For a first and second DUI offense, the court *may* order treatment; for a third or subsequent offense within 10 years, the court *must* order substance use disorder treatment. "Treatment involves the application of planned procedures to identify and change patterns of behavior that are maladaptive, destructive, and/or injurious to health; or to restore appropriate levels of physical, psychological and/or social functioning. DUI offenders assessed as meeting the diagnostic criteria for a substance use disorder should participate in a treatment program in addition to, or in lieu of, the educational course."<sup>7</sup> Treatment should address both alcohol and other substance use disorders. The level of treatment needed (e.g., day treatment, outpatient, intensive outpatient, residential) is determined by the assessment on the basis of the severity of the substance use disorder. The table below shows the orders for substance use disorder treatment by the Justice and District Courts in FY 2015, for those cases where the values were known.

Substance Use Disorder Treatment Ordered by the Courts	FY 2013	FY 2014	FY 2015
Justice Court	2,144	2,156	1,828
District Court	630	616	799
Source: Utah Administrative Office of the Courts			

<sup>&</sup>lt;sup>5</sup> Utah Sentencing Commission, *DUI Best Sentencing Practices Guidebook*, 2003.

<sup>&</sup>lt;sup>6</sup>Stafford, P., Beadnell, B., Rosengren, D.B., Carter-Lunceford, C., & Huynh, H. (2012, April). *PRIME For Life UTAH 2011 Evaluation Report Executive Summary.* Lexington, KY: Prevention Research Institute.

<sup>&</sup>lt;sup>7</sup> Utah Sentencing Commission, *DUI Best Sentencing Practices Guidebook*, 2003.



UTAH'S DEADLIEST PREDATORS DON'T PREV ON INNOCENT LIVES. NEVER DRINK AND DRIVE



## Utah's Impaired Driving Media Campaign

The Utah Department of Public Safety's Highway Safety Office conducts a statewide mass media campaign that supports planned DUI saturation patrols, melding the effort into these successful, high visibility enforcement efforts. The primary goal of this media campaign is to reduce the incidence of impaired driving in Utah by raising awareness of the dangers of driving under the

influence. The campaign focuses on community mobilization, bringing together law enforcement, media, local businesses, and community officials to share the prevention message and curb impaired driving. The campaign also aims to educate Utah's citizens about DUI, one of America's most frequent and deadliest crimes. <u>http://drivesober.org/</u>





Partnerships with Utah State University and University of Utah Tailgate Groups

Partnership with Station Park in Farmington



Partnerships with Lumpys, Piper Down and the Green Pig Social Clubs

Partnership with Scheels

UTAH DUI SI	Irrent as of May 12, 2015)		
Court-Ordered Sentencing	MISDEMEANOR DUI		
	FIRST OFFENSE	SECOND OFFENSE WITHIN 10 YEARS	FELONY DUI
<b>CLASSIFICATION</b> (§41-6a-503)	<ul> <li>CLASS B MISDEMEANOR</li> <li>CLASS A MISDEMEANOR:</li> <li>if bodily injury<sup>1</sup></li> <li>if passenger is under 16</li> <li>if passenger is under 18 and driver is 21 or older</li> </ul>	CLASS B MISDEMEANOR CLASS A MISDEMEANOR: • if bodily injury <sup>1</sup> • if passenger under 16 • if passenger is under 18 and driver is 21 or older	<ul> <li>THIRD DEGREE FELONY</li> <li>if third or subsequent offense within 10 years</li> <li>if serious bodily injury<sup>1</sup></li> <li>if any prior felony DUI conviction or automobile homicide<sup>1</sup> conviction</li> </ul>
<b>Jail</b> (§41-6a-505)	48 hours compensatory 240 hours compensatory 1,500 hours jail (62.		0-5 year prison term <b>OR</b> 1,500 hours jail (62.5 days) <b>OR</b> 1,500 hours electronic
<b>Fine, Surcharge,</b> <b>and Court</b> <b>Security Fee</b> (§41-6a-505) (§51-9-401)	SHALL order: \$700 minimum fine plus a \$630 surcharge plus a \$40 court security feeSHALL order: \$800 minimum fine plus a \$720 surcharge plus a \$40 court security fee		SHALL order: \$1,500 minimum fine plus a \$1,350 surcharge plus a \$40 court security fee, unless a 0-5 prison term is imposed
Screening, Assessment, Educational Series, Treatment (§41-6a-505)	SHALL order: • Screening • Assessment (if found appropriate by screening) • Educational series, unless treatment is ordered MAY order: • TreatmentSHALL order: • Screening • Assessment (if found appropriate by screening) • Educational series, unless treatment is ordered MAY order: • TreatmentSHALL order: • Screening • Assessment (if found appropriate by screening) • Educational series, unless treatment is orderedSHALL order: • Screening • Assessment (if found appropriate by screening) • Educational series, unless treatment is orderedSHALL order: • Screening • Assessment (if found appropriate by screening) • Educational series, unless treatment is orderedSHALL order: • Screening • Assessment • Treatment		<ul> <li>Screening</li> <li>Assessment</li> <li>Treatment as appropriate, unless 0-5 prison term is</li> </ul>
<b>Probation</b> <sup>3</sup> (§41-6a-507)	probation probation probation		SHALL order supervised probation if 0-5 prison term is not imposed
<b>Ignition</b> Interlock <sup>4</sup> (§41-6a-518) (§41-6a-530)	<ul> <li>MAY order:</li> <li>Ignition interlock</li> <li>SHALL order:</li> <li>Interlock if under 21</li> <li>Interlock for an ARD<sup>5</sup> violation OR describe on the record why such order not appropriate</li> </ul>	<ul> <li>SHALL order:</li> <li>Ignition interlock</li> <li>SHALL order:</li> <li>Interlock if under 21</li> <li>Interlock for an ARD<sup>5</sup> violation OR describe on the record why such order not appropriate</li> </ul>	<ul> <li>SHALL order:</li> <li>Ignition interlock</li> <li>SHALL order:</li> <li>Interlock if under 21</li> <li>Interlock for an ARD<sup>5</sup> violation OR describe on the record why such order not appropriate</li> </ul>
High BAC (.16 or higher) (§41-6a-505)	<ul> <li>Treatment and interlock<sup>4</sup> and/or ankle attached continuous transdermal alcohol monitoring device and/or electronic home confinement<sup>2</sup> OR describe on the record why such order(s) not appropriate</li> <li>Treatment and interlock<sup>4</sup> and/or ankle attached continuous transdermal alcohol monitoring device and/or electronic home confinement<sup>2</sup> OR describe on the record why such order(s) not appropriate</li> <li>Treatment and interlock<sup>4</sup> and/or ankle attached continuous transdermal alcohol monitoring device and/or electronic home confinement<sup>2</sup> OR describe on the record why such order(s) not appropriate</li> </ul>		<ul> <li>SHALL order:</li> <li>Supervised probation<sup>3</sup> if 0-5 prison term is not imposed</li> <li>Treatment and interlock<sup>4</sup> and/or ankle attached continuous transdermal alcohol monitoring device and/or electronic home confinement<sup>2</sup> OR describe on the record why such order(s) not appropriate</li> </ul>
Driver License Suspension (§41-6a-509)	Court <b>MAY</b> order <b>additional</b> 90 days, 120 days, 180 days, one year or 2 years	Court <b>MAY</b> order <b>additional</b> 90 days, 120 days, 180 days, one year or 2 years	Court <b>MAY</b> order <b>additional</b> 90 days, 120 days, 180 days, one year or 2 years

<sup>5</sup>Alcohol restricted driver

 <sup>&</sup>lt;sup>1</sup>A person is guilty of a separate offense for each victim suffering bodily injury, serious bodily injury or death, whether or not the injuries arise from the same episode of driving.
 <sup>2</sup>See §41-6a-506 for electronic home confinement provisions.
 <sup>3</sup>Supervised probation is also required for all violations of §41-6a-517 (driving with any measurable controlled substance or metabolite in the body).
 <sup>4</sup>Adoption of the ignition interlock restricted driver (IRD) provision (§41-6a-518.2) does not change the obligation of judges to impose interlock as a condition of production. condition of probation.

The following statutory provisions also apply to DUI offenders, although they do not require a court order. Failure to comply carries additional criminal sanctions.				
Statutory Provisions	FIRST OFFENSE		SECOND OR SUBSEQUENT OFFENSES WITHIN 10 YEARS	
Driver License Denial, Suspension, or Revocation				
Driving Under	If 21 or older: 120 days		If 21 or older: 2 years	
the Influence/ DUI Conviction	lf 19-20: Lor birthday	nger of one year or until 21 <sup>st</sup>	If 19-20: Longer of 2 years or until 21 <sup>st</sup> birthday	
(§41-6a-509)	If under 19: Until 21 <sup>st</sup> birthday		<b>If under 19:</b> Until 21 <sup>st</sup> birthday	
	Court may order sh the person complet appropriate; compl treatment, as deem of a violation of a n complied with all te probation; and prov	einstatement for Drivers Under 21: nortening of the suspension period after 6 months if tes a screening; completes an assessment if etes an education series or substance abuse ned appropriate by the court; has not been convicted notor vehicle law during the suspension period; has irms of probation or all court orders if not ordered to vides a sworn statement to the court that the person consumed alcohol during the suspension period.		
Driving with	If 21 or older		If 21 or older: 2 years	
Controlled Substance/	<b>If 19-20:</b> Longer of one year or until 21 <sup>st</sup> birthday		If 19-20: Longer of two years or until 21 <sup>st</sup> birthday	
Metabolite in	If under 19:	Until 21 <sup>st</sup> birthday	If under 19: Until 21 <sup>st</sup> birthday	
Body Conviction (§41-6a-517)	<b>Early License Reinstatement for Drivers Under 21:</b> Same as above, but sworn statement must include the person has not consumed a controlled substance not prescribed by a practitioner during the suspension period.			
Refusal of	If 21 or older: 18 months		If 21 or older: 36 months	
Chemical Test (§41-6a-521)	If under 21: Longer of 2 years or until 21 <sup>st</sup> birthday		<b>If under 21:</b> Longer of 36 months or until 21 <sup>st</sup> birthday	
Per se Arrest	If 21 or older: 120 days		If 21 or older: 2 years	
(§53-3-223)	If under 21:	-	If under 21: Longer of 2 years or until 21 <sup>st</sup>	
≥ .08 BAC, impaired to degree unsafe to drive, operating with metabolite of drug in system			birthday	
Not A Drop (§53-3-231) A person under 21 may not operate a vehicle or motorboat with detectable	If under 21: Until successful completion of substance abuse program recommendation, but not less than 6 months		<b>If under 21:</b> Until successful completion of substance abuse program recommendation, and the longer of 2 years or until 21 <sup>st</sup> birthday	
alcohol in body				
of Ignition Interlock Device (§53-3-1007) suspended until they have had an igniti interlock device is removed prior to the license shall be re-suspended until an i		suspended until they have had an ignition interlock device is removed prior to the	ed driver (IRD) shall have their driving privilege on interlock device installed in their vehicle. If the ending date of the interlock restriction period, the driver gnition interlock device is re-installed. This suspension ense sanctions as listed above.	
Other Sanctions				
IRD – Interlock Restricted Driver (§41-6a-518.2) An "interlock restricted driver" may not operate a motor vehicle without an ignition interlock system.	<ul> <li>18 months IRD for 1<sup>st</sup> DUI (§41-6a-502) if over 21</li> <li>3 years IRD for 1<sup>st</sup> Driving Without Ignition Interlock Device if IRD (§41-6a-518.2), Refusal to Submit to Chemical Test (§41-6a-521), or 1<sup>st</sup> DUI (§41-6a-502) if under 21</li> <li>3 years IRD for a combination of two of the following within 10 years: DUI (§41-6a-502), Refusal to Submit to Chemical Test (§41-6a-521), Controlled Substance/Metabolite (§41-6a-517), Alcohol-Related Reckless (§41-6a-512 – only violations prior to July 1, 2008), Impaired Driving (§41-6a-502.5), Driving with Controlled Substance/Bodily Injury or Death (§58-37-8(2)(g)), or Automobile Homicide (§76-5-207)</li> <li>6 years IRD for Automobile Homicide (§76-5-207)</li> <li>Note: Abeyances count as convictions, as defined in §41-6a-501; if all offenses are for Controlled Substance/Metabolite convictions, IRD does not apply</li> </ul>			
ARD – Alcohol Restricted Driver (§41-6a-529) An "alcohol restricted driver" may not operate or be in actual physical control of a vehicle with any measurable or detectable amount of alcohol in the person's body.	<ul> <li>2 years ARD for 1<sup>st</sup> DUI (§41-6a-502), Alcohol-Related Reckless (only violations prior to July 1, 2008), or Impaired Driving (§41-6a-502.5)</li> <li>2 years ARD for any Per se offense (§53-3-223)</li> <li>3 years ARD for any driving without an IID if an IRD (§41-6a-518.2) or driving with alcohol in body if an ARD (§41-6a-530) offense</li> <li>5 years ARD for 1<sup>st</sup> Refusal to Submit to Test (§41-6a-521) or Class A misdemeanor DUI (§41-6a-502)</li> <li>10 years ARD for 2<sup>nd</sup> offense, if 2<sup>nd</sup> offense is DUI (§41-6a-502), Alcohol-Related Reckless (only violations prior to July 1, 2008), Impaired Driving (§41-6a-502.5), or Refusal to Submit to Chemical Test (§41-6a-521); and 1<sup>st</sup> offense is DUI (§41-6a-502), Alcohol-Related Reckless (only violations prior to July 1, 2008), or Impaired Driving (§41-6a-502), Alcohol-Related Reckless (only violations prior to July 1, 2008), or Impaired Driving (§41-6a-502) or Automobile Homicide (§76-5-207)</li> <li>Lifetime ARD for any Felony DUI (§41-6a-502) or Automobile Homicide (§76-5-207)</li> </ul>			



CCJJ Utah State Capitol Complex Senate Office Building, Suite 330 P.O. Box 142330 Salt Lake City, Utah 84114-2330 Phone: 801-538-1031 • Fax: 801-538-1024 <u>http://justice.utah.gov</u>