# 35/90 Surcharge: Policy Issues and Recommendations

Bagels & Briefings presentation to the Legislature

January 31, 2017



# If you are sentenced to pay a fine in Utah Court...

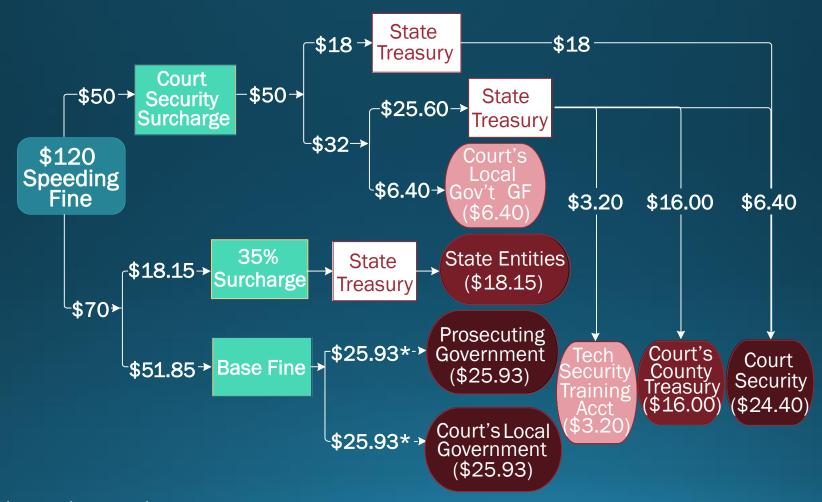


...this is the fine you see:

**\$120** for speeding 60 mph in a 50 mph zone

But behind the \$120 is this:

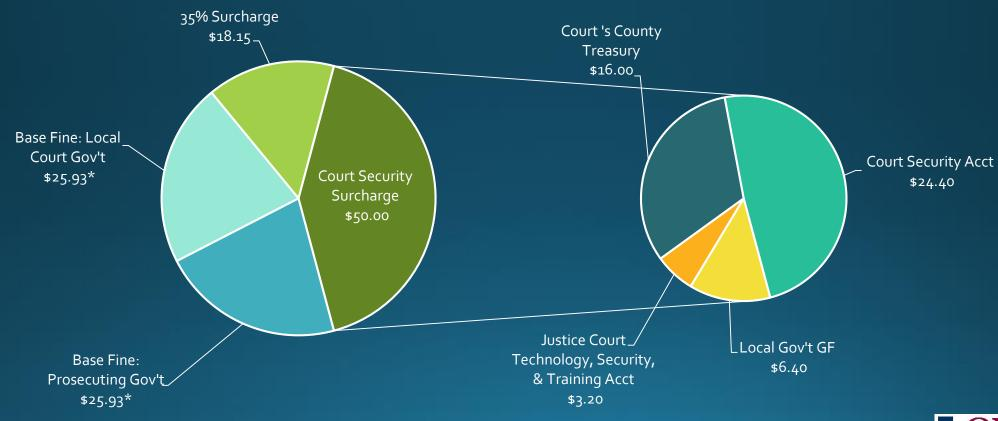
#### Justice Court Fine Distribution





#### Justice Court Fine Distribution (cont.)

#### Distribution of \$120 Speeding Fine





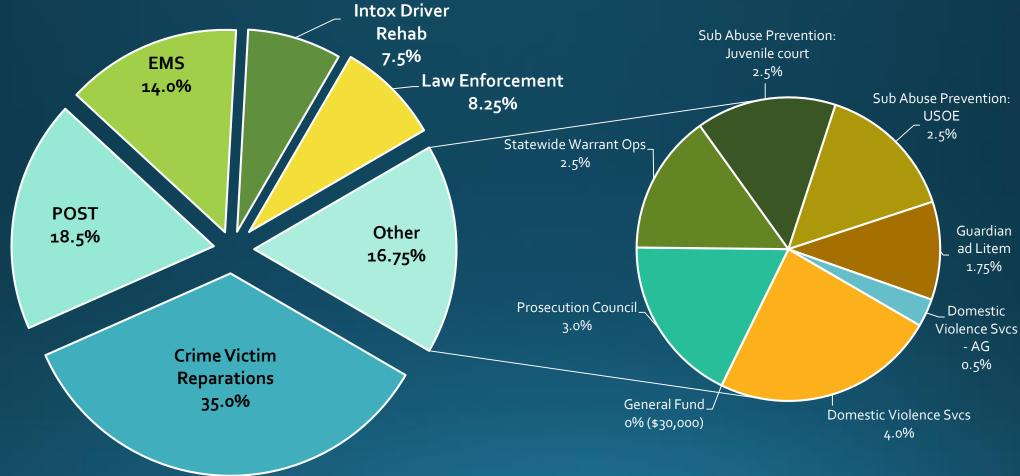
### State Entities funded by 35/90 Surcharge

| Surcharge accounts                                 | % allocated |
|--|-------------|
| Crime Victim Reparations and Assistance Fund       | 35.00%      |
| Public Safety Support Fund for POST                | 18.50%      |
| Emergency Medical Services                         | 14.00%      |
| Law Enforcement Services                           | ~8.25%      |
| Intoxicated Driver Rehabilitation                  | 7.50%       |
| Domestic Violence Support Services                 | 4.00%       |
| Public Safety Support Fund for Prosecution Council | 3.00%       |
| Statewide Warrant Operations                       | 2.50%       |
| Substance Abuse Prevention for Juvenile Courts     | 2.50%       |
| Substance Abuse Prevention for USOE                | 2.50%       |
| Guardian ad Litem                                  | 1.75%       |
| Domestic Violence Services for AG's Office         | 0.50%       |

Allocation of surcharge determined by Title 51, Chapter 9, Part 4, Criminal Conviction Surcharge Allocation



## State Entity Surcharge Allocation



Note: Actual percentages may slightly vary depending on the total amount of surcharges collected and appropriations from the Legislature.



### Legislative History of 35/90 Surcharge

#### • S.B. 73 (1993):

• Changed the allocations of the surcharge to several accounts, including the current levels for the Crime Victims Reparations fund (35%), the safety support fund for POST (18.5%), and the EMS Grants program (14.0%)

#### • H.B. 94 (1997):

- Added the Guardian ad Litem Services Account to the list of accounts funded by the surcharge
- Allocates 1.75% of the surcharge to the account

#### • S.B. 217 (2010):

- Increased 85% Surcharge to 90%
- Created the Law Enforcement Services Account, funded exclusively by the 90% surcharge at a rate of about 8.25%



## 35/90 Surcharge Collection

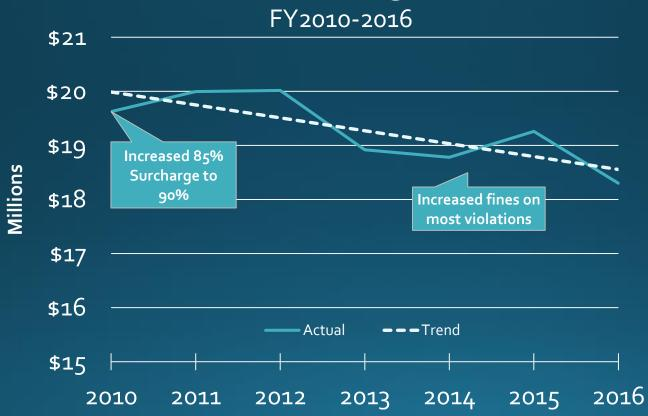
#### **Surcharges Collected by Percentage FY2010-2016**





## 35/90 Surcharge Collection

#### Total 35/90 Surcharge Collected





#### Questions to ponder

- 1. What explains those years when surcharge collection decreases?
- 2. What explains those years when surcharge collection increases?
- 3. Is the fluctuation in surcharge collection an issue that the Legislature must address?



# Question: What explains those years when surcharge collections <u>decrease</u>?

- To determine possible reasons, we examined the following data:
  - 1. Collection rates of fines, fees, and restitution in district courts
  - 2. FY 2015 data of all cases filed in justice and district courts
  - 3. Bail and Fine Schedules for 2013 and 2014
- Hypotheses:
  - 1. Changes in collection rates
  - 2. Decrease in case filings



## Hypothesis #1: changes in collection rates

- AOC keeps track of District court collection rates for fines, fees, and restitution
- Though sharp fluctuations have occurred in the past, collection rates are fairly steady from one quarter to the next
- Collection rates improving slightly over last two fiscal years



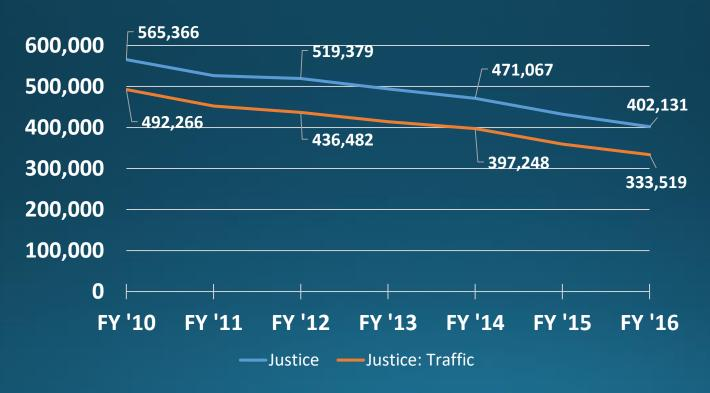
#### Hypothesis #2: decrease in case filings

- Case filings, especially in justice courts, have steadily decreased since FY2010
- The decrease has been remarkably steady (see graph on next slide)
- The decrease is matched by a similar decrease in traffic cases
- However, conviction rates (%) have remained stable



## Case filing decrease since FY2010

JUSTICE COURTS:
Total case filings vs. traffic case filings





## Why the decrease in case filings?

#### Two possible explanations:

- 1. Police recruiting and retention efforts are down since 2010
- Police are prioritizing enforcement of other crimes (i.e., property crimes) over traffic violations

## 35/90 Surcharge Collection

#### Total 35/90 Surcharge Collected



Trend in surcharge collection correlated with declining number of cases



# Question: What explains those years when surcharge collections increase?

- Hypotheses:
  - 1. Increase in fines in 2014
  - 2. Increase in upper surcharge percentage from 85%  $\rightarrow$  90% in 2010



#### Hypothesis #1: Fines increased in 2014

- Two major changes to criminal conviction fines:
  - Increase in court security surcharge in justice courts from \$40 to \$50
  - 2. Increase in overall fine amounts for numerous violations
- Changes were made to the bail and fine schedule by the Judicial Council, NOT by the Legislature



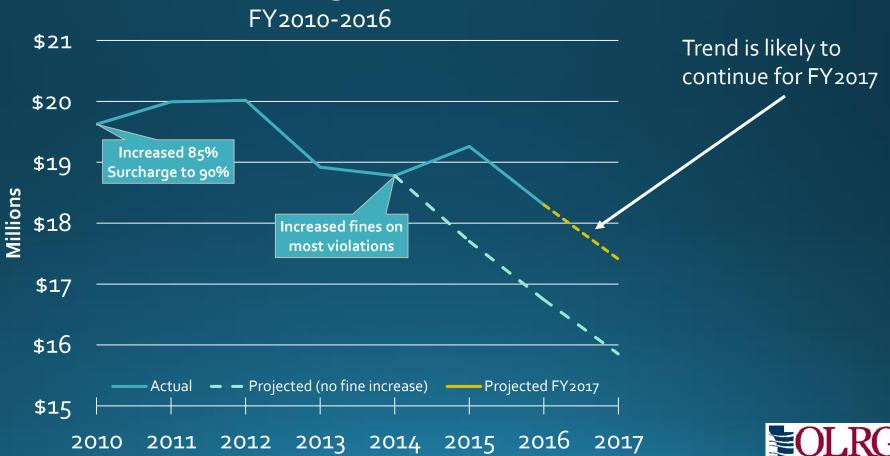
#### Impact of fine increases

- ~\$1.6 million in total additional surcharge revenue for cases in justice court
- ~\$3.4 million to local government for cases in justice court (money split evenly between justice courts and prosecutors)
- Impact from speeding tickets:
  - Speeding violations alone resulted in more than \$800K additional surcharge revenue for justice court cases
- Also additional revenue to the Division of Parks and Recreation and the Division of Wildlife Services, though amounts are miniscule



### Summary Impact of Fine Increases





#### Summary Impact of Fine Increases (cont.)

**35/90 Surcharge funds lost without fine increase** FY2015



## But is this really a problem?



### Non-Legislative Solutions

- Raise fines on the bail and fine schedule
- Step up/re-allocate enforcement efforts on traffic violations
- Change court sentencing guidelines
- Apply the Surcharge to more violations



### Legislative Solutions

- Increase Surcharge percentage amount
  - Example: Speeding fine subject to 40% Surcharge \$120 fine \$50 Court Security Surcharge = \$70 base fine

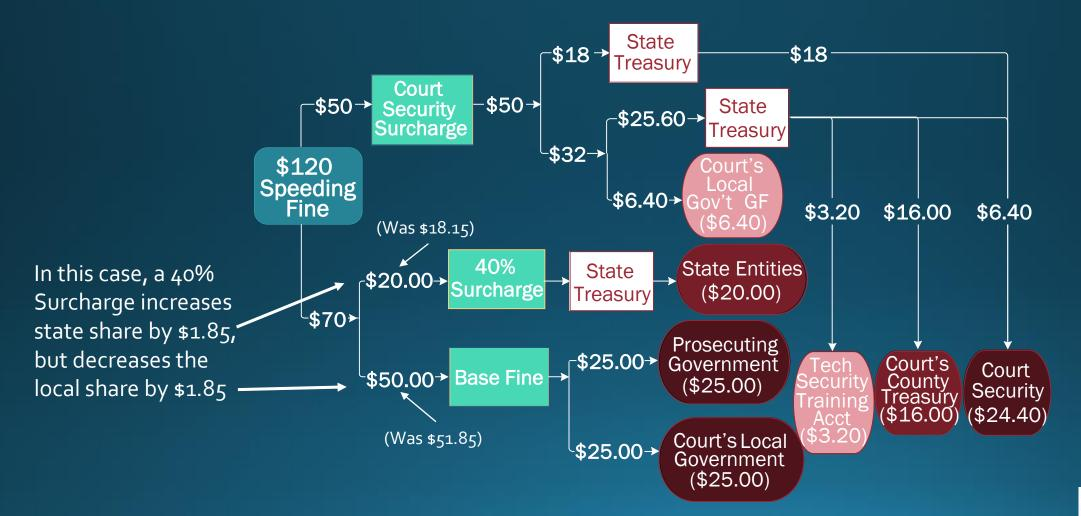
\$70 base fine => <u>\$20 Surcharge</u>, \$50 local fine

Current Surcharge: \$18.15

- Change funding arrangement:
  - Revenue targets
  - General Fund appropriations
- Levy additional fees in statute



## Changing Surcharge Percentage





### Key Takeaways

- Funding for state programs reliant on the surcharge has been trending downward due in part to a decrease in case filings since FY2010
- The legislature has several options available to preserve or increase funding to such programs if it believes the drop in revenue is a problem
- The legislature can also wait to see if revenue levels off



#### Questions?

• Contact:

#### **Gregg Girvan**

Policy Analyst: Law Enforcement and Criminal Justice

Office: 801-326-1652

Mobile: 385-226-7877

ggirvan@le.utah.gov