

ECONOMIC DEVLEOPMENT AND WORKFORCE SERVICES

Q. VAL HALE, EXECUTIVE DIRECTOR



Our Vision: Utah will lead the nation as the best performing economy and will be recognized as the premier global business environment and tourist destination.

Our Mission: GOED's mission is to enhance quality of life by increasing and diversifying Utah's revenue base and improving employment opportunities.



GOVERNOR'S ECONOMIC DEVELOPMENT BOARD



JERRY
OLDROYD
BALLARD
SPAHR LLP
SL COUNTY



MEL LAVITT
NEEDHAM AND
COMPANY
SUMMIT
COUNTY



CHRISTOPHER
CONABEE
UTAH
DEVELOPMENT
&
CONSTRUCTION
SUMMIT
COUNTY



MARGARET
JACOBS
SUNDANCE
INSTITUTE UTAH
ADVISORY
BOARD
SUMMIT
COUNTY



BRENT BROWN BRENT BROWN AUTOMOTIVE GROUP UTAH COUNTY



PETER
MOUSKONDIS
NICHOLAS AND
COMPANY
SL COUNTY



CARINE CLARK CEO, BANYAN UTAH COUNTY



TED WILSON FORMER SLC MAYOR SL COUNTY



DR. STEVE
NEELEMAN
HEALTHEQUITY
UTAH COUNTY



STEFANIE
BEVANS
DESIGN TO
PRINT &
STEAMROLLER
COPIES
WASHINGTON
COUNTY



SUSAN
JOHNSON
FUTURA
INDUSTRIES
NO. UTAH
WEBER
COUNTY



ANNETTE
MEIER
SDPI
DUCHESNE
COUNTY



ROGER KILLPACK SERVICE DRUG MILLARD COUNTY



ANDREA MOSS NELNET BANK SL COUNTY



LORENA RIFFO JENSON VOX CREATIVE SL COUNTY





ECONOMIC DEVELOPMENT

Definition: A program, group of policies, or activity that seeks to improve the economic well-being and quality of life for a community, by creating and/or retaining jobs that facilitate growth and provide a stable tax base.

UTAH NEEDS ECONOMIC DEVELOPMENT



Create Jobs



Fortify the Economy



Diversify Industry



Increase Tax Revenue



Increase Salaries



Improve Quality of Life



Expand/ Retain Businesses



Manage Growth





RECENT ACCOLADES

USNEWS

#1 Best Fiscal Stability

amazon.com

#1 State for Entrepreneurs

Newsweek

#1 Narrowest Wealth Gap

Bloomberg

#1 Upward Mobility




#3 Best State for Business

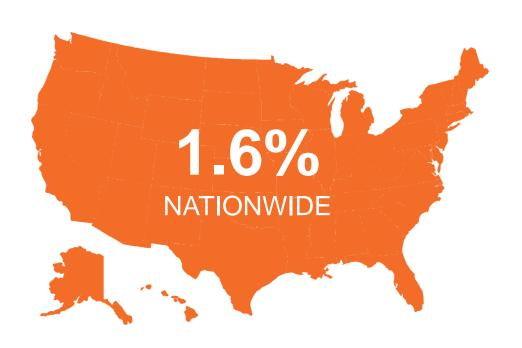


#1 Broadband Speeds in Western U.S.



UTAH: ECONOMIC LEADERSHIP

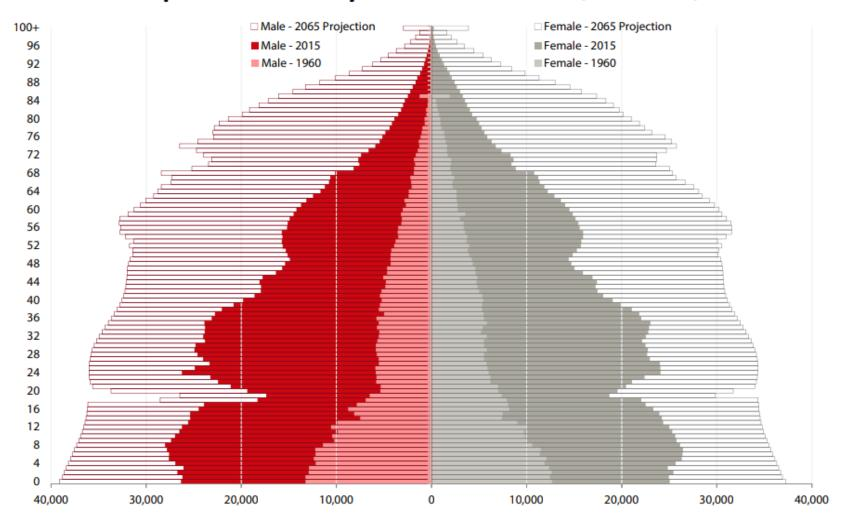




- **#1** Economic Outlook Since 2008
- **#1** Most Diverse State Economy



Utah Population Pyramid: 1960, 2015, & 2065



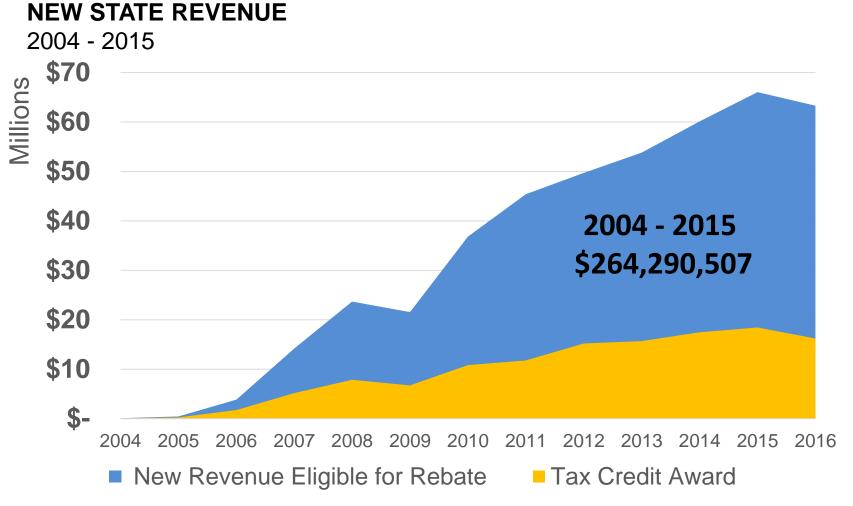


EDTIF OVERVIEW

- Began in 2005 to generate new state revenue
- Developed to make Utah competitive
 - All 50 states offer some type of business incentives
- Focuses on economic growth drivers
 - Capital Investment
 - Job Creation
 - Wages
- Post-Performance Tax Credit
 - ZERO funds allocated
 - ZERO tax payer risk



EDTIF PERFORMANCE





EDTIF TRENDS

CONTRACTS

SOURCING


PROJECTED WAGES

Contract lengths have shortened

2/3 of contracts are with in-state companies

Projected wages have grown

2012 11 years 23% **2017** 7 years 20%



In 2018, companies pay \$90,000 on average

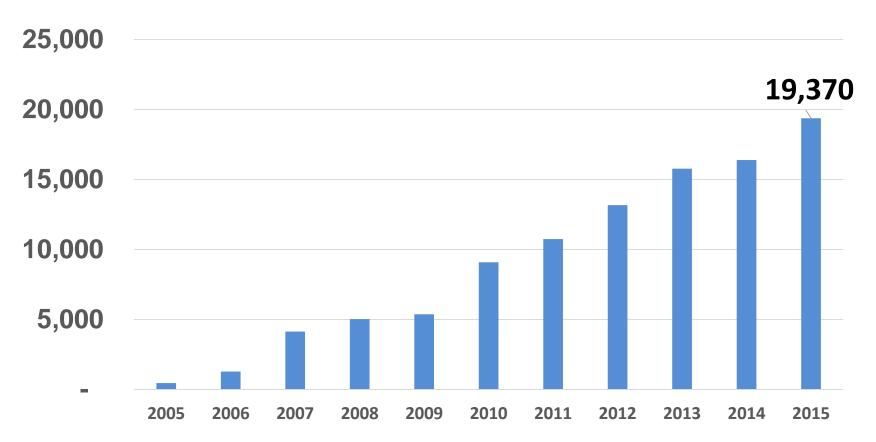




EDTIF PERFORMANCE

NEW INCREMENTAL JOBS

2005 – 2015 (Cumulative)













Nation & World

More than \$500M in extra revenue expected for Utah budget

Originally published February 21, 2018 at 4:56 pm

Utah's budget surplus surges to more than half a billion dollars

Details

Written by Bob Bernick, Contributing Editor Category: Today At Utah Policy

Created: 21 February 2018

Utah lawmakers now have \$581 million in additional revenues

By Lisa Riley Roche AND Dennis Romboy Published: February 21, 2018 3:00 pm Updated: Feb. 22, 2018 10:56 a.m.









Utah headed to \$130 million budget surplus, thanks to healthy economy

Analyst says low unemployment, fairly low wages prompt companies to move to Utah.

Utah Budget Surplus Tops Half A Billion Dollars

By NICOLE NIXON . FEB 21 2018





STATE COMPARISON

Arizona

\$ 9,000 per qualifying job

Colorado

 50% FICA back on highpaying jobs.

Georgia

\$4,000 per high paying job

Nevada

- \$2,000 per employee wage retention
- Supports hiring and retraining

Oregon

- Cash incentive based on estimated new state revenue
- 150% of county wage

Tennessee

• \$4,500 per job

Texas

- Cash grant for significant job creation and significant capital investment.
- Governor, Lt Governor must agree on each project





The Utah Film Commission supports the film industry in Utah by developing and promoting local workforce, businesses and locations and attracting film production in the state.

Operational Budget \$892,978

Motion Picture Incentive Program \$6.79 million in tax credits \$1.5 million in cash rebates







FY 2018 Economic Impact

\$69 million Film permits doubled from 2017

Rural Impact:

69% of film permits occur in rural Utah

Tourism

32% say film influenced their visit to Utah

Education & Training

4,000 Utah students in film & media programs

STORY IS UTAH

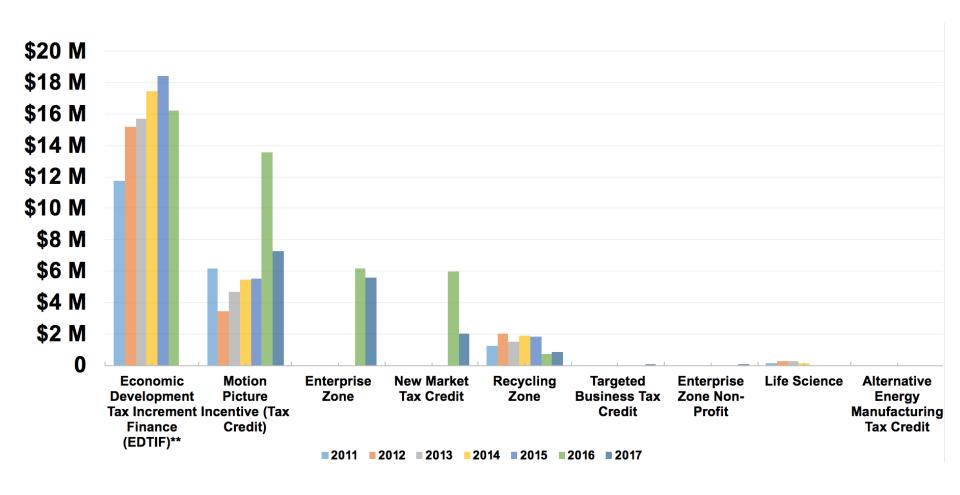


OFFICE OF RURAL DEVELOPMENT TAX CREDIT

- Enterprise Zone Non-profit Tax Credit 7 issued averaging \$1,254
- Enterprise Zone Tax Credit
 493 issued averaging \$11,334
- Targeted Business Tax Credit 1 issued at \$50,000
- Recycling Market Development Tax Credits 10 issued averaging \$83,868



TAX CREDIT TRENDS





THANK YOU

FOLLOW US: @BUSINESSUTAH BUSINESS.UTAH.GOV









