### USHE BOARD OF REGENTS OVERVIEW

January 29, 2020



## **50 YEARS OF USHE**

1969: 48,038 students, 6.4% minority

2019: 189,351 students, 20% minority

In 50 years, conferred nearly **1** million degrees and certificates



### **TOP PRIORITIES OF THE BOARD**

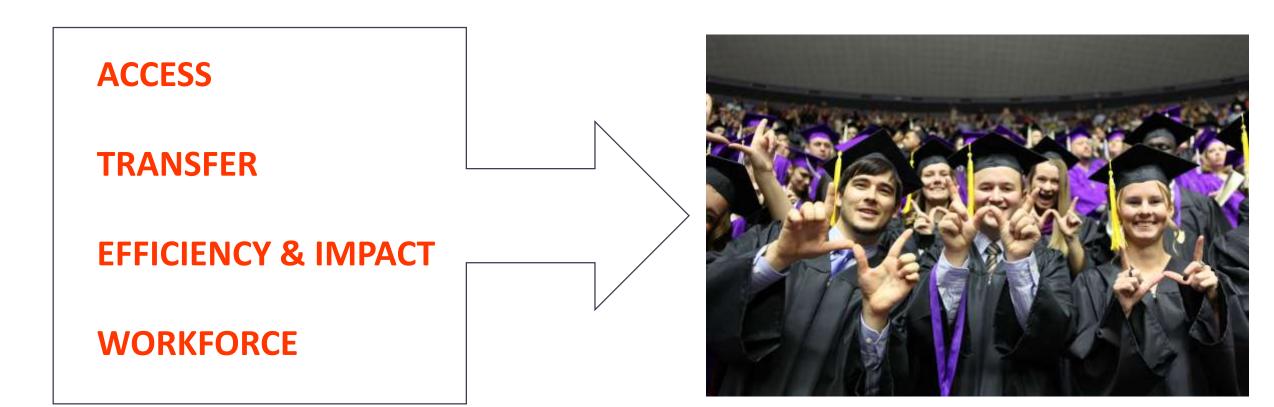
**ACCESS**: Make postsecondary education accessible

**TRANSFER**: Ensure seamless transfer of credit

**EFFICIENCY & IMPACT**: Enhance the efficiency and impact of the system

**WORKFORCE**: Engage with industry and students to meet workforce need

### **TOP PRIORITIES OF THE BOARD**



#### **ACCESS** *Building the workforce of tomorrow*

47% college-going rate – 3<sup>rd</sup>-lowest in the nation

50<sup>th</sup> in the nation for FAFSA completion

System offices are uniquely situated to work on statewide access issues

# **COLLEGE ACCESS ADVISORS**

First-ever joint resolution from USBE, UTech, and USHE Board of Regents supporting the college access advisors and urging cross-agency focus on postsecondary access for all Utah students





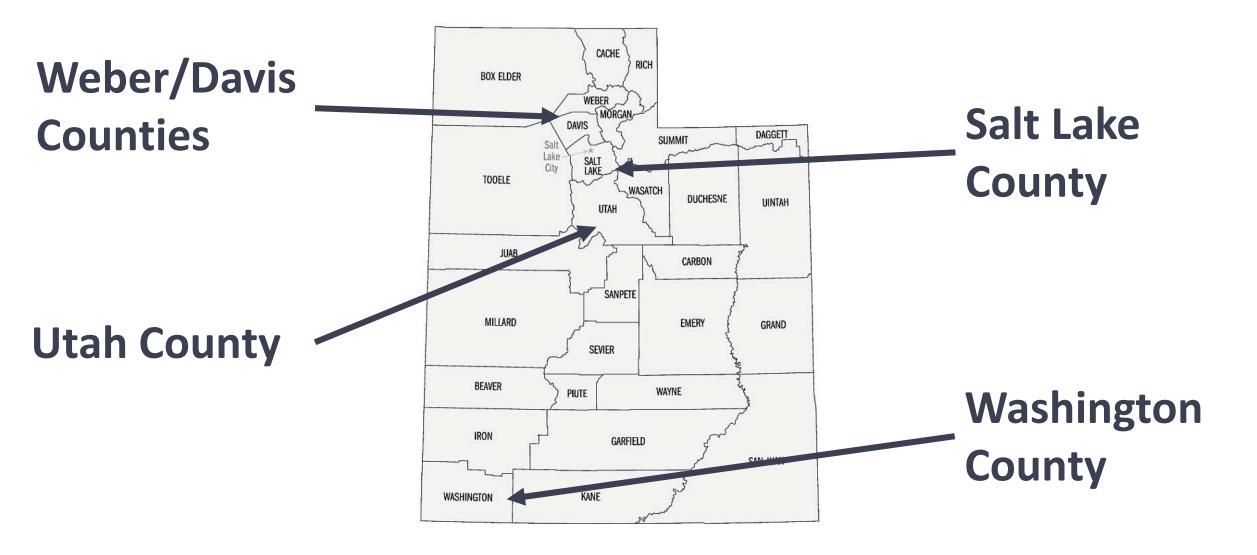
#### **COLLEGE ACCESS ADVISORS**

Recent college graduate, full-time, physically in the high school

Helps students on the milestones to college:

- College test prep & registration
- College applications
- Financial aid
- Connection to college campus
- Create a college-going culture

#### PHASE I: EXPANDED INTO 34 HIGH SCHOOLS IN 4 REGIONS



### 2019-2020 PROGRAM GOALS



- 1. Collect ACT scores for the entire senior class
- Percentage of seniors that complete the FAFSA: 45%
- Percentage of senior that complete one or more college application: 77%
- 4. Percentage of senior that complete three or more college application: 26%
- Percentage of seniors that have at least one 1-1 meeting: 70%
- Average percentage of seniors' parents or guardians that meet with an adviser at least once: 30%
- Average percentage of seniors that the adviser assisted with FAFSA: 55%

# PHASE II EXPANSION: FALL 2020

#### 2019-2020 Schools

Fremont High	Taylorsville High	
Weber High	Cottonwood High	
Roy High	Skyline High*	
Bonneville High	East High	
Layton High	West High	
Clearfield High	Highland High	
Ben Lomand High	West Jordan High	
Ogden High	Hillcrest High	
Mountain View	Dixie High	
Orem	Desert Hills High	
Westlake	Snow Canyon	
Timpview	Crimson High	
Provo	Hurricane High	
Springville	Water Canyon	
Payson	Pine View	
Cyprus High		
Hunter High		
Kearns High		
Granger High		

#### 2020-2021 New Schools\*

Bountiful High	Alta High	Box Elder High
Davis High	Corner Canyon High	North Sanpete High
Olympus High	Jordan High	Manti High
Northridge High	Brighton High	Gunnison valley High
Syracuse High	Murray High	North Sevier high
Viewmont High	Bingham High	Richfield High
Woods Cross High	Copper Hills High	South Sevier High
American Fork High	Herriman High	Piute High
Cedar Valley High	Mountain Ridge High	Canyon View High
Lehi High	Riverton High	Cedar High
Lone Peak High	Tooele High	Parowan High
Pleasant Grove High	Grantsville High	Milford High
Skyridge High	Stansbury High	Beaver High
Timpanogos High	Mountain Crest High	Panguitch High
Maple Mountain High	Ridgeline High	Bryce Valley High
Salem Hills High	Logan High	Escalante High
Spanish Fork High	Green Canyon High	Uintah High
Tintic High	Sky View High	Union High
luab High	Bear River High	* Tontati

\* Tentative schools

### **ACCESS: INCREASED COLLABORATION**

#### Hosted K-20 Summit in November

#### Utah Partners in Postsecondary Access

#### UTAH EDUCATION

K-20 Summit explores how to help students succeed in college — and life

By Marjone Cortez | Nov 14, 2019, 7.01pm MST

🝠 📑 SHARE



# **STUDENT TRANSFER**

Helping students keep the credit they earn

1 in 3 USHE students attend more than one institution

27% of Utahns have "some college, no degree" (20% nationally)

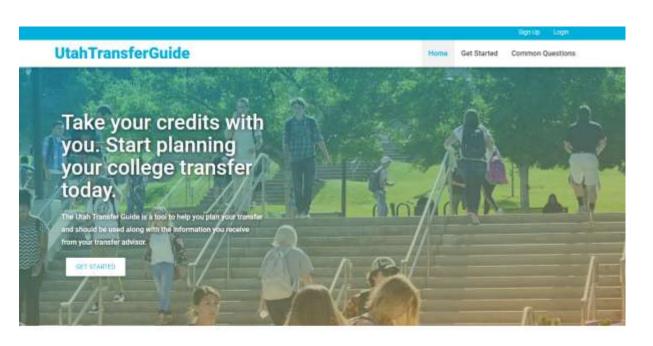
38,907 Utah high school students earned CE in 2018-19

• 60% enroll at a different institution than where they earned CE credit

https://ushe.edu/wp-content/uploads/pdf/reports/2017-5-Swirling-Joe-Curtin.pdf US Census Bureau, American Community Survey, 2017 5-yr estimates. https://ushe.edu/wp-content/uploads/pdf/reports/3-2019 CE annual report 2017-18.pdf

# **STUDENT TRANSFER**

- Utah Transfer Guide: Students learn how courses transfer across USHE
  - Coming next: Students can see how transfer courses fit into degree requirements for top majors
- Regents Transfer Council
- Majors Committees
- Prior Learning Assessment



#### **Transfer Resources**

Keep in mind, the process for transferring out of one college or university and into another varies at each one. Make sure you are working with both an advisor at your current college or university and an advisor at the college or university you are planning to transfer to.







ents

Veterans

Faculty & Advisors

#### **EFFICIENCY & IMPACT** *High quality, affordable education for students*

- 1. While Utah does have low tuition compared to national peers, how do we ensure college is affordable for Utahns?
- 2. How can we better administer state scholarship dollars?
- 3. How are capital facilities being utilized?
- 4. How do we maintain a high quality education for students while being as efficient as possible?
- 5. How can we better utilize state dollars to realize efficiencies through shared services and resources?

### **STUDENT SAFETY**





## **DEFINING AFFORDABILITY**

Tuition strategy development, including **defining affordability** 

- Kem C. Gardner Policy Institute study Nov. 2018
- USHE Tuition and Fees as % of Utah Household Income March 2019
- Affordability task force January 2020

# IMPROVE ADMINISTRATION OF STATE SCHOLARSHIP DOLLARS

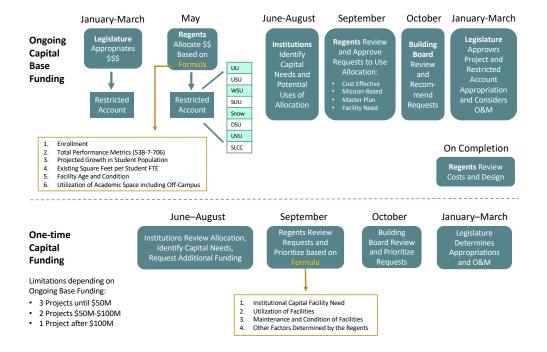
State Scholarship Taskforce Recommendations:

- Move administration of state scholarships to institutions
- Simplify scholarship requirements
- Determine right mix of state funding per scholarship

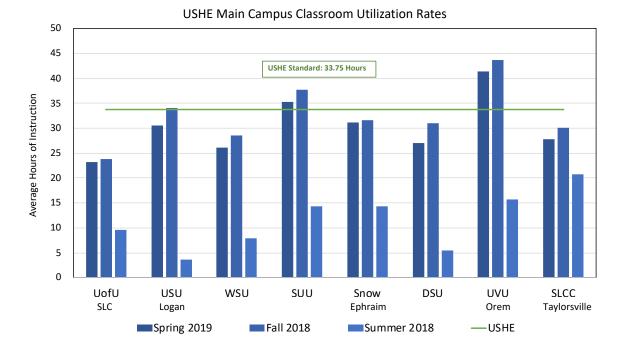
# CAPITAL PRIORITIZATION & SPACE UTILIZATION

#### **New Capital Prioritization Process**

#### SB 102 - Utah System of Higher Education - Capital Funding Model



#### Measurement of space utilization



# WORKFORCE

Meeting needs and staying innovative

72% of students enroll in postsecondary education to get a good job

With the pace of change accelerating, more must be done to collaborate as a state to align with industry needs



# **COMMISSIONER'S OFFICE UPDATES**

- Greater emphasis on workforce alignment
- Improve data
- Clarify role of technical education
- Updates to staffing and budget

# **USHE 2020-21 BUDGET REQUEST**

- 1. Compensation and Mandatory Increases
- 2. Performance Funding Priorities \$29,500,000
- 3. College Access Advisors
- Technical Education Priorities
- Growth Funding
- Operation and Maintenance

- \$ 3,000,000
- \$ 1,754,200
- \$ 3,916,000
- \$ 528,200