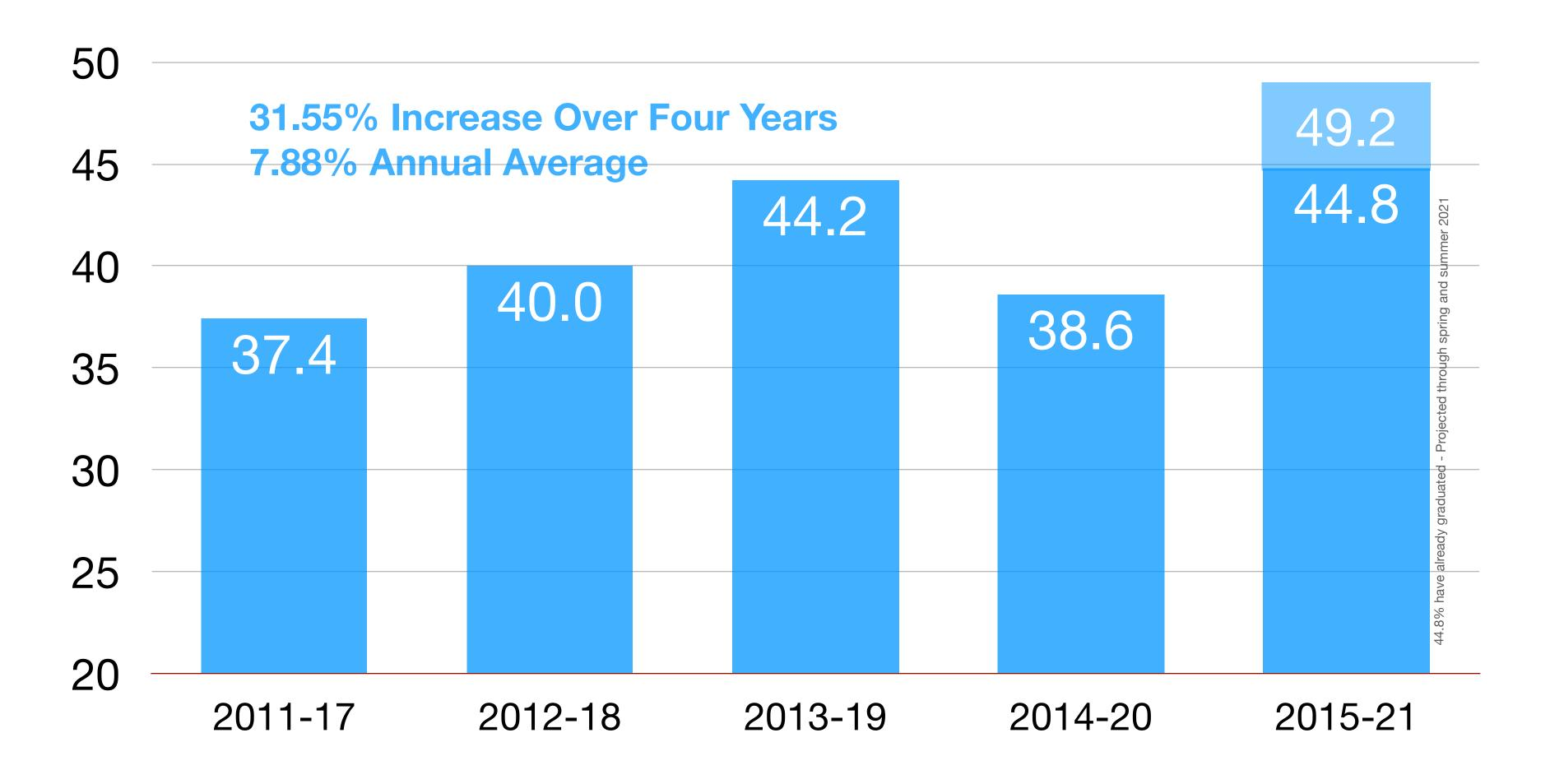
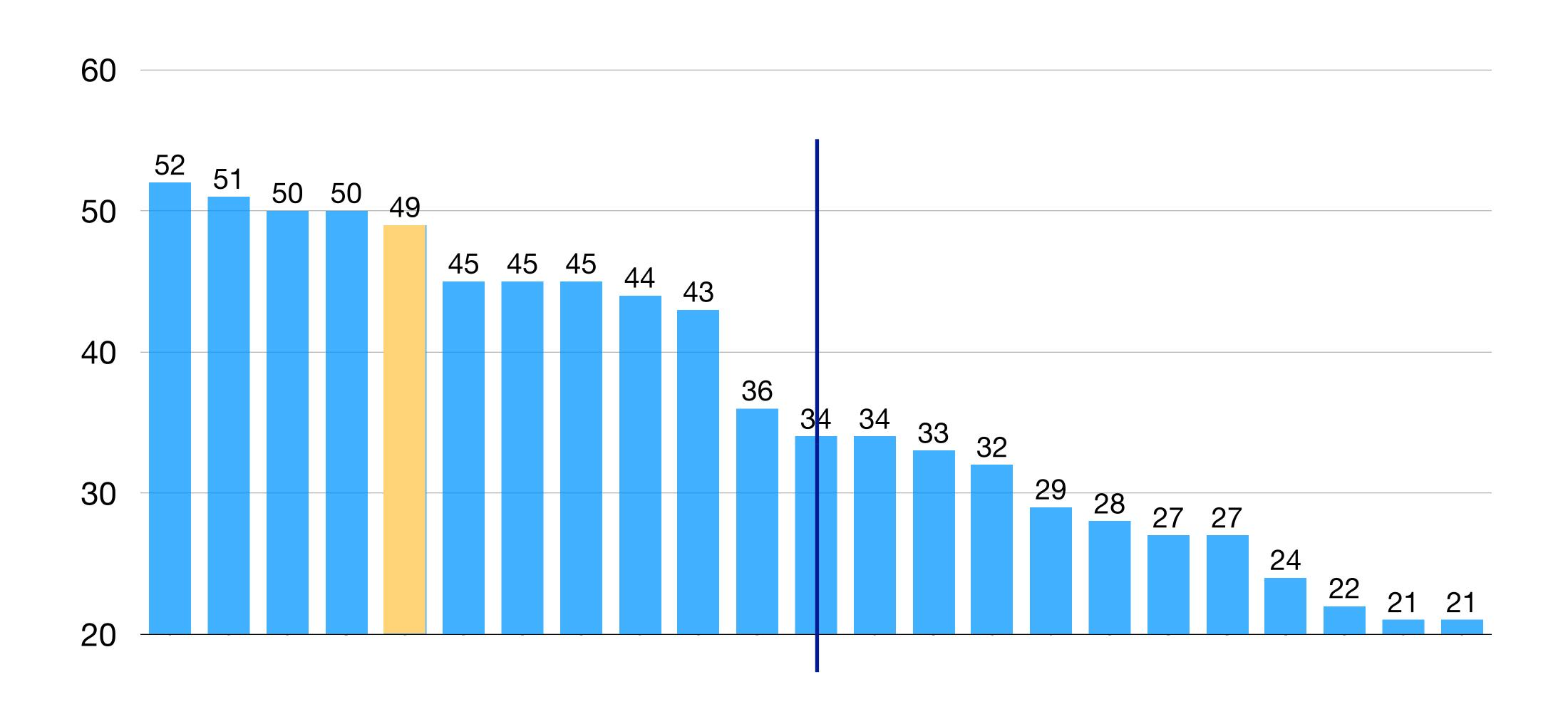




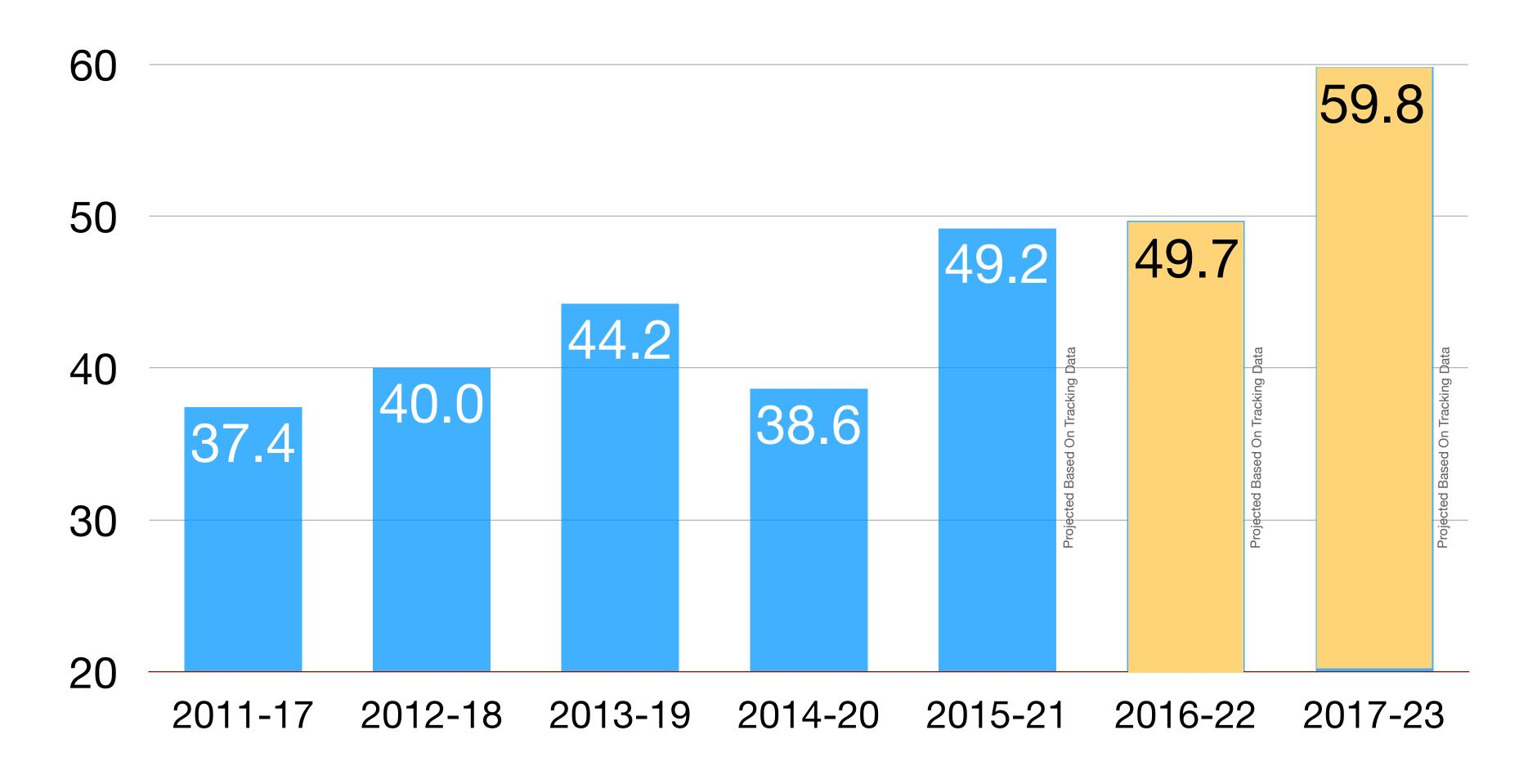
6-Year Completion Rate for Bachelor's Degrees



2013-2019 Bachelor's Degree Completion Rate All Regional Universities in the 8 Intermountain West States



Projected 6-Year Completion Rate for Bachelor's Degrees









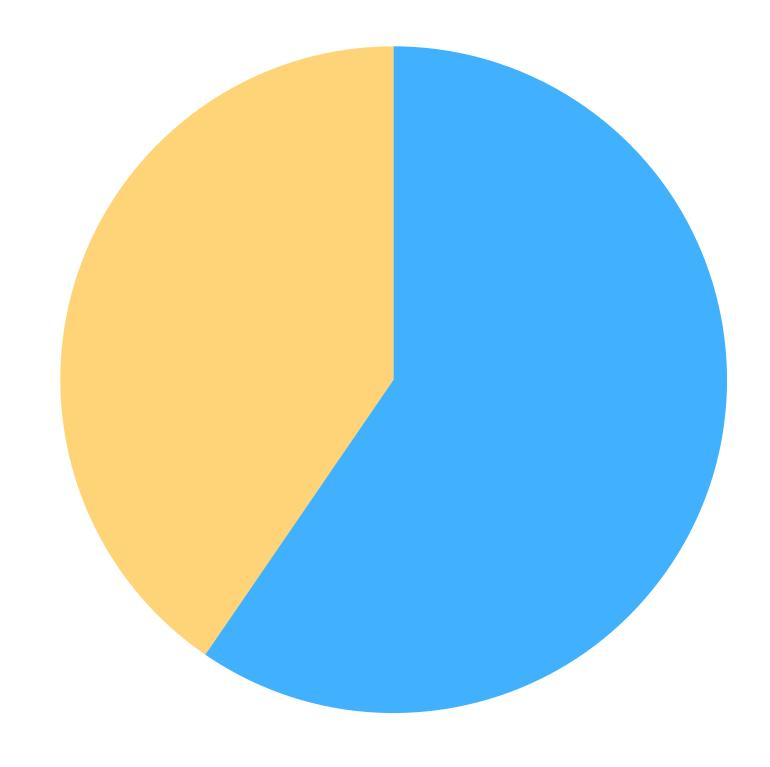
77.53% Bachelor's and Master's Degrees 4 and 5 Star Job Majors



ENROLLMENT BY GENDER

Fall 2020 End of Term

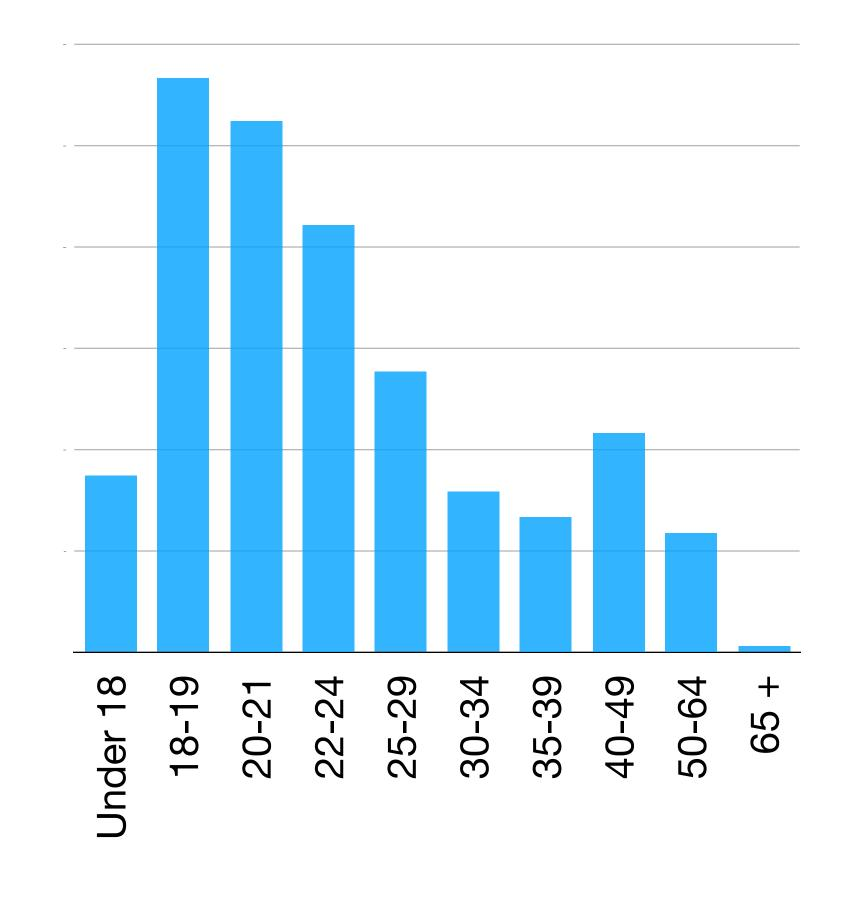
	Matriculated	Non- Matriculated	Total	Percent
Female	5351	2390	7741	59.6
Male	4337	920	5257	40.4
TOTAL	9688	3310	12998	



ENROLLMENT BY AGE

Fall 2020 End of Term Enrollments

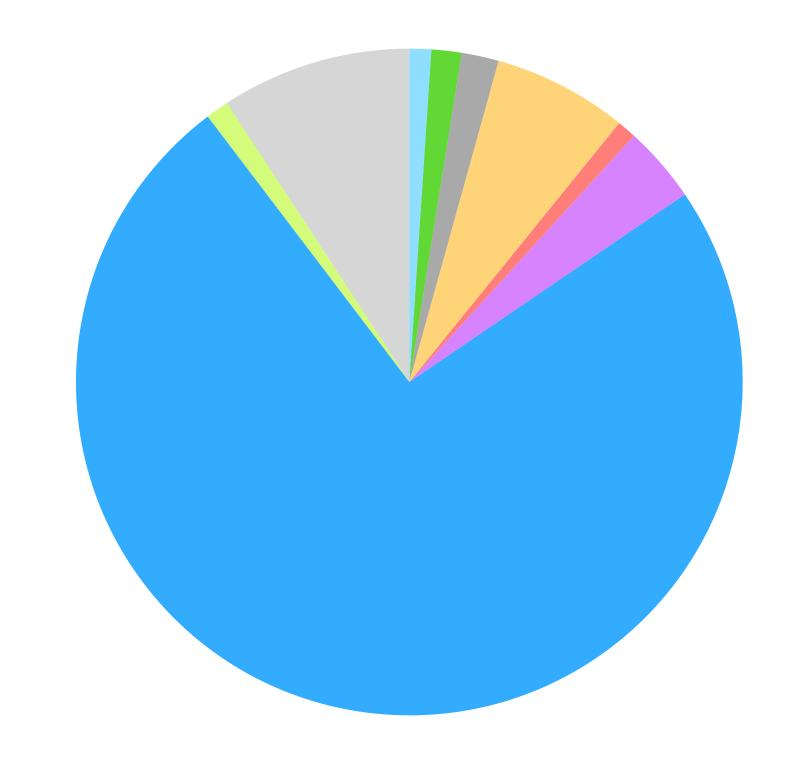
	Matriculated	Non-	Total
Under 18	14	858	872
18-19	2536	299	2835
20-21	2559	65	2624
22-24	2031	78	2109
25-29	1108	281	1389
30-34	478	318	796
35-39	332	339	671
40-49	448	634	1082
50-64	178	412	590
65 and Over	4	26	30
TOTAL	9688	3310	12998



	Matriculated	Non- Matriculated	Total	%
American Indian/ Alaskan Native	108	29	137	1.05
Asian	143	47	190	1.46
Black/African American	189	45	234	1.80
Hispanic/Latino	719	129	848	6.52
Native Hawaiian/ Pacific Islander	102	19	121	0.93
Nonresident Alien	372	111	483	3.71
White	7237	2404	9641	74.17
Two or More Races	132	14	146	1.12
Unknown	686	512	1198	9.21
TOTAL	9688	3310	12998	

ENROLLMENT BY RACE/ETHNICITY

Fall 2020 End of Term Enrollments



RACE/ETHNICITY

Comparison of 3-County Region and SUU Student Populations

	Local Population	SUU Students
American Indian/Alaskan Native	2.41	1.05
Asian	0.98	1.46
Black/African American	0.65	1.80
Hispanic/Latino	9.06	6.52
Native Hawaiian/Pacific Islander	0.39	0.93
Nonresident Alien		3.71
White	85.85	74.17
Two or More Races	2.06	1.12
Unknown		9.21



FY-2021

Total Budget Impact for FY-2021

Total Budget Impact	\$5,308,900	
Legislative Budget Reduction	\$1,235.600	
Internal Reallocation	\$3,031,700	
Reserves	\$1,041,600	



FY-2021 Budget Challenges

Budget Adjustments

Discontinued 2 Athletic Sports

Discontinued Athletic Pep Band

Reduced University-wide Travel Costs

Reduced Operational Budgets

Eliminated 1 Academic College

Restructured Remaining Colleges

Reduced Release Time for Administrative Work

Suspended 4 Programs

Eliminated 17 Staff and Faculty Positions

Eliminated Advancement & Community Events

Instituted Soft Hiring and Purchasing Freezes

Helping Students

Refunded Housing Rents and Meal Plans

Reduced General Student Fees

Eliminated Online Course Fee

Opened Student Child Care Center

Waived Course Fees

Paid to Bring Students on Study Abroad Home

Refunded Study Abroad Deposits

Free Meals During Quarantine

Free Quarantine Housing

Hired New Faculty in High Demand Areas

Continued 3-Year Flat Tuition and Fees

