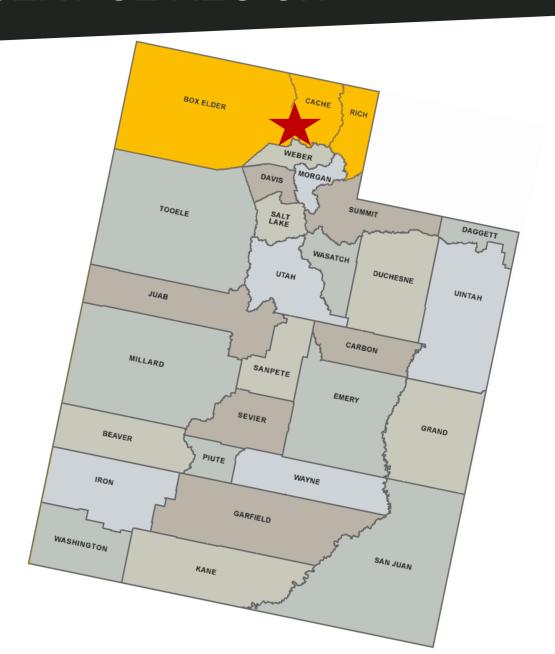


Utah State Legislature: Higher Education Appropriation Subcommittee

President K. Chad Campbell

## SERVICE REGION



- Box Elder, Cache, and Rich Counties
- Population 165,000-175,000
- Underrepresented 7%



## CELEBRATING 50 YEARS!








































## ADVANTAGES OF CHANGE

"A bend in the road is not the end of the road ... unless you fail to make the turn."

### **ESSENTIAL EDUCATION**



Change

Balance both Lives and Livelihoods

**Technical** Education is **ESSENTIAL** 

Hands-on Instruction Needs to be **HANDS-ON** 

following local health guidelines keeping us safely

**Meat Services** 

"I began before the COVID-19 outbreak. All through the pandemic Bridgerland enacted rules attending school." - Graduate

## **ESSENTIAL EDUCATION**



## BACK ON CAMPUS SINCE MAY 2020



**Building Technology** 



## SUCCESS DURING COVID

## ACCESS





#### We served...

#### HIGH SCHOOL STUDENTS

Head Count: 1,672

Membership Hours: 343,429

#### **ADULT STUDENTS**

Head Count: 3,426

Membership Hours: 792,742

#### FALL ENROLLMENT INCREASED

BTECH: 8.29% USHE: 2.24%

## ON CAMPUS!

## We're REACHING HIGHER

## ACCESS

We believe if you aim higher than you expect, you can reach higher than you've ever dreamed.

#### In addition to USHE support through:

- College Access Advisors
- Keys to Success



KEYS TO SUCCESS

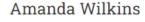
### We've reached higher through:

- BTECH Student Success Advisors
- HS Enrollment Changes
- Coordinated CTE Meetings

Bridgerland Technical College

#### Our Student Success Advisors





**Adult Students** 

Phone Number: 435-753-6780 Email: amanda.wilkins@btech.edu

Schedule Appointment



Leandra McFarlane

**Adult Students** 

Phone Number: 435-753-6780 Email: Imcfarlane@btech.edu

Schedule Appointment



Janet Rodas

**High School Students** 

Phone Number: 435-753-6780 Email: jrodas@btech.edu

Schedule Appointment



Charlie Stavely

High School Students

Phone Number: 435-753-6780 Email: cstavely@btech.edu

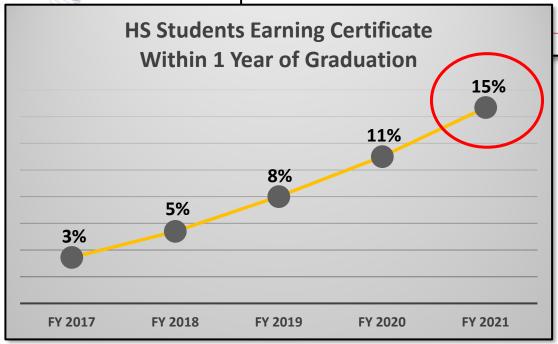
Schedule Appointment

## SECONDARY COMPLETION



Table 7: Enrollment at USHE Technical	l Colleges, FY 2020
---------------------------------------	---------------------

	Postsecondary Membership Hours	Distinct Postsecondary Headcount	Secondary Membership Hours	Distinct Secondary Headcount
Bridgerland	727,114	3,527	404,646	1,942
Davis	1,090,704	4,733	399,819	1,717
Dixie	305,617	1,998	46,898	169
Mountainland	770,123	3,684	489,675	1,479
Ogden-Weber	826,998	4,014	333,064	1,869
Southwest	185,725	1,214	82,237	890
Tooele	169,592	763	51,536	314
Uintah Basin	203,426	2,275	215,695	1,455
Total	4,279,299	22,208	2,023,570	9,835



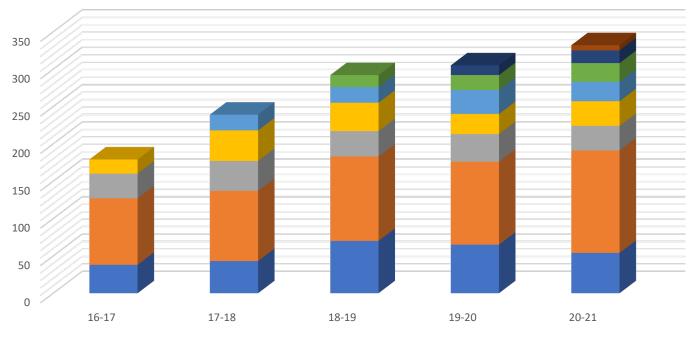
10	INFORMED DECISIONS™
10	INFORMED DECISIONS

	FY 2017	FY 2018	FY 2019	FY 2020	FY 2021
Secondary Completion					
Additional Points for Secondary Program Graduates (program lengths)					
≤ 599 Hours	4	45	79	81	87
600 - 899 Hours	-	-	1	-	1
≥ 900 Hours	4	9	18	20	18
% of Enrollees from Current Yr's HS Graduating Class Earning Cert. before HS Graduation†‡	1%	2%	5%	8%	8%
% of Enrollees from Prior Yr's HS Graduating Class Earning Cert. before/within 1 Yr. of HS Graduation†‡	3%	5%	8%	11%	15%

## COMPLETION



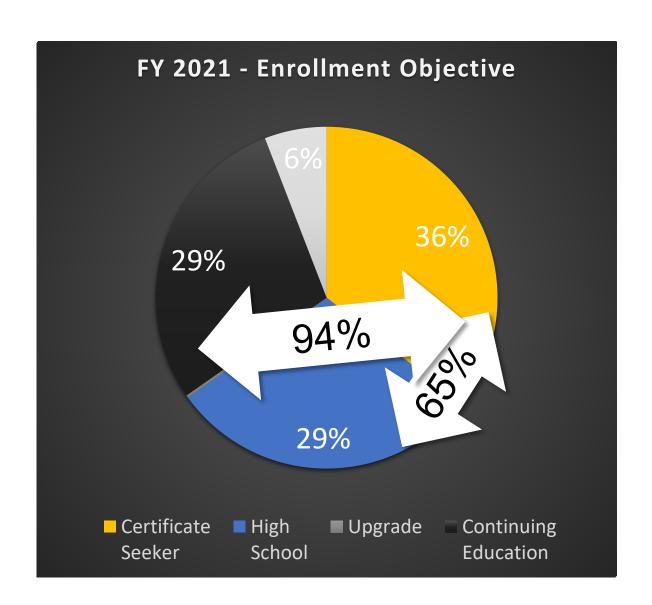
#### ACCESS - USHE Strategic Goal High School Return Rate

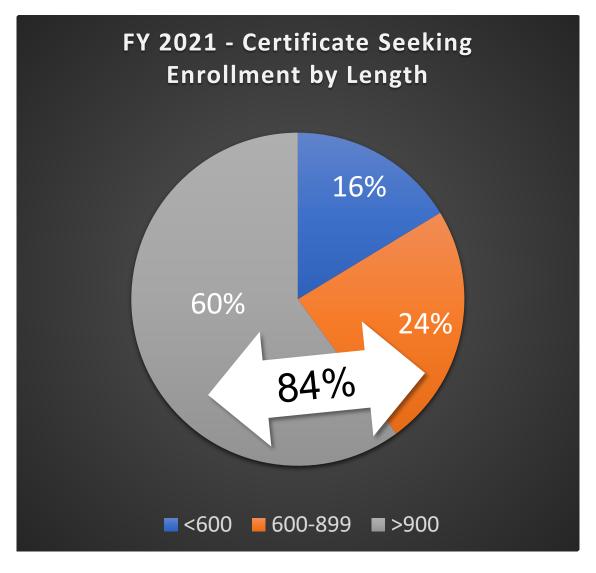


NUMBER OF YEARS POST HS GRADUATION BEFORE RETURNING

**■**0 **■**1 **■**2 **■**3 **■**4 **■**5 **■**6 **■**7

## STUDENT COMPOSITION

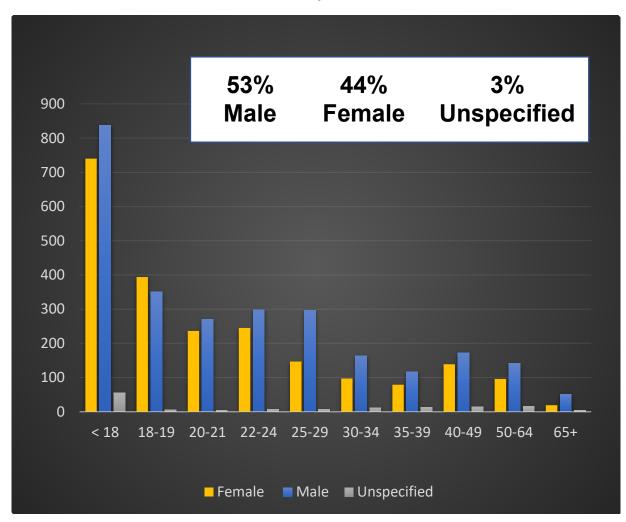




## STUDENT COMPOSITION

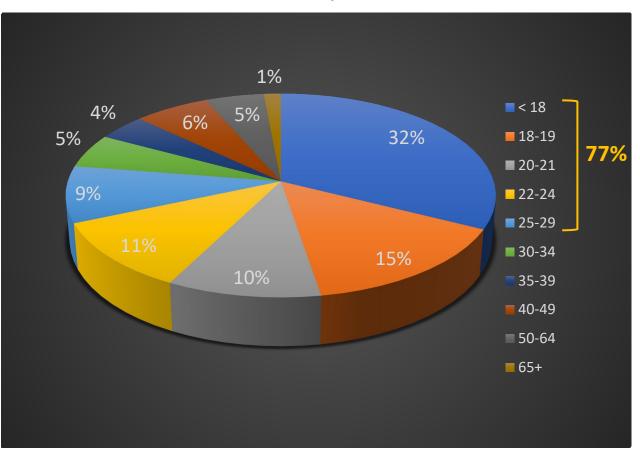
#### AGE/GENDER

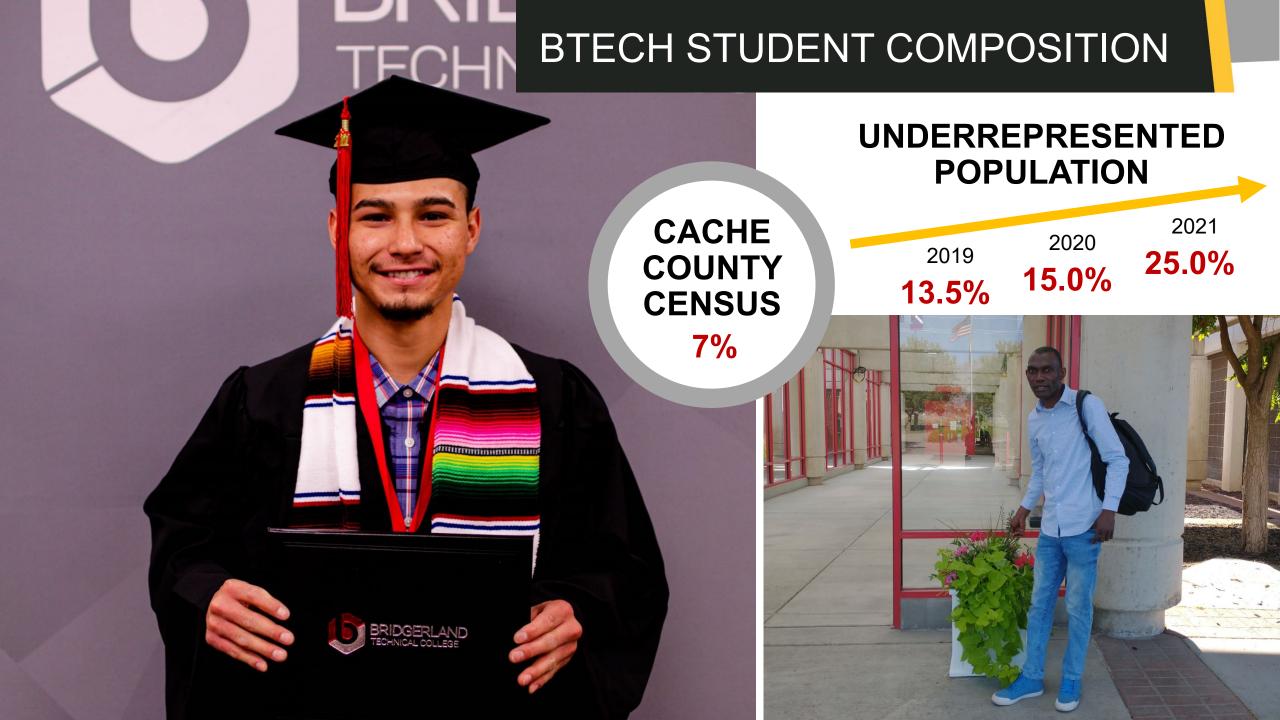
FY 2021



#### **AGE DISTRIBUTION**

FY 2021





## **EQUITY, DIVERSITY, INCLUSION**

## We're REACHING HIGHER



- Web Translator into 109 Languages
- Spanish Translation of Policies and Forms
- Better Futures with JBS Foods
- Targeted Scholarships \$425,000

### **JBS Better Futures**

An all new program to help qualifying team members and their dependents earn an associate degree or trade certificate for free!



Learn More >

## **EQUITY, DIVERSITY, INCLUSION**

## We're REACHING HIGHER

Bricia grew up in poverty in Mexico and at the tender age of 20 came to the US. It's been a long journey learning English, gaining a GED, and most recently graduating from the BTECH Culinary Arts program. Together she and her sister have started Market Los Primos and Estrada's in Logan. Bricia hopes to develop a program for feeding local residents in need because, "at one time I suffered because I had no money to eat."



## TIMELY COMPLETION

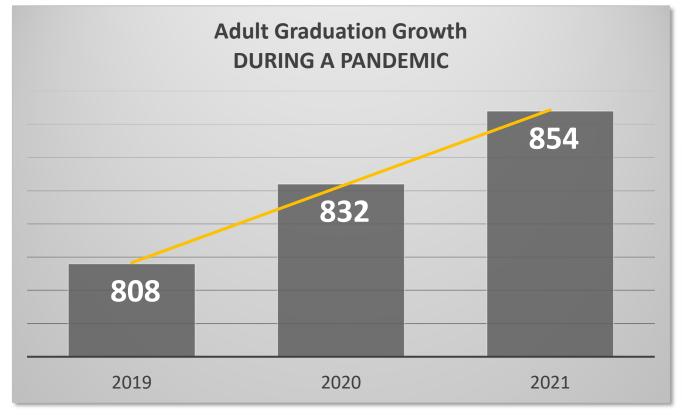


## We're REACHING HIGHER

Seasonally Adjusted Unemployment Rate
September 2021

Light WORKFORCE
Services ANALYSIS

1.5%
Cache County
State of Utah
United States



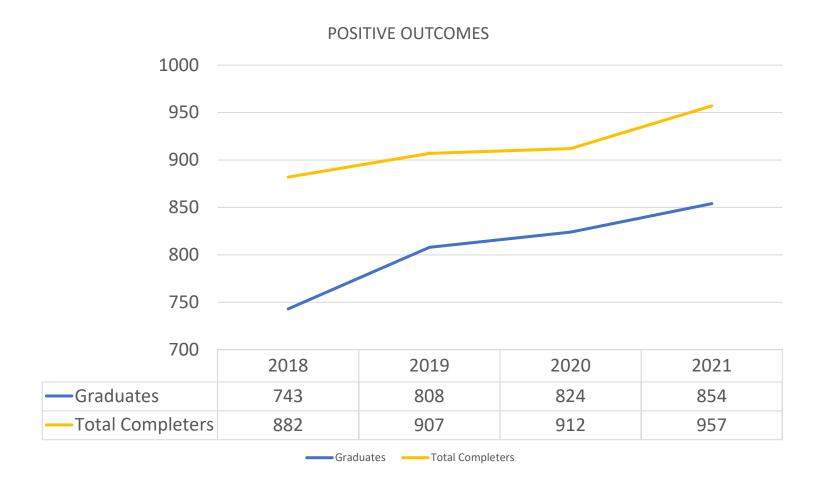
#### **Focusing on Learning Analytics**

- Program Dashboard
- Student Dashboard
- Activity Reports
- High School Grade Calculators
- Rubrics Tools



## SUCCESS DURING COVID

## COMPLETION



2020-2021

99% Licensure Rate

89%
Job
Placement

2019-2020

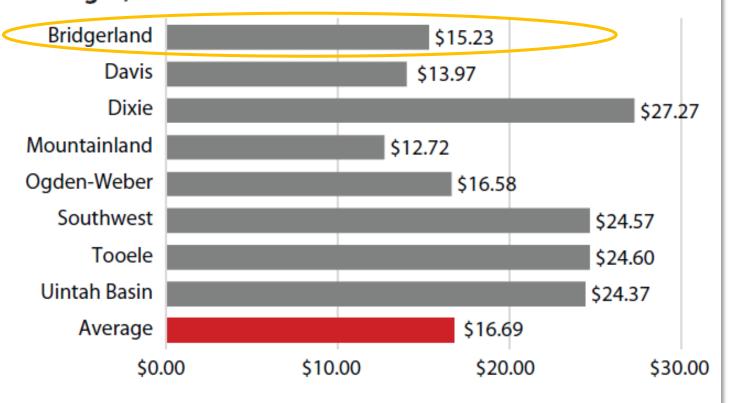
93% Licensure Rate 79%
Job
Placement

Employment
Through
Training

#### **AFFORDABILITY**

Source: Utah System of Higher Education

Figure 8: Expenditure per Membership Hour for Technical Colleges, FY 2020



Kem C. Gardner – The Costs and Benefits of Higher Education

"It remains clear that postsecondary education plays a major role in providing a skilled workforce for Utah's growing economy."


\$2,388
Average Program Cost Uncrease since 2019



### EFFICIENCIES & CHALLENGES



## SEAMLESS PATHWAYS & STACKABLE CREDENTIALS



#### **Award Credit**

- 1. "based on comparable or applicable coursework (course-by-course articulation)
- 2. toward an associate of applied science degree in general technology (up to 30 credit hours)
- 3. toward other USHE degrees (up to 30 credit hours)"



Utah Education Policy Center – University of Utah

"The ability to transfer credits plays an important role in degree completions rates among transfer students. Students who are able to **transfer most or all of their credits** are **2.5 times more likely** to complete a bachelor's degree."

## SEAMLESS PATHWAYS & STACKABLE CREDENTIALS

Figure 8. Proportion of UTech Students Who Transferred to USHE, 2011-2019

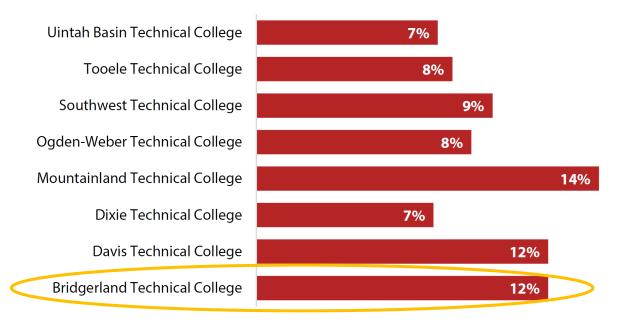


Table 8. CIP Family Match Rates by UTech Institution

<b>UTech Institution Name</b>	CIP Family Match Rate Percentage (N)		
Bridgerland Technical College	35.5% (607)		
Davis Technical College	28.1% (798)		
Dixie Technical College	24.2% (68)		
Mountainland Technical College	23.5% (569)		
Ogden-Weber Technical College	27.9% (438)		
Southwest Technical College	31.2% (114)		
Tooele Technical College	33.0% (65)		
Uintah Basin Technical College	14.6% (53)		
Total	27.8% (2712)		



Utah Education Policy Center – University of Utah

"The ability to transfer credits plays an important role in degree completions rates among transfer students. Students who are able to transfer most or all of their credits are 2.5 times more likely to complete a bachelor's degree."





#### BTECH BUDGET REQUEST





# FY 2022-2023 BRIDGERLAND TECHNICAL COLLEGE



**STRENGTH DOESN'T COME FROM WHAT** YOU CAN DO. IT **COMES FROM OVERCOMING THE** THINGS YOU ONCE THOUGHT YOU COULDN'T.