

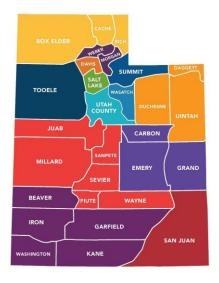
## Local Health Department Funding

Jordan Mathis, Health Officer, Bear River Health Department

Jill Parker, Executive Director, Utah Association of local Health Departments

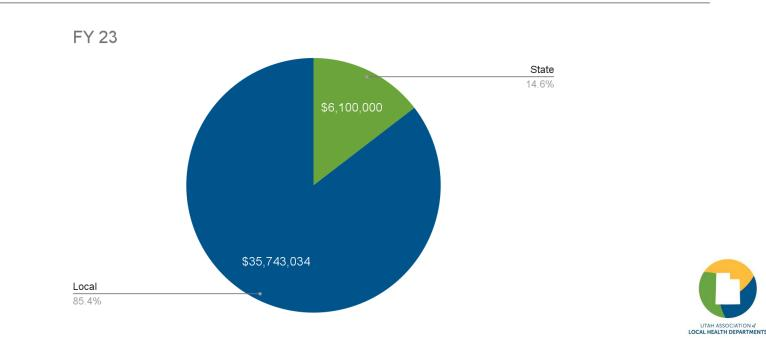
#### Cost to Implement State Standards

- Local Assessment
  - Wide variation in the estimated cost per capita
  - To cover minimum performance standards in rural areas, the per capita rate is higher due to the lower population density





# How much does Utah pay for Minimum Performance Standards?



### FY 22 Local Contributions

- Range: \$3.95 \$43.13 per capita
  - \$35,743,034 County Contribution / 3,334,975 Utah
    Population = Statewide per capita in Utah \$10.72



## **Review of National Benchmark Profile**

National Association of City and County Health Officials (NACCHO) 2019 profile study indicated that median funding for local health departments is \$17:

> LOCAL ≈ \$11 per capita STATE ≈ \$6 per capita

10 of the 29 counties are currently contributing \$11 or more



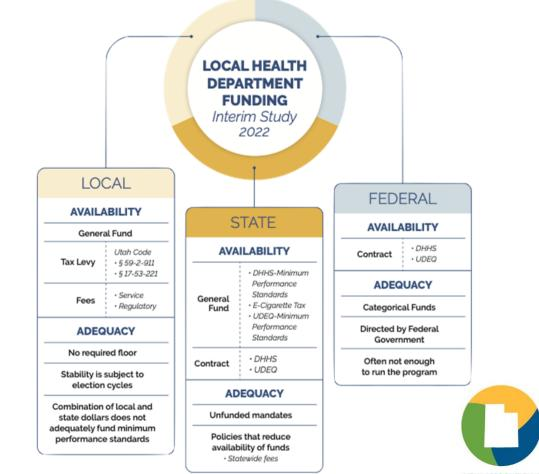
#### FY 23 State Contribution

#### FY 2023 State Contribution

\$1.84 per capita



#### What additional dollars pay for MPS?



UTAH ASSOCIATION # LOCAL HEALTH DEPARTMENTS