

a program of Success in Education

Impact Review 2022-2023 School Year



Increased Engagement & Impact

DOWNLOADS



Student Downloads

- 122,500 total student accounts created
- 21,000+ accounts created this school year
 - 14,500+ High School Students
 - 6,000+ Junior High Students

In-App Engagement

- **103% increase** in YTD recurring user login
- 150% increase in YTD resource uploads by higher education institutions & community organizations
 - Scholarships
 - Internships
 - Other Opportunities

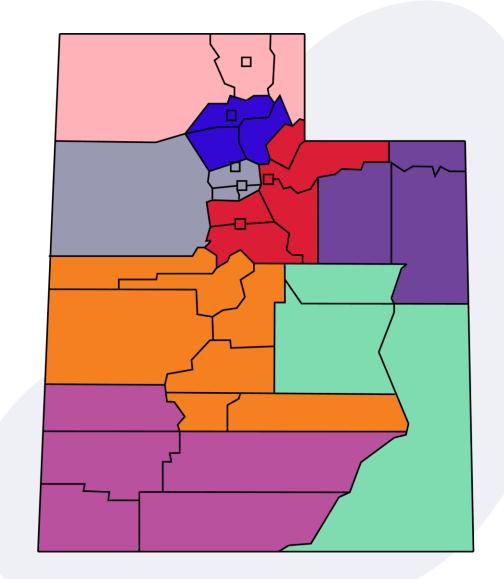




A Statewide Approach

Keys to Success is now statewide, available in <u>all</u> 41 school districts

- KTS Regional Managers
 - Divided according to Utah State Board of Education CTE regions
- Partner with the Utah College Advising Corps (UCAC Advisors)
- Student Ambassadors
- Scholarships, Internships, and Opportunities
- Prizes and incentives for rural communities

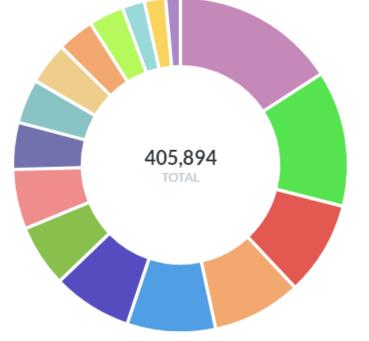




The Incoming Workforce

Top 5 Careers - 2023 Seniors :

- 1. Graphic Design
- 2. Computer Programming
- 3. Writing
- 4. Acting
- 5. Interior Design

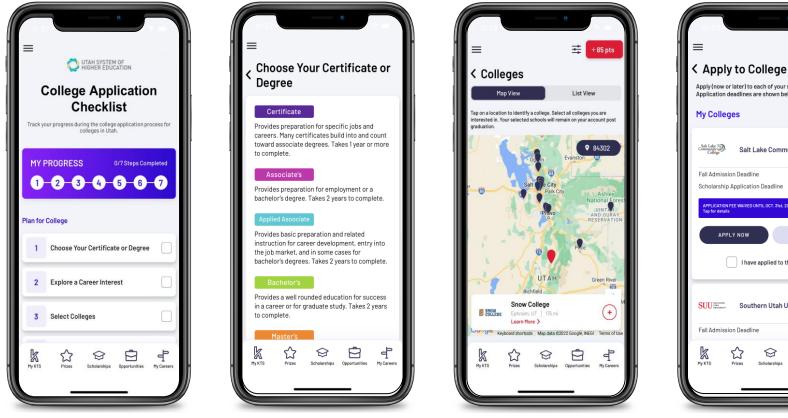


16.30%
13.44%
9.20%
8.70%
8.64%
7.72%
5.99%
5.73%
4.44%
4.18%
3.98%
3.43%
3.24%
1.97%
1.85%
1.20%

39% YTD increase of students' selection of CTE Pathways



College Application Checklist: Live October 2022





FAFSA & **SCHOLARSHIPS**



CERTIFICATES AND DEGREES

EXPLORE **COLLEGES**

APPLY TO COLLEGES

Apply (now or later) to each of your selected colleges. Application deadlines are shown below.

Salt Lake Community College 08/20/2022 Scholarship Application Deadline 02/01/2022 ION FEE WAIVED UNTIL OCT. 31st, 2022 APPLY LATER I have applied to this college SUU Southern Utah University 05/01/2022 ð Θ đ Opportunities My Career

Utah College Application Week: Using the Checklist

- Statewide trainings & student UCAW events
- 9,000+ applications (300% increase)
 - 79% four-year college
 - 15% two-year college
 - 6% technical college
- Institutions "favorited" 32,000+ times
- High school seniors participated across 183 high schools
 - 35% first generation students
 - 59% female / 36% male
 - 30.9% students of color



BRIDGERLAND TECHNICAL COLLEGE

