Education Appropriations Committee February 3, 2023



2020: 19% STUDENTS CHRONICALLY ABSENT


2021: 27% STUDENTS CHRONICALLY ABSENT

DATA INDICATES THAT 27.2% OF STUDENTS WERE CHRONICALLY ABSENT IN THE 21-22 SCHOOL YEAR AS COMPARED TO 19.0% IN THE 20-21 SCHOOL YEAR AND 12.9% IN THE 2017-2018 SCHOOL YEAR.

Data By Grade Level: (Numbers represent % of students)			
Grade	2017-2018	2020-2021	2021-2022
Kindergarten	18.3	21.6	36.7
1st	14.9	20.7	34.4
2nd	13.6	19.8	32.5
3rd	13.1	20	29.7
4th	13.1	20.6	29.7
5th	13.6	21.2	29.6
6th	12.2	19.9	26
7th	8.8	15.5	21.5
8th	10.2	16.6	22.9
9th	11.4	16.5	22.5
10th	11.5	17.3	21.4
11th	13.1	18.4	23.4
12th	14.8	20.5	25.8

LESSONS WILL BE LEARNED

Transforming safeguarding in education



LESSONS LEARNED: EARLY PREVENTION CASE MANAGEMENT

SAFEGUARDING:

6,500 SCHOOLS 57 COUNTRIES



2021: 27% STUDENTS CHRONICALLY ABSENT

WITHOUT THE DATA --DO WE KNOW WHY?

RESPONDING TO A STUDENT IN CRISIS IS:



The most costly student support



The most timeconsuming support



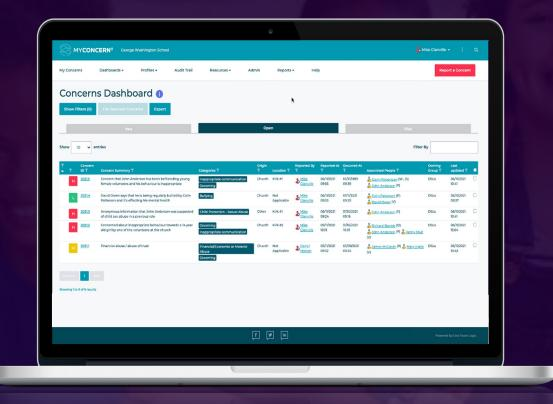
The least impactful support

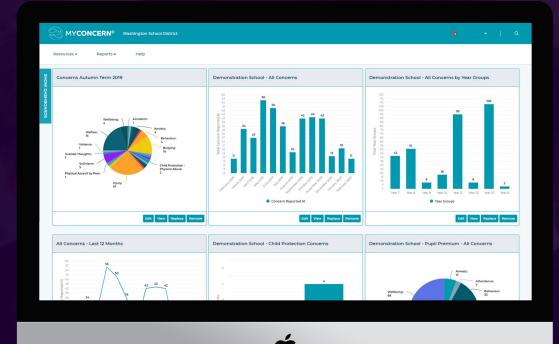
EARLY VS LATE INTERVENTION



IMPACT TIME OF INTERVENTION COST

Gets ahead of the problem: **Mitigates risk Reduces harm Increases efficiency** Helps educators & students





It's the data that tells us WHY at the class, school, district & state level





Our students' needs are significant. This is what we need so that we don't lose track of another student. **Claustina Reynolds** Principal **Hillcrest Junior High** Murray, Utah

There comes a point where we need to stop just pulling people out of the river. We need to go upstream and understand why they are falling in.

Desmond Tutu





Please Support

Early Prevention System for Educators