


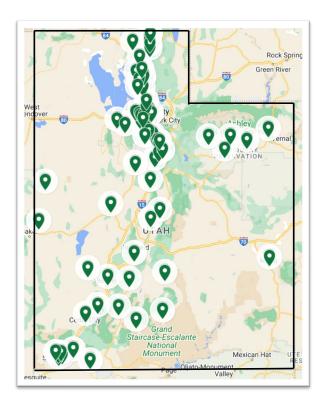
UCAC Basics

- Nationwide movement to expand college access
- Provides personal guidance to high schools through near-peer model
- Offers support specific to:
 - College Exploration
 - Application Completion
 - Financial Aid
 - Family Engagement
- Pilot partnership with U of U and USHE
- Costs \$3.7M annually and funded until June 2025



Utah's Approach

A pilot initiative



Starting Info 2020-21 1 regional coordinator13 advisers serving13 high schools5 districts

Phase I 2021-21 completed 6 regional coordinators

48 advisers

51 high schools

21 districts

Phase 2 2022-23 completed 5 regional coordinators

52 advisers

67 high schools

27 districts

5-6 regional coordinators

Phase 3 2023-25

in-progress

60 advisers

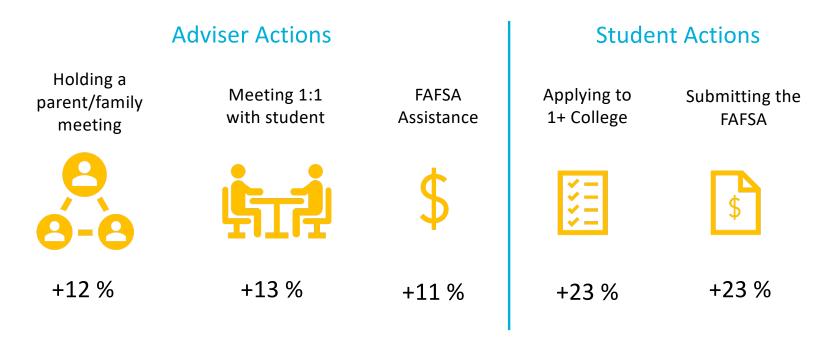
74 high schools (251 current public high schools with 12th grade)

29 districts (42 listed school districts)

23,580 seniors (51,500 seniors statewide in 2022)

Efficacy on College Attendance

Increasing probability of students attending college



 $\label{lem:college} \textbf{College Advising Corps. Predictive Validity of CAC's KPIs. In the author's possession, 2019.}$

Success in Utah

Key Performance Indicators	Phase I (2021-22) UCAC school seniors: ~20,505		Phase II (2022-23) UCAC school seniors: ~23,580	
1:1 Meetings with HS Seniors:	73%	14,969	81%	19,100
Seniors that filed at least one college application with support from an adviser:	70%	14,353	75%	17,685
Senior that filed three or more college applications with support from an adviser:	22%	4,511	29%	6,838
Meaningful engagement with family of students:	25%	5,127	29%	6,838
Assistance in filling out financial aid (Scholarships and FAFSA):	22%*	4,511*	32%	7,546
UCAC Schools FAFSA completion average:	39%		41%	

^{*}Data collection was inconsistent for the FAFSA assistance KPI, resulting in an inaccurate count. This has been addressed for the 2022-23 school year.



